

DEVELOPING WORLD CLASS PRECIOUS & BASE METAL MINING PROJECTS IN THE BALKANS

Investor Presentation May 2021

> ASX: ADT LSE: ADT1

IMPORTANT NOTICE & DISCLAIMER



The information contained in this presentation is in summary form and does not necessarily contain all information which may be material to the making of a decision in relation to Adriatic Metals Plc ("Adriatic" or the "Company"). This presentation should not form the basis of, or be relied on in connection with, any contract or investment decision in relation to any securities.

The information in this presentation is being furnished to you solely for your information and the contents of this presentation shall not be taken as any form of commitment on the part of any person to proceed with any transaction and will not form the basis of any contract.

This presentation does not involve or imply a recommendation or a statement of opinion in respect of whether to buy, sell or hold securities in the Company. The securities issued by the Company are considered speculative and there is no guarantee that they will make a return on the capital invested, that dividends will be paid on the shares or that there will be an increase in the value of the shares in the future.

The information contained in this presentation has not been independently verified. The Company does not make any representation or warranty, express or implied, as to the fairness, accuracy, correctness or completeness of the information, opinions and conclusions contained in this presentation.

Recipients of this presentation must make their own investigations and inquiries regarding all assumptions, risks, uncertainties and contingencies which may affect the future operations of the Company or the Company's securities. The Company does not purport to give financial or investment advice. No account has been taken of the objectives, financial situation or needs of any recipient of this document.

This presentation is not intended to be, and is not, a prospectus, product disclosure statement, offering memorandum or private placement memorandum for the purpose of Chapter 6D of the Corporations Act 2001. To the maximum extent permitted by law, the Company, its officers, employees and advisers expressly disclaim any responsibility for and make no warranties or representations as to the accuracy or completeness of the material contained in this presentation and exclude all liability whatsoever (including in negligence) for any loss or damage which may be suffered by any person as a consequence of any information in this presentation or any error or omission there from. The Company accepts no responsibility to update any person regarding any inaccuracy, omission or change in information in this presentation or any other information made available to a person nor any obligation to furnish the person with any further information. The presentation has not been approved in the United Kingdom by the Financial Conduct Authority (the "FCA") and does not constitute, or form part of, an admission document, listing particulars, a prospectus or a circular relating to the Company.

The content of information contained in the presentation has not been approved by an authorised person within the meaning of the Financial Services and Markets Act 2000 (***FSMA***). Reliance upon this presentation for the purpose of engaging in any investment activity may expose person relying on it individual to a significant risk of losing all of the property or other assets invested. If any person is in any doubt as to the contents of this presentation, they should seek independent advice.

The presentation is not a prospectus and should not be considered as an offer or invitation to acquire shares in Adriatic or any other financial product in any jurisdiction and neither this presentation nor anything in it shall form any part of any contract for the acquisition of Adriatic shares. The distribution of this presentation in jurisdictions outside the United Kingdom, Australia and New Zealand may be restricted by law and you should observe any such restrictions. In particular, this presentation is not an offer to sell, or a solicitation of an offer to buy, securities in the United States. Any shares described in this presentation have not been, and will not be, registered under the US Securities Act of 1933 and may not be offered or sold in the United States except in transactions exempt from, or not subject to, the registration of the US Securities Act and applicable US state securities law.

This presentation does not constitute an advertisement or a public offer of securities in any jurisdiction. Note, all figures are expressed in Australian dollars unless otherwise stated. You should be aware that the Company has its securities listed on the ASX and are also admitted to the Standard Segment of the Official List of the Financial Conduct Authority and to trading on the Main Market of the London Stock Exchange (*LSE*). The information in this presentation is subject to change without notice. Subject to any obligations under applicable law, the Company does not undertake any obligation to update any information in this presentation.

In accordance with ASX Listing Rule 5.23, the Company confirms that the Exploration Results disclosed in this presentation were first disclosed in accordance with ASX Listing Rule 5.7 in the Company's announcements dated 11 May 2020, 2 Sept 2020, 3 Dec 2020 & 27 Jan 2021. The Company confirms that it is not aware of any new information or data that materially affects the information included in the previous announcements.

In accordance with ASX Listing Rule 5.23, the Company confirms that the Mineral Resource estimate for Rupice and Veovaca and the Ore Reserve estimate for Vares were first disclosed in accordance with ASX Listing Rules 5.8 and 5.9 in the Company's announcement dated 15 October 2020. The Company confirms that it is not aware of any new information or data that materially affects the information included in the previous announcement and that all material assumptions and technical parameters underpinning the estimates in the previous announcement continue to apply and have not materially changed.

In accordance with ASX Listing Rule 5.19, the Company confirms that the production targets and forecast financial information for the Vares Project disclosed in this presentation were first disclosed in accordance with ASX Listing Rules 5.16 and 5.17 in the Company's announcement dated 15 October 2020. The Company confirms that all the material assumptions underpinning the production target and the forecast financial information in the previous announcement continue to apply and have not materially changed.

The Company is required to report reserves and resources in accordance with JORC 2012. You should note that while the Company's reserve and resource estimates comply with the JORC 2012, they may not comply with the relevant guidelines in other countries and, in particular, do not comply with (i) National Instrument 43-101 (Standards of Disclosure for Mineral Projects) of the Canadian Securities Administrators and (ii) Industry Guide 7, which governs disclosures of mineral reserves in registration statements filed with the US Securities and Exchange Commission. Information contained in this presentation describing the Company's mineral deposits may not be comparable to similar information made public by companies subject to the reporting and disclosure requirements of Canadian or US securities laws. In particular, Industry Guide 7 does not recognise classifications other than proven and probable reserves and, as a result, the SEC generally does not permit mining companies to disclose their mineral resources in SEC filings. You should not assume that quantities reported as "resources" will be converted to reserves under the JORC Code or any other reporting regime or that the Company will be able to legally and economically extract them.

This presentation contains certain statements which may constitute "forward looking statements". The forward looking statements in this presentation apply only as at the date of this presentation. Any forward looking statements in this presentation involve subjective judgment and analysis and are subject to significant uncertainties, risks and contingencies and other factors. Such risks may be outside the control of, and are unknown to the Company and its officers, employees, agents or associates. Forward-looking statements forward-looking statements or achievements of Adriatic and/or its subsidiaries to be materially different from any future results, performance or achievements or achievements of Adriatic and/or its subsidiaries to be materially different from any future results, performance or achievements or conclusions of economic or achievements or conclusions of economic or endured results of current exploration activities; conclusions of economic or evaluations; changes in project parameters as plans continue to be refined; possible variations of ore grade or recovery rates; failure of plant, equipment or processes to operate as anticipated; accident, labour disputes and other risks of the mining industry; and delays in obtaining governmental approvals or financing or in the completion of development or construction activities. Although Adriatic has attempted to identify important factors that could cause actual actions, events or results to differ materially from those described in forward-looking statements, there may be other factors that could cause actions, events or results to differ materially from those anticipated in such statements or otherwise. There can be no assurance that forward-looking statements will prove to be accurate, as actual results and future events could differ materially from those anticipated in such statements. Adriatic undertakes no obligation to update forward-looking statements or of policy of the polic

News releases, presentations and public commentary made by Adriatic and its officers may contain certain statements and expressions of belief, expectation or opinion which are forward looking statements, and which relate, inter alia, to interpretations of exploration results to date and the Company's proposed strategy, plans and objectives or to the expectations or intentions of the Company's directors. Such forward-looking and interpretative statements involve known and unknown risks, uncertainties and other important factors beyond the control of the Company that could cause the actual performance or achievements of the Company to be materially different from such interpretations and forward-looking statements. Accordingly, the reader should not rely on any interpretations or forward-looking statements, and save as required by the exchange rules of the ASX and LSE or by applicable laws, the Company does not accept any obligation to disseminate any updates or revisions to such interpretations or forward-looking statements. The Company may reinterpret results to date as the status of its assets and projects changes with time expenditure, metals prices and other affecting circumstances.

There have been no material changes to the assumptions underpinning the pre-feasibility study forecast financial information derived from the production target in the 15 October 2020 announcement and these assumptions continue to apply. There have been no material changes to the assumptions and technical parameters on the updated Mineral Resource Estimate announced on 1 September 2020 and these assumptions continue to apply.

INVESTMENT HIGHLIGHTS

CREATING A BALKAN REGION LEADER

Robust project economics¹ US\$1.0bn NPV⁸ & 113% IRR

Precious and base metal exposure

Strong cash position of **US\$33M²**

Significant exploration upside potential for mine life extension

Highest standards of compliance to ESG

Supportive mining jurisdictions with low tax & royalty rate

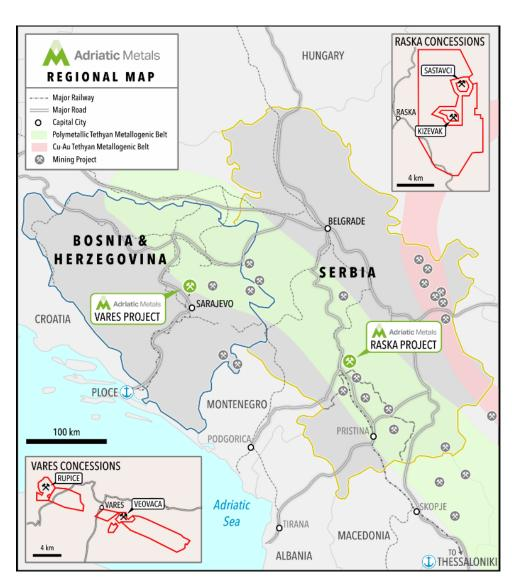


^{1.} Vares Silver Project PFS October 2020. Post tax NPV at 8% and IRR

A WORLD CLASS ADDRESS

A

BOSNIA AND SERBIA ARE BOTH ATTRACTIVE DEVELOPMENT JURISDICTIONS



DIVERSIFICATION ACROSS ATTRACTIVE MINING JURISDICTIONS

- The Tethyan Belt hosts a number of Tier-1 deposits, attracting significant investment from the majors
 - Rio Tinto, Dundee Precious Metals, Zijin Mining
- Strong mining history and highly skilled workforce in mining
- The Balkan region has strong infrastructure with rail networks connecting to European smelters and the Adriatic ports

BOSNIA & HERZEGOVINA

- Clear and concise mining code in a stable democracy
- Business friendly environment: 10% corporate tax and favourable royalty regime; publicly supportive local government; low royalty of US\$2.23/t ROM (equivalent to 1% for Vares)

SERBIA

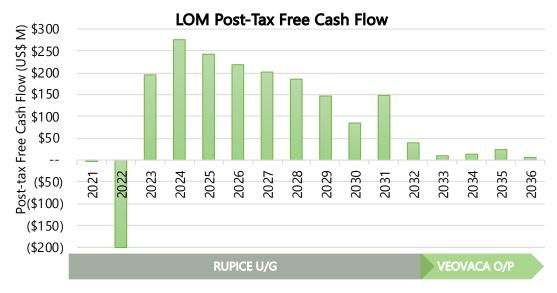
- Business friendly environment: 15% corporate tax; 5% NSR; 100% foreign ownership; repatriation of profits
- Stable democracy and accession to the European Union

VARES SILVER PROJECT, BOSNIA

WORLD CLASS ECONOMICS



Processing plant design capacity	800	kt/year
Life of mine	14	years
Average annual AqEq production ¹	15,302	koz/year
LOM Cash Cost	117.1	\$USD/t milled
LOM All-in Sustaining Cost (AISC)	120.0	\$USD/t milled
LOM Cash Cost (AgEq) ¹	9.7	\$US/AgEq oz
LOM Cash Cost (ZnEq) ¹	1,014	US\$/ZnEq t
Payback period (from first production)	1.2	years





Team photo at future site of the Vares Processing Plant – April 2021

VARES PROJECT REGIONAL GROWTH

M

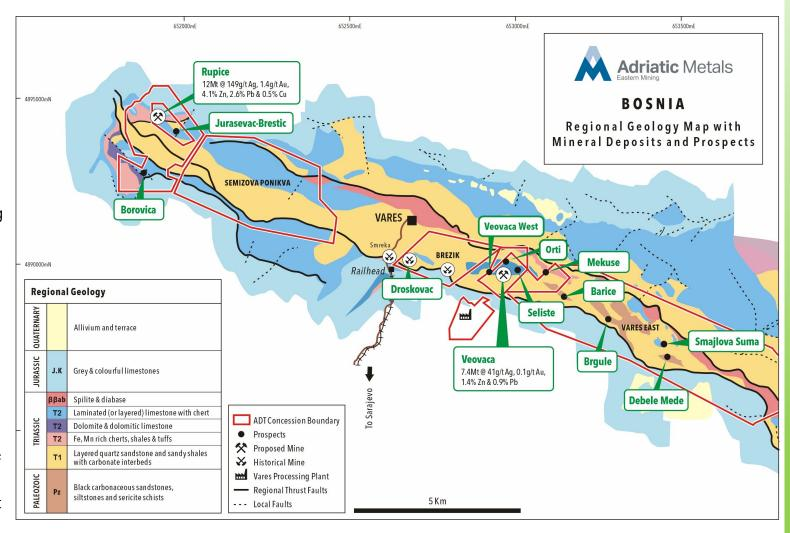
EXPLORATION PROGRAMMES PLANNED FOR NEW CONCESSION AREAS

LARGE CONCESSION AREA

- Largest ever mineral concession awarded in Bosnia at 41km² – recently expanded by 32km²
- Concessions cover the highly prospective Jurassic and Triassic sedimentary package
- New concessions granted, awaiting exploration license
- Total exploration budget for Vares project of £6.3M (~US\$9M) during 2021, including
 - Airborne geophysics over entire license
 - 15,000m diamond core drilling campaign

HIGHLY PROSPECTIVE

- Proximal to numerous historic mining operations
- In the same lithological and structural setting as Adriatic's Rupice and Veovaca deposits
- Includes the historical Droskovac mine, which contains A+C1 historical resource of 0.9Mt @ 1.0% Zinc & 2.9% Lead
- Preliminary field mapping and sampling at Vares East Concession yielded sample results of as 23% copper & 54g/t silver



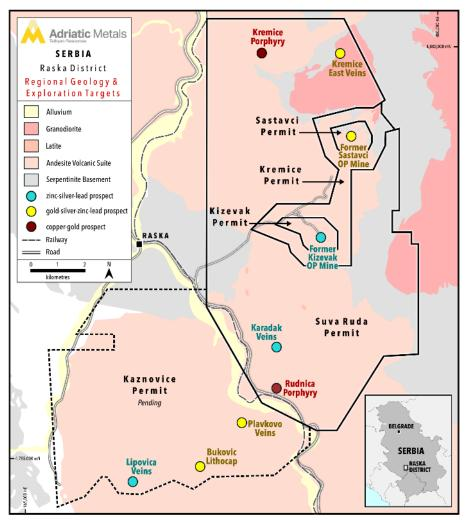
RASKA ZINC-SILVER EXPLORATION PROJECT, SERBIA

UNDEREXPLORED REGION IN A JURISDICTION RICH WITH WORLD CLASS DEPOSITS

- Prospective 93km² land package around two historic zinc-silver mines
- £8.9M (~US\$12.5M) exploration budget for 2021 to verify and step out from historic resources
- Three diamond core drill rigs in operation each targeting the Kizevak, Sastavci & Karadak Prospects
- Mineralisation close to surface leading to low-strip ratio, open-pit potential
- Targeting maiden JORC Mineral Resource Estimate and Scoping Study this year







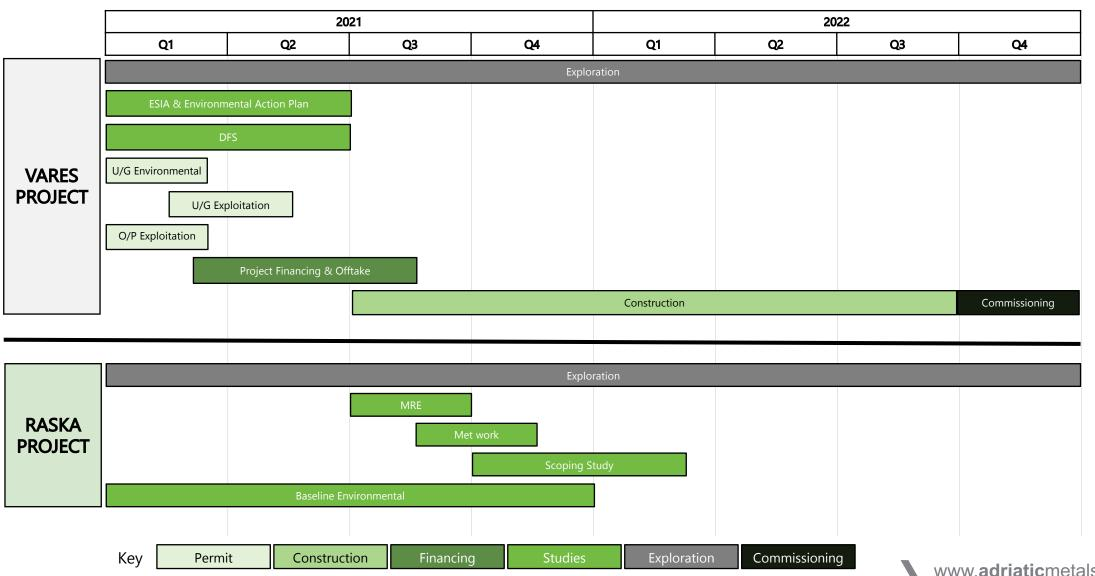
Sastavci O/P mine operated until late 1990s

Drilling at the Kizevak Prospect

ROADMAP TO COMMISSIONING



CONTINUING TO DELIVER ON MILESTONES TO MAXIMISE SHAREHOLDER RETURNS



POSTIVE IMPACT

THE VARES PROJECT'S IMPACT IN BOSNIA



€167M

Corporate & Income Tax Payments over Mine Life

€1.2M

Total Direct
Payments
made to
Government

78
Employees growing to 350
in 2 years

Bosnia's
Largest
Exporter
€1.8B
in first 5
years

1.5%
Contribution to
GDP During
Operations

17%

Of Foreign Direct Investment in 2021¹ 30%

Female
Workforce &
Committed to
Workplace
Diversity

Strong

Local
Government
and
Community
Support

MINING RESPONSIBLY

FOCUSSED ON CREATING A SUSTAINABLE LOCAL COMMUNITY

ENVIRONMENT



- Vares & Raska are brownfield sites
- Plan to place new Vares processing plant on historical processing site
- Majority of Vares tailings returned to underground mine and used as backfill
- ESIA structured in accordance with the Global standards set by EBRD

SOCIAL



- Vares was a booming mining town from 1890s to the 1980s
- 97% employees are Serbian / Bosnian¹
- 28% Company employees are women
- Company-funded Foundation set up to co-invest in local initiatives to improve education, health and the environment for the Vares community

GOVERNANCE



- Commitment to EBRD performance requirements
- Full commitment from the Board with an ESG Committee² set up that publicly reports quarterly
- Independent advisory from Critical Resource to ensure Adriatic implements global best-practices

For more information see the Board Slide.

Eastern Mining, a wholly owned subsidiary of Adriatic Metals

WORLD CLASS BOARD

M

SUCCESSFUL TRACK RECORD & STRONG SHAREHOLDER ALIGNMENT



PAUL CRONIN
CEO and Managing Director

A financier with over 20 years of experience in corporate finance, investment banking, funds management, and commodity trading, with a strong European mining focus.

Founder of the company and major shareholder.



MICHAEL RAWLINSON
Non-Executive Chairman

A financier with previous experience as the Global Co-Head of Mining and Metals at Barclays investment bank and helped found the boutique

Audit & Risk Committee and Environmental, Social & Governance Committee.

investment bank, Liberum Capital in 2007.

Capital
Markets &
Corporate
Development

Exploration & Development

Corporate & Social Responsibility



PETER BILBE

Non-Executive Director

A mining engineer with 40 years international mining experience in gold, base metals and iron ore at the operational, CEO and board levels

Remuneration & Nominations Committee* and Audit & Risk Committee.



JULIAN BARNES

Non-Executive Director

A geologist with extensive experience in major exploration and development projects having a particularly strong focus on Balkan mining & development.

Audit & Risk Committee, Remuneration & Nominations Committee.



SANDRA BATES

Non-Executive Director

A commercial and strategic international lawyer with over 20 years' experience advising management teams and boards of both international and UK companies.

Audit & Risk Committee* and Renumeration & Nominations Committee.



SANELA KARIC

Non-Executive Director

A Bosnian-based lawyer with over 15 years' experience spanning corporate affairs, mergers & acquisitions and human resources. Currently Chief Legal Counsel at Prevent Group, Bosnia's largest diversified industrial corporation.

Environmental, Social & Governance Committee*.

CORPORATE STRUCTURE





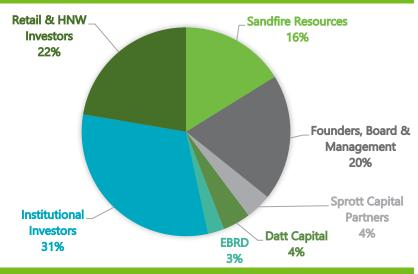




As at 31 March 2021 Volume ——Adj Close

2. As at 19 May 2021. Financial data source Yahoo Finance

Shareholder Breakdown¹



Capital Str	ucture					
Ticker	ADT1.L	ADT.AX				
Share Price ²	£1.41	A\$2.57				
Outstanding Shares on Issue ³	21	10.2M				
Options, Perf. Rights & Warrants ³ 22.0M						
Convertible Debentures ⁴ 9.5M						
Fully Diluted Share Capital ³	241.8M					
Market Cap ²	£296M	A\$540M				
Cash ¹	£24M	A\$43M				
Convertible Debt ⁴	£15M	A\$27M				
Enterprise Value ²	£287M	A\$524M				

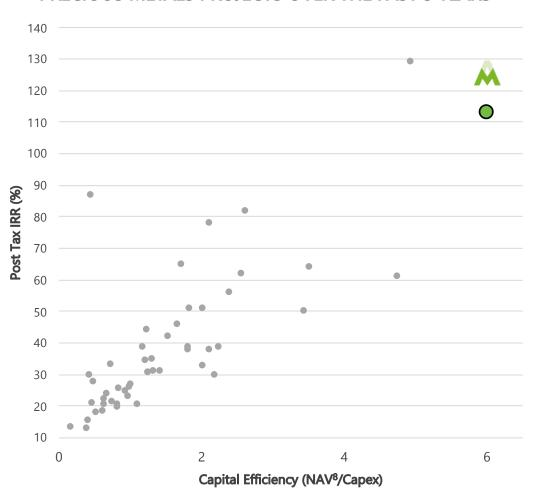
As at 12 May 2021. ASX Company Announcement.
 US\$20m convertible at a 8.5% coupon and conversion price of at A\$2.7976 - equivalent to 9.5m shares. Issued by Queens Road Capital, as announced 27 October 2020

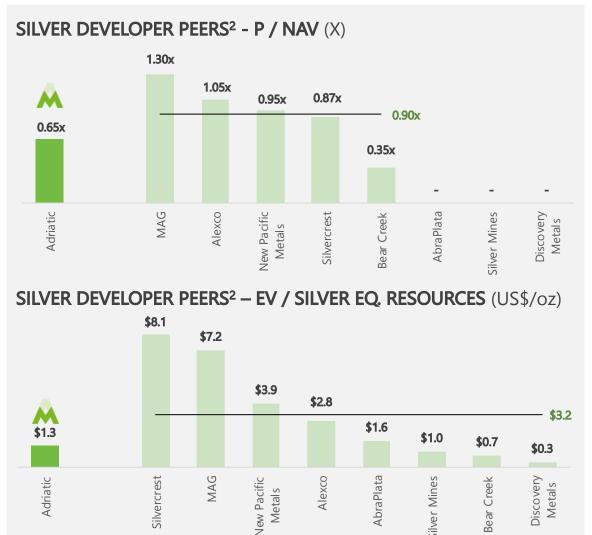
VALUATION COMPARIABLES



ONE OF THE HIGHEST RETURN PROJECTS FOR THE BEST VALUE

VARES PROJECT PFS ECONOMICS VS COMPARABLE PRECIOUS METALS PROJECTS OVER THE PAST 5 YEARS¹





All silver development studies from last 5 years, with 8% discount rate applied. Refer to appendix for more information. Source: S&P Global Market Intelligence, Stifel Nicolaus Europe Ltd. Research. Mar 2021 (link)
Refer to appendix for more information. Silver Equivalent Resources calculated using consensus LT price assumptions of Ag \$20.49/oz, Au \$1,533/oz, Pb \$0.88/lb, Zn \$1.09/lb, Cu \$3.25/lb. Based on ordinary shares on issue, share price data and latest available balance sheet. Resources based on a silver equivalent metric. Companies selected based on similar development stage. Source: CapitallQ as of 14th May 2021, Company Disclosures.

CREATING A BALKAN REGION LEADER

SUMMARY OF ATTRIBUTES



Robust funding position -\$33M cash position



Two high quality mining jurisdictions just 200km apart



Excellent operational synergies



Diversified portfolio of development and exploration assets in the region



Attractive
economics and
low cost
operating
environment



Investment by
The European
Bank for
Reconstruction &
Development



Well defined permitting route to production



Good regional transport infrastructure



Experienced team working across both projects



Committed to ESG in all aspects of business



Adriatic Metals

PAUL CRONIN
CEO & MANAGING DIRECTOR

DOMINIC ROBERTS
HEAD OF CORPORATE AFFAIRS

THOMAS HORTON
HEAD OF CORPORATE DEVELOPMENT &
INVESTOR RELATIONS

info@adriaticmetals.com

APPENDIX - MANAGEMENT TEAM

DEPTH OF EXPERIENCE IN FINDING, DEVELOPING AND BUILDING MINING OPERATIONS





GRAHAM HILL Chief Operating Officer

Mr Hill is an experienced engineer and was previously CEO of Silver Bear Resources where he took the company from exploration through to production, overseeing the development of a remote mining operation in Siberia. Mr Hill has successfully overseen multiple mining projects and operations in Africa and Central Asia during his 35-year career, which commenced at Anglo American.



ADNAN TELETOVIC General Manager, Bosnia

Mr Teletovic is a dual Bosnian-Australian national with extensive experience in the mining industry. He has previously held senior positions at Kalgoorlie Consolidated Gold Mines, BHP Billiton and the Prevent Group, one of Bosnia's largest diversified industrial corporations. Mr Teletovic holds a PhD in Mechanical Engineering from Deakin University as well as an Honours Bachelor's degree. He is also accredited Lean Six Sigma Black Belt.



GEOFF EYRE Chief Financial Officer

Mr Eyre is an experienced finance professional with over 15 years of experience holding senior positions within the mining industry including CFO at Avesoro Resources Inc. where he was intrinsically involved from the outset in the creation of the 300koz/pa gold producer with three operating mines in West Africa through a combination of acquisitions and new mine development. Mr Eyre also led the finance function of Ferrexpo PLC, the Ukrainian iron ore producer, during its London listing in 2007 and has held positions with exploration and development stage companies and private equity investment funds. Mr Eyre is a Chartered Accountant, member of the ICAEW and holds a first-class degree in Electrical Engineering from the University of Warwick.



JELENA ALEKSIĆ General Manager, Serbia

Ms Alekić is a corporate relations professional with 20 years of experience in government relations, public affairs and communications. Prior to joining Adriatic Metals, Ms Aleksić established and led the external affairs team for Rio Tinto's Jadar lithium-borate project in Serbia. She has also held the position of Director Corporate Affairs for Philip Morris in Serbia and Montenegro. Ms Aleksić has also worked for the European Commission as a Special UNDP Advisor for the EU to the Serbian Finance Ministry. Ms Aleksić has a Master's and PhD degree in Economics.



DOMINIC ROBERTS Head of Corporate Affairs

Mr Roberts is an experienced and successful project leader, having recently commissioned the first new underground mine in Bosnia in a generation. For more than ten years Mr Roberts has worked exclusively in the Balkans and extensively prior to that. Prior to joining Adriatic Metals Mr Roberts was COO of Mineco and brings extensive knowledge of regional base metal mining and permitting to the team, along with his long-established relationships with governments and regulatory authorities.



PHILLIP FOX Chief Geologist

Mr Fox is a geologist with 25 years' experience, in mineral exploration, project generation and management. He has global, multi-commodity geological experience, including assignments on various projects in Australia, Eastern Europe, and South America.



THOMAS HORTON Head of Corporate Development & Investor Relations

Mr. Horton has fourteen years of mining industry experience. Mr. Horton started his career as a mechanical engineer in North America working on projects for BHP, Vale, Freeport McMoran and KORES. Since returning to the UK, Mr. Horton has held various roles in corporate broking, investor relations and corporate development. Mr. Horton has a master's degree in mechanical engineering from the University of Manchester and an MBA from London Business School. Mr. Horton also Chairs the London Mining Club.



VILDANA MAHMUTOVIC ESG Manager

Ms Mahmutović is an expert with more than 10 years of work experience in the field of environmental protection on projects of foreign donors in B&H, but also in local companies engaged in the preparation of environmental impact assessments. Ms Mahmutović has a Master's degree in Chemical Engineering.

APPENDIX – VARES MINERAL RESERVES



Ore Reserve Statement – Vares Project

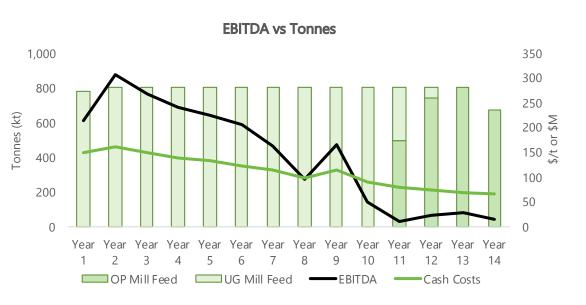
									Prob	oable						
JORC Classification	NSR	Tonnes	Grades							Contained metal						
	Cut-off (US\$/t)	(Mt)	Ag (g/t)	Au (g/t)	Zn (%)	Pb (%)	Cu (%)	Sb (%)	BaSO 4 (%)	Ag (Moz)	Au (Moz)	Zn (Mt)	Pb (Mt)	Cu (Mt)	Sb (Mt)	BaSO ⁴ (Mt)
Veovaca (O/P)	23	2.72	58.5	0.09	1.69	1.09	0.07	0.11	17.7	5.12	0.01	0.05	0.03	0.00	0.00	0.48
Rupice (U/G)	60	8.41	179.0	1.66	5.04	3.18	0.55	0.22	29.2	48.40	0.45	0.42	0.27	0.05	0.02	2.46
Total		11.12	149.6	1.28	4.22	2.67	0.43	0.19	26.4	53.52	0.46	0.47	0.30	0.05	0.02	2.94

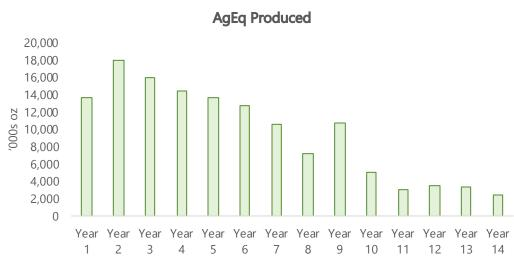
Notes

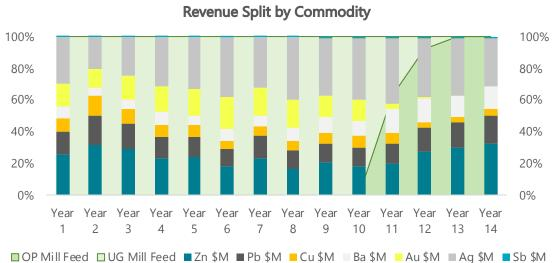
- The Ore Reserves have been depleted for mining up 30th September 2020 and stated as of the same date.
- Figures have been rounded to the appropriate level of precision for reporting.
- Due to rounding, some columns or rows may not compute exactly as shown.
- The Ore Reserves are stated as in-situ dry metric tonnes.
- The Ore Reserves were prepared under the reporting guidelines of JORC 2012.
- The Ore Reserve is reported at the metal prices of Zinc US\$ 2,500/t, Lead 2,000 US\$/t, Cu 6,500 US\$/t, Ba2SO4 120,US\$/t, Gold 1,800 US\$/Oz, Silver 22 US\$/Oz and Antinomy 6,500 US\$/t.
- Modifying factors applied:
 - Open Pit: mining recovery of 95% and waste dilution of 10% at zero grade.
 - Underground: pillar loss 0%, ore loss 5%, waste dilution 11%
- Proven Ore Reserves were derived from Measured Mineral Resources and Probable Ore Reserves from Indicated Mineral Resources.
- There are no known legal, political, environmental, or other risks that could materially affect the potential Ore Reserves.

APPENDIX - VARES PFS FINANCIAL & OPERATIONS DATA











APPENDIX - CURRENT JORC MINERAL RESOURCES



						Ru	oice Mir	neral Res	ources, A	August 2	.020								
	_					Grades				Contained metal									
JORC Classification	Tonnes (Mt)	Ag (g/t)	Au (g/t)	Zn (%)	Pb (%)	Cu (%)	Sb (%)	BaSO ₄ (%)	AgEq (g/t)	ZnEq (%)	Ag (Moz)	Au (koz)	Zn (kt)	Pb (kt)	Cu (kt)	Sb (kt)	BaSO ₄ (kt)	AgEq (Moz)	ZnEq (kt)
Indicated	9.5	176	1.6	4.9	3.1	0.5	0.2	29	580	18.6	54	500	465	294	52	21	2,730	177	1,771
Inferred	2.5	49	0.3	0.9	0.7	0.2	0.1	9	144	4.6	4	27	23	18	4	3	218	12	115
Total	12.0	149	1.4	4.1	2.6	0.5	0.2	25	499	16.1	58	526	488	312	56	24	2,948	193	1,926

								,,							
	T				Grades						Co	ontained mo	etal		
JORC Classification	Tonnes (Mt)	Ag (g/t)	Au (g/t)	Zn (%)	Pb (%)	BaSO₄ (%)	AgEq (g/t)	ZnEq (%)	Ag (Moz)	Au (koz)	Zn (kt)	Pb (kt)	BaSO ₄ (kt)	AgEq (Moz)	ZnEq (kt)
Indicated	5.3	50	0.1	1.6	1.0	16	225	4.3	9	14	83	55	860	38	230
Inferred	2.1	17	0.1	1.1	0.5	6	116	2.2	1	4	23	11	123	8	47
Total	7.4	41	0.1	1.4	0.9	13	193	3.7	10	18	106	66	984	46	275

Veovaca Mineral Resources, July 2019

Combined Notes:

- Mineral Resources are based on JORC Code definitions.
- It is the opinion of Adriatic Metals and the Competent Persons that all elements and products included in the metal equivalent formula have a reasonable potential to be recovered and sold.
- Metallurgical recoveries of 90% have been applied in the metal equivalent formula based on recent and ongoing test work results.
- Rows and columns may not add up exactly due to rounding.

Rupice Notes:

- A cut-off grade of 50g/t silver equivalent has been applied.
- AgEq Silver equivalent was calculated using conversion factors of 31.1 for Zn, 24.88 for Pb, 80.0 for Au, 1.87 for BaSO₄, 80.87 for Cu and 80.87 for Sb. Metal prices used were US\$2,500/t for Zn, US\$2,000/t for Pb, \$150/t for BaSO₄, \$2,000/oz for Au, \$25/oz for Aq, \$6,500/t for Sb and \$6,500 for Cu. ZnEq – zinc equivalent is calculated using 1/31.1
- The applied formula was: AqEq = Aq(q/t) * 90% + 31.1 * Zn(%) * 90% + 24.88 * Pb(%) * 90% + 1.87 * BaSO₄% * 90% + 80 * Au(q/t) * 90% + 80.87 * Sb(%) * 90% + 80.87 * Cu(%) * Cu
- A bulk density was calculated for each model cell using regression formula BD = 2.745 + BaSO₄ * 0.01793 + Pb * 0.06728 Zn * 0.01317 + Cu * 0.1105 for the halo domain, BD = 2.7341 + BaSO₄ * 0.01823 + Pb * 0.04801 + Zn * 0.03941 Cu * 0.01051 for the fault zones and BD = 2.7949 + BaSO₄ * 0.01599 + Pb * 0.05419 + Zn * 0.01169 + Cu * 0.06303 for the low grade domain. Bulk density values were interpolated to the combined high-grade domain from 631 BD measurements.

Veovaca Notes:

- A cut-off grade of 0.6% ZnEg has been applied.
- ZnEg was calculated using conversion factors of 0.80 for lead, 0.08 for BaSO₄, 1.80 for gold and 0.019 for silver, and recoveries of 90% for all elements. Metal prices used were US\$2,500/t for zinc, US\$2,000/t for lead, US\$200/t for BaSO₄, US\$1,400/oz for gold and US\$15/oz for silver. AgEg – silver equivalent is calculated using 1/51.84
- The applied formula was: ZnEq = Zn% * 90% + 0.8 * Pb% * 90% + 0.08 * BaSO₄% * 90% + 1.8 * Au(g/t) * 90% + 0.019 * Ag(g/t) * 90%.
- A bulk density was calculated for each model cell using regression formula BD = 2.70855 + BaSO₄ * 0.01487 + Pb * 0.03311 + Zn * 0.03493.

APPENDIX - VARES PROJECT NEW CONCESSION TARGETS

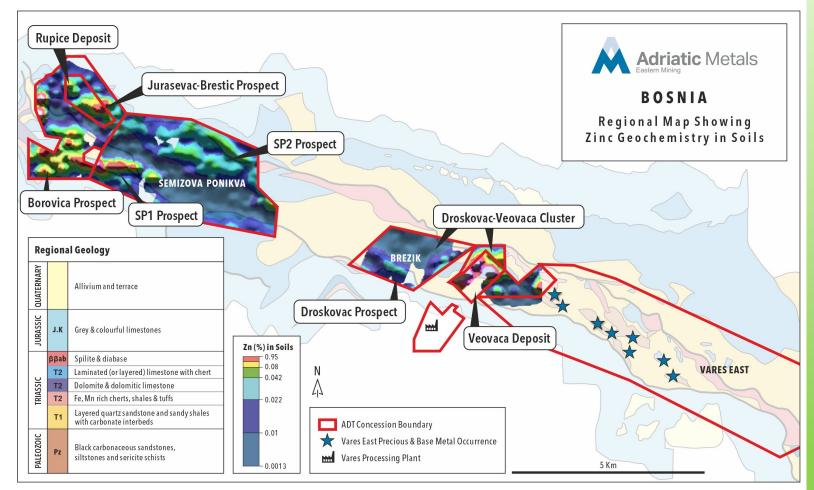
A

SEMIZOVA PONIKVA CONCESSION

- Regional soil sampling has generated large scale anomalies in the recently granted Semizova-Ponikva concession with no known historic work
- A 2020 review of the Rupice deposit data set identified As and Sb as the principal pathfinder elements indicative of a prospective alteration system. These are strongly anomalous at the SP1 and SP2 prospects and coincide with Zn and Pb anomalies identified from recent soil sampling

BREZIK CONCESSION

- Historically an area of interest, with base and precious metal, and barite mineralisation mined from a number of locations over a strike length of 3km
- All of these mined deposits have not been explored at depth, and are valid targets for additional base and precious metal discoveries

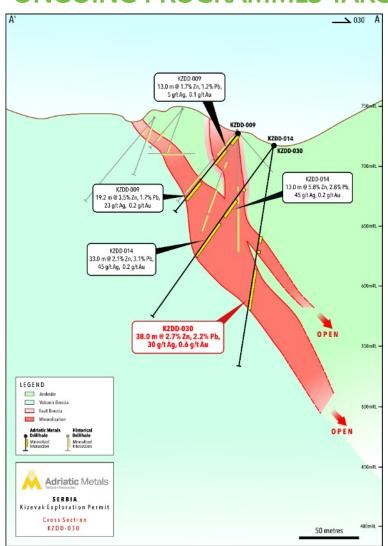


VARES EAST CONCESSION

- Same prospective Triassic stratigraphy and host rocks as Rupice and Droskovac-Veovaca cluster
- Multiple known precious and base-metal occurrences identified by field mapping
- Limited, to none, prior exploration across concession area

APPENDIX - EXPLORATION PROGRAMMES AT RASKA

ONGOING PROGRAMMES TARGETING THE KIZEVAK AND SASTAVCI DEPOSITS



KIZEVAK DEPOSIT

- Drilling has intercepted thick mineralisation down-dip from earlier drillholes in the programme that has demonstrated continuity and furthermore elevated gold values
- KZDD-030: 38 metres at 2.7 % zinc, 2.2 % lead, 30 g/t silver and 0.6 g/t gold from 100 metres, including;
 - 5 metres at 6.2 % zinc, 3.3. % lead, 66 g/t silver and 1.1 g/t gold
- Further mineralised sub-parallel structures have been discovered in KZDD-025, 100m from the main mineralising trend, demonstrating potential scale
 - 29 metres at 2.6 % zinc, 1.2 % lead, 15 g/t silver from 2 metres, including
 - 15 metres at 4.3 % zinc, 1.9 % lead, 24 g/t silver
- Mineralisation remains open in all directions

SASTAVCI DEPOSIT

- Multiple high-grade satellite targets within 5km of Kizevak
- Sastavci hosts non-JORC compliant historic resource³ of 1.37Mt at 4.04 % Zn, 1.94 % Pb and 30 g/t Ag
- Recent drilling confirms near-surface polymetallic mineralisation and an anomalous broad gold structure at depth:
 - 9 metres at 4.4% zinc, 1.2% lead, 18g/t silver & 0.4g/t gold from 6m, including
 - 1.9 metres at 12.5% zinc, 4.8% lead, 72g/t silver and 1.7g/t gold
 - 31 metres at 1.3 g/t gold from 279 metres, including
 - 1.0 metre at 13.6 g/t gold



APPENDIX - SILVER & ZINC EQUIVALENT ASSUMPTIONS



Silver Equiva	alent Assumpt	tions		Zinc Equivalent Assumptions					
Silver	24	\$/oz	(B1)	Silver	24	\$/oz	(B1)		
Gold	1,900	\$/oz	(B2)	Gold	1,900	\$/oz	(B2)		
Zinc	2,500	\$/t	(B3)	Zinc	2,500	\$/t	(B3)		
Lead	2,000	\$/t	(B4)	Lead	2,000	\$/t	(B4)		
Copper	6,500	\$/t	(B5)	Copper	6,500	\$/t	(B5)		
Total Silver Recovery	93%	%	(C1)	Total Silver Recovery	93%	%	(C1)		
Total Gold Recovery	97%	%	(C2)	Total Gold Recovery	97%	%	(C2)		
Total Zinc Recovery	98%	%	(C3)	Total Zinc Recovery	98%	%	(C3)		
Total Lead Recovery	71%	%	(C4)	Total Lead Recovery	71%	%	(C4)		
Total Copper Recovery	92%	%	(C5)	Total Copper Recovery	92%	%	(C5)		
Total Silver Payability	78%	%	(D1)	Total Silver Payability	78%	%	(D1)		
Total Gold Payability	69%	%	(D2)	Total Gold Payability	69%	%	(D2)		
Total Zinc Payability	79%	%	(D3)	Total Zinc Payability	79%	%	(D3)		
Total Lead Payability	54%	%	(D4)	Total Lead Payability	54%	%	(D4)		
Total Copper Payability	80%	%	(D5)	Total Copper Payability	80%	%	(D5)		
Silver Conversion Factor	1.0		(E1)	Silver Conversion Factor	0.031		(F1)		
Gold Conversion Factor	79.2		(E2)	Gold Conversion Factor	2.4		(F2)		
Zinc Conversion Factor	32.4		(E3)	Zinc Conversion Factor	1.0		(F3)		
Lead Conversion Factor	25.9		(E4)	Lead Conversion Factor	0.8		(F4)		
Copper Conversion Factor	84.2		(E5)	Copper Conversion Factor	2.6		(F5)		

APPENDIX – SILVER PEERS



Company	Project	Status	P/NAV	EV/Resources	AgEq. Resources (Moz)	Additional Source Materials
Adriatic	Vares	Development	0.65x	\$1.3	271.00	https://www.adriaticmetals.com/
MAG	Juanicipio	Producer	1.3x	\$7.2	241.46	https://magsilver.com/projects/juanicipio/ 19 Jan 2018 Technical report is available via SEDAR.com
Alexco	Keno Hill	Producer	1.0x	\$2.8	138.98	https://www.alexcoresource.com/site/assets/files/4288/pfs_2020 _final_feb_13_all_chapters_2.pdf
New Pacific Metals	Silver Sand	Exploration	0.9x	\$3.9	191.18	https://newpacificmetals.com/silver-sand-project
Silvercrest	Las Chispas	Development	0.9x	\$8.1	131.98	http://www.silvercrestmetals.com/_resources/Las-Chispas-NI-43-101-Technical-Report-and-Feasibility-Study-02Feb2021-FINAL-SEDAR.pdf
Bear Creek	Corani	Development	0.4x	\$0.7	240.91	https://bearcreekmining.com/site/assets/files/4258/a668-d03-04010-rt-0001_rev_0_corani_ni43-101_final.pdf
AbraSilver	Diablillos	Exploration	n/a	\$1.6	143.11	https://www.abrasilver.com/
Silver Mines	Bowdens Silver	Exploration	n/a	\$1.0	239.38	https://www.silvermines.com.au/projects/
Discovery Silver	Cordero	Exploration	n/a	\$0.3	1,636.00	https://dsvmetals.com/site/assets/files/5559/levoncordero _tech_reportapr2018b.pdf

Source: CapitalIQ as of 14th May 2021, Company Disclosures

www.adriaticmetals.com

APPENDIX - CAPITAL EFFICIENCIES & IRR



Property	Reporting Company	NPV (\$000) ¹	Capital Cost (\$000)	IRR (%) ²	Payback Period (years)	Capital Efficiency
El Gallo Complex	McEwen Mining Inc.	32,000	66,000	28	3.6	0.48
Copper Mountain	Copper Mountain Mining Corp.	1,010,000	204,000	NA NA	NA NA	4.95
Josemaria	Josemaria Resources Inc.	1,528,000	2,485,000	18	3.8	0.61
Vares	Adriatic Metals PLC	1,040,000	173,000	113	1.2	6.01
Darlot	Red 5 Ltd.	520,430	148,168	64	2.1	3.51
Rosh Pinah	Trevali Mining Corp.	142,000	82,600	65	3.9	1,72
	3 1					
Sorby Hills	Boab Metals Ltd.	211,141	162,245	35	2.2	1.30
Sorby Hills	Boab Metals Ltd.	217,522	131,080	46	1.6	1.66
Jpper Kobuk Mineral Projects	Trilogy Metals Inc.	1,134,700	905,600	31	2.6	1.25
Jpper Kobuk Mineral Projects	Trilogy Metals Inc.	1,134,700	905,600	31	2.6	1.25
Oyu Tolgoi	Turquoise Hill Resources Ltd.	10,000,000	2,200,000	NA	6.0	4.55
Adelaide Hills	Terramin Australia Ltd.	98,114	37,576	82	1.0	2.61
Copper Flat	THEMAC Resources Group Ltd.	235,000	373,900	21	3.3	0.63
Yellowhead	Taseko Mines Ltd.	536,604	1,032,580	18	4.2	0.52
Balabag	TVI Pacific Inc.	12,000	28,400	30	NA	0.42
Pick Lake/Winston Lake	Superior Lake Resources Ltd.	115.000	86,700	31	NA NA	1.33
Silangan	Philex Mining Corp.	615,000	745,000	21	4.2	0.83
Abra	Galena Mining Ltd.	268,404	119,479	39	2.0	2.25
Agua Rica	Yamana Gold Inc.	1,935,000	2,386,000	20	NA	0.81
Bawdwin	Myanmar Metals Ltd.	580,000	266,900	30	4.0	2.17
Tshukudu	Sandfire Resources BW Pty Ltd	368,000	182,000	33	3.7	2.02
Sorby Hills	Boab Metals Ltd.	173,534	68,128	62	1.3	2.55
Quebrada Blanca	Teck Resources Ltd.	1,808,000	4,739,000	13	5.5	0.38
Abcourt-Barvue	Abcourt Mines Inc.	30,935	31,189	26	5.3	0.99
Filo del Sol	Filo Mining Corp.	1,280,000	1,266,000	27	3.4	1.01
Josemaria	Josemaria Resources Inc.	2,030,000	2,760,646	21	3.4	0.74
Sulphur Springs	Venturex Resources Ltd.	219,874	119,867	51	4.1	1.83
Abra	Galena Mining Ltd.	382,969	111,699	50	2.0	3.43
Copperwood	Highland Copper Co.	116,800	252,069	21	3.2	0.46
Touro	Atalaya Mining plc	179,900	164,910	21	NA NA	1.09
Jpper Kobuk Mineral Projects	Trilogy Metals Inc.	1,412,700	779,600	38	2.0	1.81
Tshukudu	Metal Tiger plc	281,000	154,859	39	2.7	1.81
Tshukudu	Metal Tiger plc	402,000	191,601	38	3.3	2.10
Quinchia	Los Cerros Ltd.	72,300	77,900	25	3.6	0.93
Prairie Creek	NorZinc Ltd.	151,027	223,693	24	4.6	0.68
Valunistoye	Highland Gold Mining Ltd.	127,000	26,000	NA	NA	4.88
Kutcho Creek	Kutcho Copper Corp.	199,443	165,977	35	3.5	1.20
Casino	Western Copper & Gold Corp.	1,504,528	1,800,321	26	2.7	0.84
Eagle	Lundin Mining Corp.	205,000	102,000	51	1.5	2.01
Springfield	Talisman Mining Ltd.	115,541	54,750	78	1.4	2.11
Rosemont	Hudbay Minerals Inc.	769,000	1,921,000	16	5.2	0.40
New Luika	Shanta Gold Ltd.	41,900	8,500	129	2.0	4.93
Agi Dagi	Alamos Gold Inc.	294,224	250.300	39	1.9	1.18
Kirazli	Alamos Gold Inc.	186,500	151,900	44	1.4	1.23
Tahuehueto	Telson Mining Corp.	77,000	32,200	56	3.0	2.39
Woodlawn	3 .			31	2.3	1.41
Huckleberry	Heron Resources Ltd. Imperial Metals Corp.	151,718 48,824	107,244 212,000	NA	2.3 NA	0.23
	·					
Prairie Creek	NorZinc Ltd.	119,765	188,224	23	4.0	0.64
Mabilo	RTG Mining Inc.	125,000	173,950	34	2.5	0.72
Rocklands Group	CuDeco Ltd.	298,365	469,571	0	NA	0.64
Ajax	Abacus Mining & Exploration Co	215,600	1,307,200	13	6.7	0.16
Thalanga	Red River Resources Ltd.	59,482	12,534	61	NA	4.75
Sulphur Springs	Venturex Resources Ltd.	219,647	144,523	42	2.1	1.52
Barbara	DiscovEx Resources Ltd.	9.998	22,924	87	1.4	0.44
Sturec	Arc Minerals Ltd.	111,000	115,200	23	NA	0.96

Source: S&P Global