

Panton PGM Project, Western Australia One of Australia's Largest and Highest Grade PGM Projects

A Globally Significant PGM Deposit in Tier One Jurisdiction 2.4Moz @ 5.2g/t PGM & Au¹ June 2021 ASX

ASX Code |'FME'



www.future-metals.com.au

¹ Refer Appendix One

Disclaimer



This Presentation has been prepared as a summary only and does not contain all information about Future Metals NL ("FME" or the "Company") assets and liabilities, financial position and performance, profits and losses, prospects and rights and liabilities. The information in this Presentation and made to you verbally is subject to updating, completion, revision, further verification and amendment without notice.

The information contained in this Presentation or subsequently provided to the Recipient of this Presentation whether orally or in writing by or on behalf of FME or its employees, agents or consultants ("Information") is provided to the Recipients on the terms and conditions set out in this notice. The purpose of this Presentation is to provide Recipients with Information relating to FME. The Presentation has been prepared by FME and each Recipient must make his/her own independent assessment and investigation of FME and its business and assets and should not rely on any statement or the adequacy and accuracy of any Information contained in this Presentation.

FME makes no representation or warranty (express or implied) as to the accuracy, reliability or completeness of the Information. FME and its directors, employees, agents and consultants shall have no liability (including liability to any person by reason of negligence or negligent misstatement) for any statements, opinions, information or matters (express or implied) arising out of, contained in or derived from, or for any omissions from the Presentation, except liability under statue that cannot be excluded.

The performance and operations of FME may be influenced by a number of factors, many of which are outside the control of FME. No representation or warranty, express or implied, is made by FME or any of its directors, officers, employees, advisers or agents that any intentions, expectations or plans will be achieved either totally or partially or that any particular rate of return will be achieved. This Presentation does not constitute in any way an offer or invitation to subscribe for securities in FME pursuant to the Corporations Act.

Statements regarding FME's plans with respect to its mineral properties are forward-looking statements. There can be no assurance that FME's plans for development and or sale of its mineral properties will proceed as currently expected. There can also be no assurance that FME will be able to confirm the presence of mineral deposits, that any mineralisation will prove to be economic or that a mine will successfully be developed on any of FME's mineral properties.

The information in this report that relates to Exploration Results is based on, and fairly represents, information compiled by Mr Shane Hibbird, who is a Member of the Australasian Institute of Geoscientists. Mr Hibbird is a consultant of the Company and has sufficient experience which is relevant to the style of mineralisation and type of deposit under consideration and to the activity he is undertaking to qualify as a competent person as defined in the 2012 Edition of the "Australasian Code for reporting of Exploration Results, Exploration Targets, Mineral Resources and Ore Reserves" (JORC Code). Mr Hibbird consents to the inclusion in this report of the matters based upon his information in the form and context in which it appears.

The information in this Presentation which relates to Mineral Resources was stated in the Company's Prospectus dated 18 May 2021. The Company confirms that is not aware of any new information or data that materially affects the information included in the Prospectus relating to Mineral Resources, and that all material assumptions and technical parameters underpinning the Resource Estimate continue to apply and have not materially changed.



Investment Highlights

- 100% ownership of the Panton PGM Project in Western Australia
- Panton JORC Mineral Resource Estimate¹
 - o 14.32Mt @ 5.20g/t PGM & Gold (plus 0.27% Ni and 213ppm Co)
 - o 2.4Moz contained PGM's & Gold
 - Palladium dominant (~50% of contained ounces) with full suite of PGMs, gold and base metals
 - Resource outcrops | Mineralisation from surface
- Resource growth and exploration potential | 'OPEN' along strike and at depth
 - Mapped outcropping reef over 12 kilometres | Resource contained in only 3.5 kilometres
- Granted Mining Leases
- Recent metallurgical test work of >80% PGM recoveries to high-grade PGM concentrate (conventional flotation)
- Drilling to commence July/August 2021 | 10,000m contract
- Experienced Board and Management
 - o Proven ability to rapidly advance projects through to development
 - Proven track record to positive corporate outcomes
 - Past history with the Panton PGM Project
- ~\$8M cash upon re-listing

¹ Refer Appendix One









Greg Bandy Chairman Corporate



Justin Tremain Corporate Director Corporate & Operational



Mining Engineer





Aaron Bertolatti **Finance Director** Accountant



Robert Mosig Non-executive Director Geologist



Advisor



Shane Hibbird **Exploration Manager Corporate & Operational** Geologist

+20 years experience in retail, corporate and capital markets, both in Australia and overseas Senior client advisor at

various stockbroking firms before moving to the corporate sector

Director since 2010

Experienced company director across the mineral resources sector

Previously the Managing Director of Exore Resources until its takeover by Perseus Mining

Founding Managing Director of Renaissance Minerals until its takeover by Emerald Resources, where he served as Executive Director

Managing Director of gold explorer Manas Resources and Non-Executive Director of Caspin Resources

Mining engineer with over 35 years experience in mining operations, mine startup and construction of large-scale platinum

and gold mines 14 years with Lonmin

Plc in a variety of senior management roles Previously served as a representative of Lonmin Plc on the

Board of Platinum Australia, a previous owner of the Panton **PGM** Project

Chartered Accountant and Company Secretary with over 10 year's experience in the mining industry and accounting profession

Significant experience in the administration of ASX listed companies, corporate governance and corporate finance

Geologist with over 30 years' experience in platinum group metals, gold and diamond exploration

Founding director of both ASX listed Helix Resources and Platina Resources and is currently the CEO of Caeneus Minerals

Geologist with over 28 years experience in the exploration, development and operation of mining projects

Former CEO of Stillwater Mining Company, a 600,000ozpa PGM producer

Previously CEO and President of Detour Gold, a 600,000zpa gold producer

Executive Director of Venturex Resources

30 years experience as a geologist from grass roots exploration through to advanced resource definition

Strong understanding of the Panton PGM Project, having previously worked with Platinum Australia Limited where he oversaw and managed the drill out of the Panton deposit

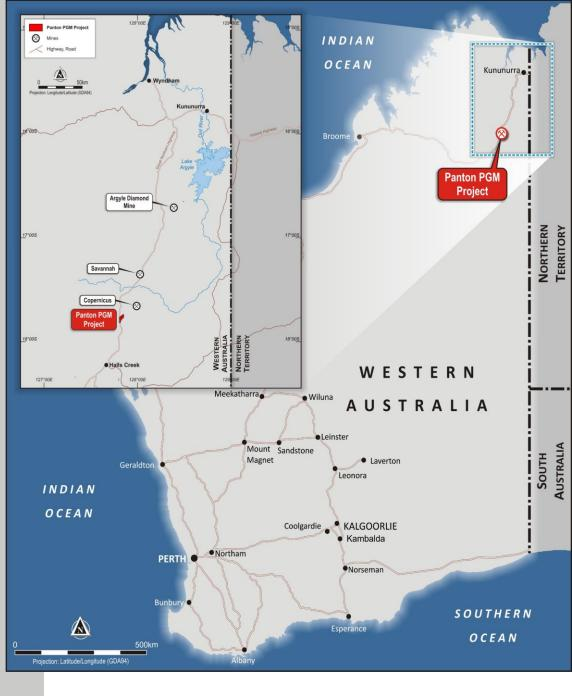
Tier One Jurisdiction & Infrastructure

- Three granted Mining Leases
- Located in 'Tier One' mining jurisdiction of Western Australia
- 1km off Great Northern Hwy and 60kms north of Halls Creek town
- Export facilities at Port of Wyndham
- Previous flora & fauna surveys completed
- Previous BFS completed in September 2003
- Existing exploration portal



Panton portal from which bulk samples for metallurgical test work were taken







Panton Project History

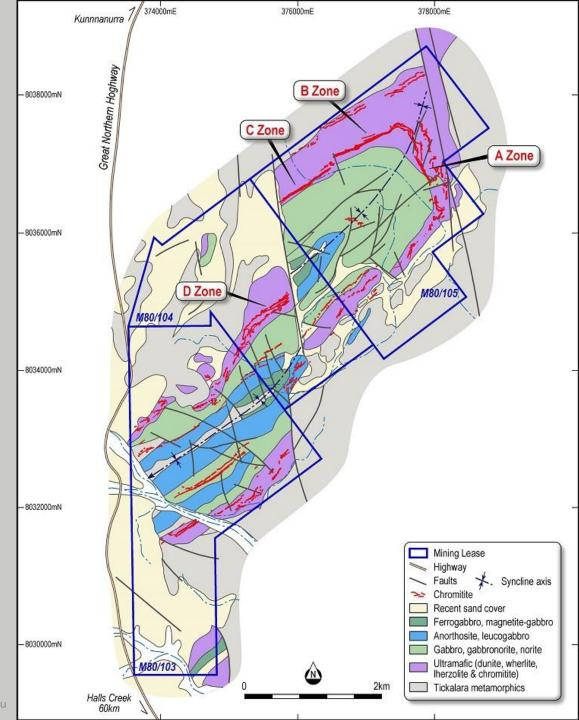






Panton Geology

- Layered, differentiated mafic-ultramafic intrusion
- Analogous to the South Africa Bushveld deposits
- 10km long, 2.5km wide and 1.7km thick
- Folded into a south-westerly plunging synclinal structure with extensive cross faulting
- Mineralisation is associated with PGM rich outcropping chromitite reefs
- Three sub-parallel chromitite reefs with only the 'Top Reef' and 'Middle Reef' included in MRE, divided into:
 - A Zone | 850m north-south strike, dipping 30-40^o west
 - B Zone | 1,000m south-west strike, subvertical dip
 - C Zone | 850m south-west strike, subvertical dip
 - D Zone | 800m north-east strike, dipping 60⁰ north-west



──@_FutureMetals

www.future-metals.com.au

Panton JORC Mineral Resource

• 14.3Mt at 5.2g/t PGM & gold for 2.4Moz¹

Includes high grade Top Reef of:

- \circ 10Mt at 6.13g/t PGM & gold for 2.0Moz¹
- Additional nickel, cobalt and copper mineralisation
- Resource underpinned by >45,000m of RC & diamond core drilling
- ~90% of Resource classified as 'Measured & Indicated'¹
- Resource interpretation based on a +2g/t PGM envelope | potential for significant additional mineralisation

¹ Refer Appendix One

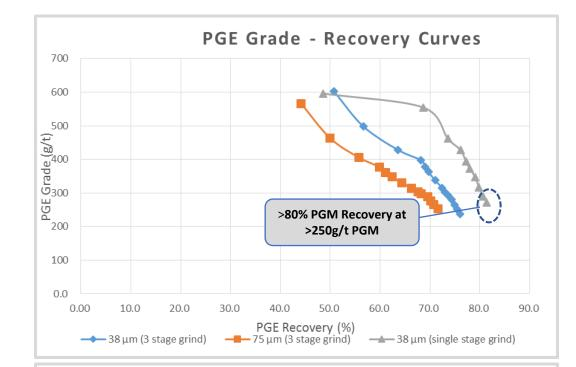
				Contained				
	Tonnage	PGM	Au	Ni	Cu	Co	PGM	Ni
	(Mt)	(g/t)	(g/t)	(%)	(%)	(ppm)	('000oz)	(t)
Top Reef								
Measured	4.40	5.58	0.42	0.28	0.08	209	850	12,214
Indicated	4.13	6.26	0.38	0.31	0.09	232	880	12,745
Inferred	1.56	4.72	0.38	0.36	0.13	233	260	5,619
	10.09	5.73	0.40	0.30	0.09	222	1,990	30,579
Middle Reef								
Measured	2.13	2.76	0.10	0.18	0.03	186	200	3,783
Indicated	1.50	3.17	0.10	0.19	0.04	199	160	2,858
Inferred	0.60	2.58	0.10	0.19	0.05	195	50	1,161
	4.23	2.90	0.10	0.19	0.04	193	410	7,840
Total	14.32	4.89	0.31	0.27	0.08	214	2,400	38,492

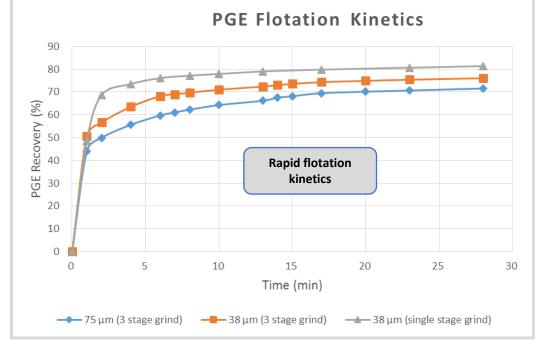


Metallurgical Breakthrough >80% PGM Recovery

- Recent metallurgical test work by Panoramic focused on producing a saleable bulk concentrate with >200g/t PGM's whilst maximising recoveries.
- Test work at primary grind of P80 ~38um achieved:
 - 82% flotation recoveries of PGM's to a bulk concentrate;
 - Ultra high grade PGM concentrate of 272g/t 3PGM
- Optionality to export flotation concentrate or consider further downstream processing

	Bulk Concentrate Grade
Pt	122 g/t
Pd	138 g/t
Au	12 g/t
2PGM (+Au)	272 g/t
Cu	1.53 %
Ni	5.18 %





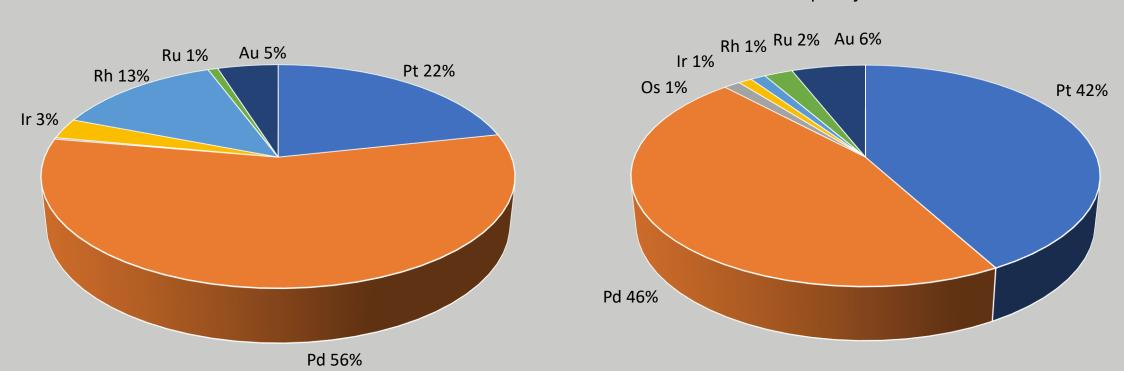


Panton PGM Prill Split | Palladium Dominant

Panton PGM Split By PGM Price¹



Panton Indicative PGM Basket Price by Resource Grade is ~US\$2,365/ounce¹



Panton PGM Split By Resource Grade

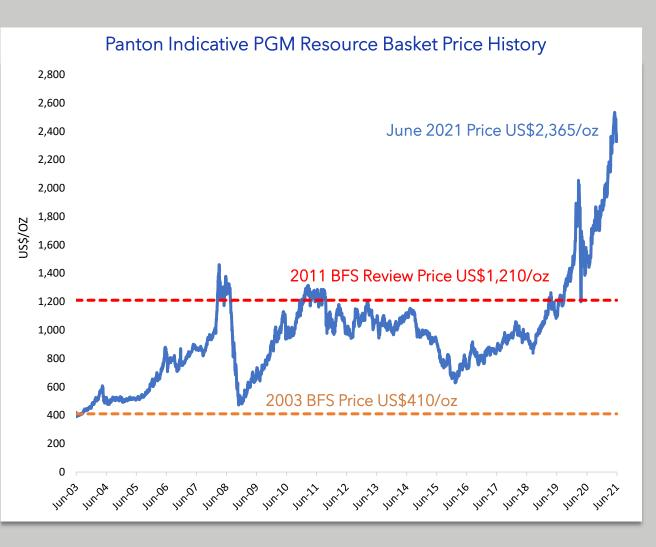
¹ PGM Prices at 1 June 2021 (Pd: US\$2,855/oz, Pt: US\$1,198/oz, Rh: US\$25,500/oz, Ru: US\$800/oz, Ir: US\$6,300/oz)



Panton PGM Prill Price



	2003 BFS	2012 BFS Review	June 2021 ¹
Palladium	US\$200/oz	US\$800/oz	US\$2,855/oz
Platinum	US\$700/oz	US\$1,800/oz	US\$1,198/oz
Rh ²	-	-	US\$25,500/oz
Ru ²	-	-	US\$800/oz
lr ²	-	-	US\$6,300/oz
Indicative PGM Price	US\$410/oz	US\$1,210/oz	US\$2,365/oz
Gold	US\$375/oz	US\$1,400/oz	US\$1,900/oz
AUD:USD	A\$0.65	A\$0.90	A\$0.77



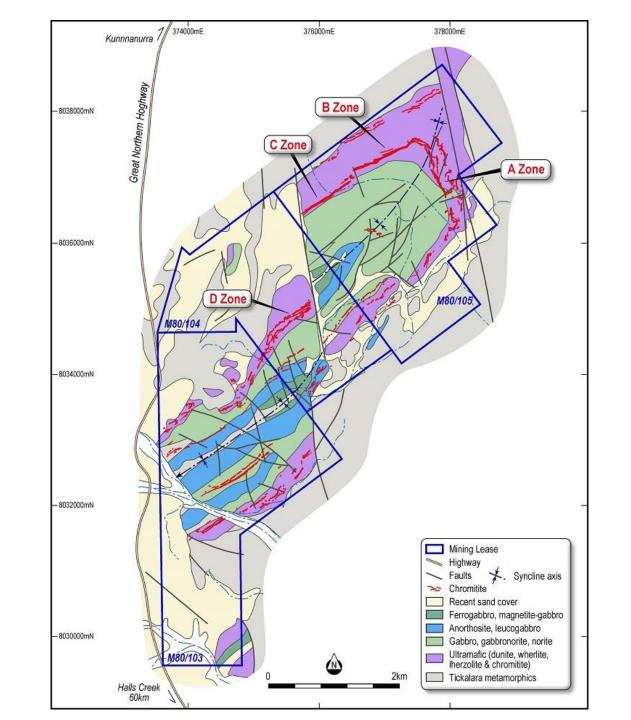
¹ PGM Prices at 1 June 2021 sourced from Johnson Matthey

² BFS assumed zero revenue from minor PGMs

Exploration Potential

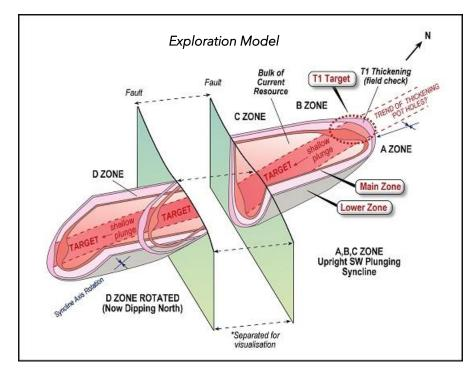
- Resource remains OPEN in all directions, along strike and at depth
 - Additional outcropping reefs
 - High-grade depth extensions
 - South western extensions of the D Zone
 - The fault displaced high grade portions of the C Zone
 - Outcropping reefs in the central and south western portions of the intrusion
- Extensive geochemical anomalism

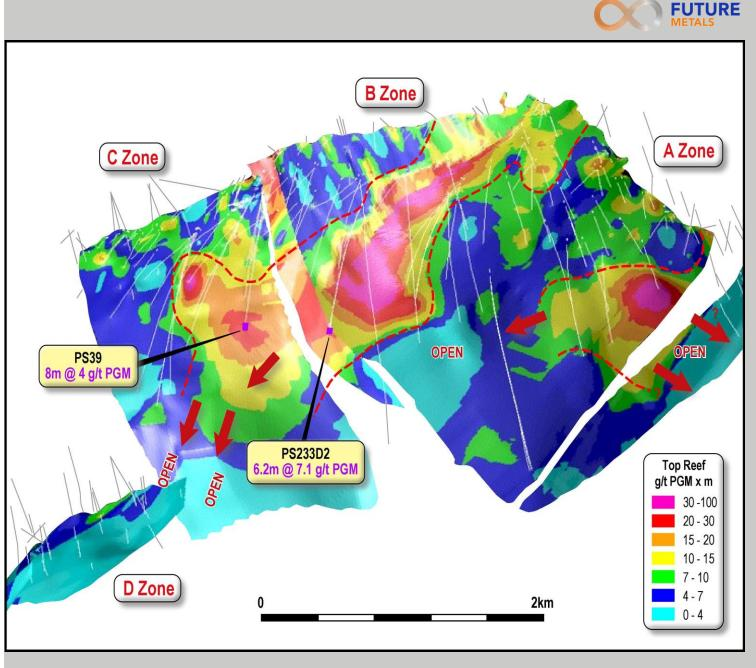
@_FutureMetals



Resource Growth High Grade Plunge

- High-grade south-west plunge 'OPEN'
- Deepest holes targeting this high grade zone returned:
 - 8m @ 4g/t PGM
 - 6.2m @ 7.1g/t PGM
- Step-out drilling to target high-grade resource growth



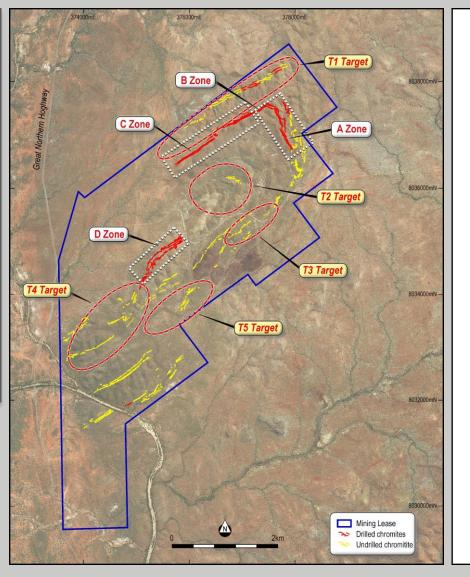


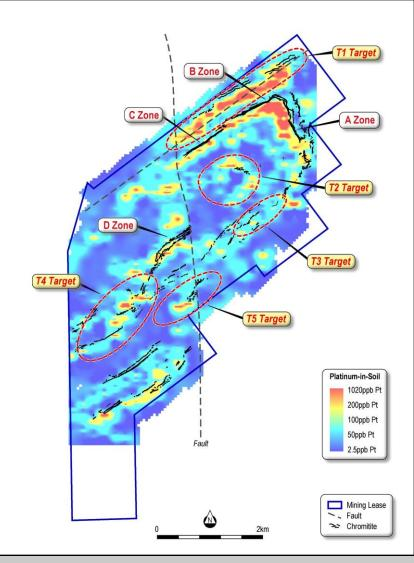
www.future-metals.com.au



Exploration Potential Compelling Soil Geochemistry

- 12km of outcropping mapped reef
- Resource is contained within ~3.5km
- Remaining 8.5km remains relatively untested
 - T1 Target | >2km strong coherent anomaly parallel
 - T2 Target | prospective for 'Merenskystyle' mineralisation
 - T3 Target | extensive mapped chomitites with sampling >4g/t PGM
 - T4 Target | strike extensions of D zone



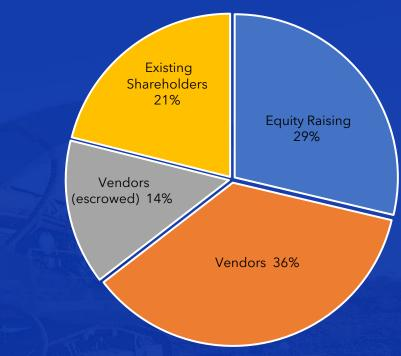




Capital Structure



Capital Structure Share Price[!] 10 cents Issued Shares (tradeable) 298.5 million Issued Shares (escrowed)² 50.0 million -----Total Shares on Issue 348.5 million Market Capitalisation \$35 million Expected Cash Upon Listing³ \$8 million Debt Nil \$27 million **Enterprise Value** Unlisted escrowed 10 cent options (Jun 24)⁴ 87.5 million Unlisted 35.7 cent options (Jan 22) 0.8 million Performance rights⁵ 22.0 million

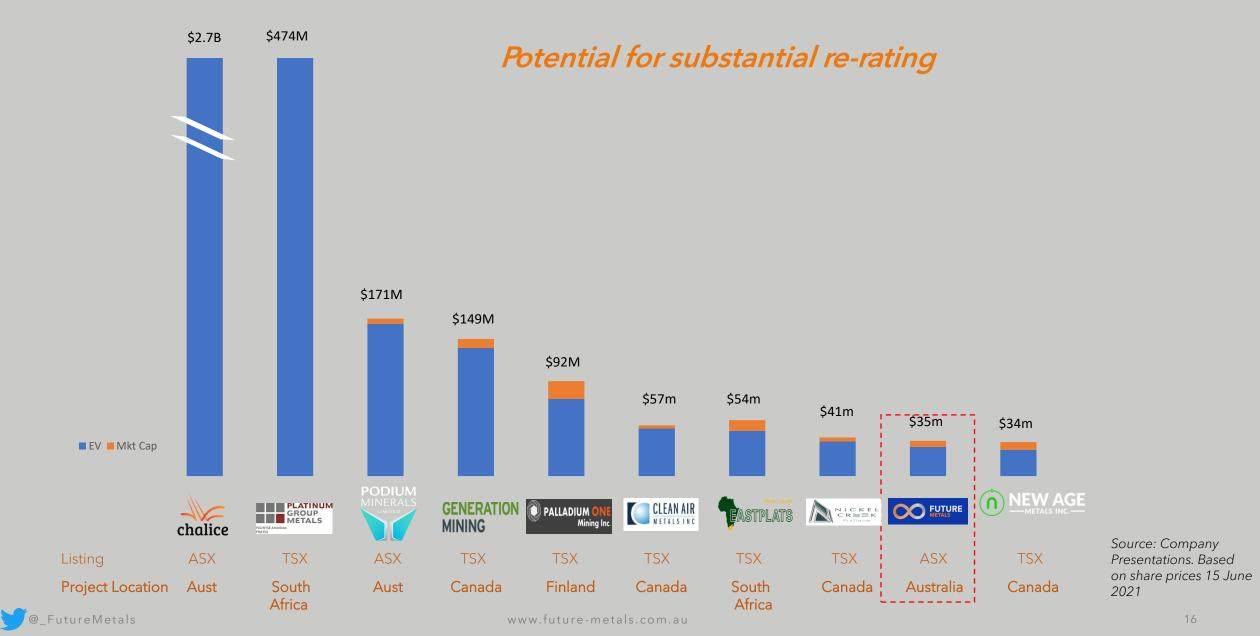


Note:

- 1. Equity raising price
- 2. 50 million shares escrowed to June 2023
- 3. Current cash is as at 31 May 2021 plus \$10m equity raising less acquisition costs
- 4. 39.6 million options escrowed to June 2022 and 47.9 million options escrowed to June 2023
- 5. Three equal tranches of Director performance rights vesting at VWAP price of >15c, 20c and 25c

Peer Market Values

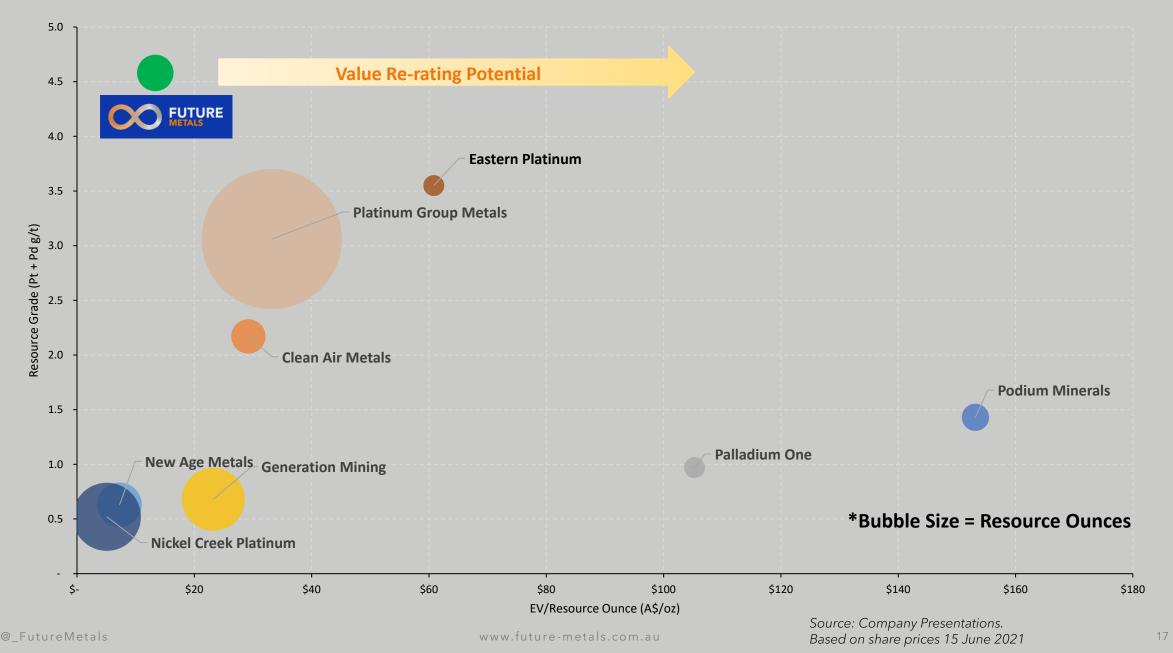




Peer Grades and Values

Standout Grade in Tier One Location





Panton Timing | Record PGM Prices



	Q3-CY2021					Q4-CY2021		Q1-CY2022			
	Jun	Jul	Aug	Sep	Oct	Nov	Dec	Jan	Feb	Mar	
Corporate											
Recommencement ASX trading	\star										
Readmission of AIM listing		_	$\rightarrow \bigstar$								
Panton PGM Project											
10,000m drilling program					Ongoing Dri	illing Results					
Metallurgical test work						0					
Feasibility Studies											



PGM Market Palladium price at record levels

- Unique properties of PGMs are able to neutralise harmful gases
- 85-90% of PGM production sourced from South Africa, Zimbabwe and Russia, which have experienced supply interruptions
- Increased palladium loadings with tighter emission standards in China and Europe
- Higher palladium loadings in Hybrids

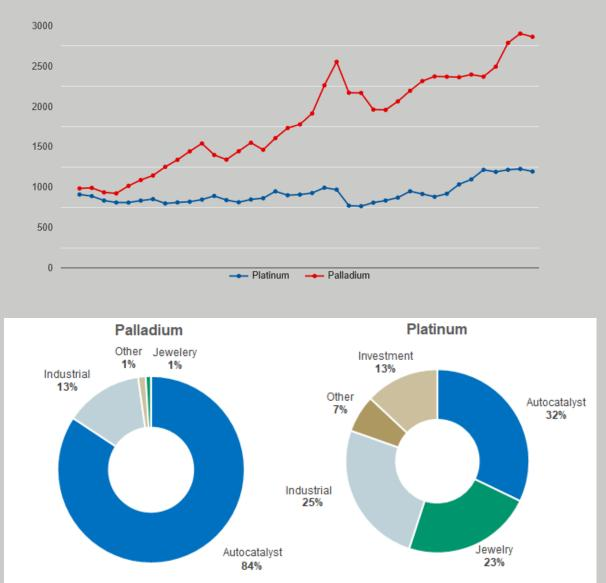
@_FutureMetals

- 10Moz pa Palladium market experience large annual supply deficits for the last 10 years
- Hydrogen fuel cells a 'game changer' to the 8Moz pa Platinum market | key element assisting the conversion of hydrogen to electricity
- PGM's are critical to development of hydrogen economy





3 Year Palladium & Platinum Price (from June 2018)



Source: Johnson Matthey Feb 21 Market Report

Investment Summary





Highest grade PGM deposit in Australia with substantial resource



JORC Resource estimate of 2.4Moz PGM + Au at 5.2g/t¹



10,000m drilling program to target JORC Resource extensions



Tier One location with granted mining leases adjacent to highway accessing port facilities




Advanced project with previously completed BFS. Excellent exposure to record Palladium prices

¹ Refer Appendix One







Director

T: +61 (0) 401 789 944

E: justin@future-metals.com.au



STED O



www.future-metals.com.au

Appendix One | Panton JORC Mineral Resource



	Mt	Pt g/t	Pd g/t	Au g/t	Rh g/t	Os g/t	lr g/t	Ru g/t	PGM+Au g/t	PGMs Moz	Ni %	Cu %	Co ppm
Top Reef		-	•			•							
Measured	4.40	2.46	2.83	0.42	0.057	0.074	0.054	0.118	6.00	0.85	0.28%	0.08%	209
Indicated	4.13	2.73	3.21	0.38	0.061	0.081	0.058	0.126	6.64	0.88	0.31%	0.09%	232
Inferred	1.56	2.10	2.35	0.38	0.049	0.072	0.049	0.105	5.10	0.26	0.36%	0.13%	233
	10.09	2.51	2.91	0.40	0.057	0.077	0.055	0.119	6.12	1.99	0.30%	0.09%	222
Middle Reef													
Measured	2.13	1.36	1.09	0.10	0.079	0.050	0.061	0.121	2.86	0.20	0.18%	0.03%	186
Indicated	1.50	1.56	1.28	0.10	0.084	0.056	0.066	0.132	3.27	0.16	0.19%	0.04%	199
Inferred	0.60	1.22	1.07	0.10	0.072	0.048	0.056	0.114	2.68	0.05	0.19%	0.05%	195
	4.23	1.41	1.15	0.10	0.080	0.052	0.062	0.124	3.00	0.41	0.19%	0.04%	193
Total													
Measured	6.53	2.10	2.26	0.32	0.06	0.07	0.06	0.12	4.98	1.04	0.24%	0.06%	201
Indicated	5.63	2.41	2.69	0.31	0.07	0.07	0.06	0.13	5.74	1.04	0.28%	0.08%	223
Inferred	2.16	1.85	1.99	0.30	0.06	0.07	0.05	0.11	4.43	0.31	0.31%	0.11%	222
	14.32	2.17	2.38	0.31	0.064	0.069	0.057	0.120	5.20	2.40	0.27%	0.08%	214

