

Ready for development Australia's new long-life high-margin gold project

Project Update - September 2021

Robert Ryan | CEO BARDOC GOLD LIMITED

- √ +3Moz Resource
 in a Tier-1 location
- √ +1Moz Mining Reserve
- ✓ Targeting +150kozpa production from year 3
- ✓ AISC of ~A\$1,301/oz
- ✓ Financing discussions well advanced



ASX: BDC

Disclaimer



This document and all other information (whether in writing or otherwise) which may be made available or part thereof does not:

- Contain all information that investors and their professional advisers would require to make an informed assessment of the following:
 - a) assets and liabilities, financial position and performance, profits and losses and prospects of the Company; and
 - b) rights and liabilities attaching to the Company's securities.
- Constitute, or form part of, any offer to sell or issue, or any solicitation of an offer to purchase or subscribe for any securities nor shall this document, or any part of it, or the fact of its distribution or transmission, form the basis of, or be relied on, in connection with any contract.
- Constitute a promise or representation as to the future. Recipients must make their own investigations and inquiries regarding all assumptions, risks, uncertainties and contingencies which may affect the future operations of the Company's securities.

No representation or warranty, express or implied, is made or given by or on behalf of the Company, its directors and officers or any other person as to the accuracy, completeness or fairness of the information or opinions contained in this document and all other information (whether in writing or otherwise) which may be made available or part thereof or any further information supplied by or on behalf of the Company or in connection with the Company and no responsibility or liability is accepted for any such information or opinions.

Forward Looking Statements

Statements regarding plans with respect to the Company's mineral properties are forward looking statements. This presentation contains forward looking statements. Forward looking statements are often, but not always, identified by the use of words such as "seek", "target", "anticipate", "forecast", "believe", "plan", "estimate", "expect" and "intend" and statements that an event or result "may", "will", "should", "could" or "might" occur or be achieved and other similar expressions. The forward-looking statements are based on current expectations, estimates, forecasts and projections about Bardoc and the industry in which they operate. They do, however, relate to future matters and are subject to various inherent risks and uncertainties. Actual events or results may differ materially from the events or results expressed or implied by any forward-looking statements. The past performance of Bardoc's directors, officers, employees, agents or contractors makes any representation or warranty (either express or implied) as to the accuracy or likelihood of fulfilment of any forward-looking statement, or any events or results expressed or implied in any forward-looking statement, except to the extent required by law. You are cautioned not to place undue reliance on any forward-looking statement. The forward-looking statements in this announcement reflect views held only as at the date of this announcement. The Company refers investors to the Definitive Feasibility Report dated 29th March 2021. There can be no assurance that the Company's plans for development of its mineral properties will proceed as expected. All statements in this document (other than statements of historical fact) are forward looking statements that involve risks and uncertainties. The Company can give no assurance that statements will prove accurate and results and future events could differ materially.

The Company, its directors and officers or any other person:

- Do not accept liability for any loss or damage suffered or incurred by any investor or any other person however caused (including negligence) relating in any way to this document, including (without limitation) the information contained in it, any errors or omissions however caused, or the investor or any other person placing any reliance on this document, its accuracy, completeness, currency or reliability.
- 2. Do not accept any responsible to inform the recipient or any other person of any matter arising or coming to its notice which may affect any matter referred to in this document.
- 3. To the maximum extent permitted by law, expressly disclaimed and excluded any liability of the Company, its directors and officers or any other person to the recipient or to any other person arising out of this document.



Corporate & Project Overview



Poised to Transform into an Australian, Long-life, Gold Producer



- +1Moz gold development project in a Tier-1 jurisdiction
 - 250km² tenement package just 40km north of Kalgoorlie
 - 3.07Moz Resource, 1Moz Reserve
- Targeting +150koz pa of high-grade, high-margin production
 - Nominal 2.1Mtpa gold processing & flotation plant
 - LOM AISC of A\$1,301/oz
 - Pre-production capital ~\$232M (inclusive of ~\$23M contingency)
- Closing in rapidly on development and production
 - Financing discussions well advanced
- Experienced board and management team
 - Strong operations and development experience Pilbara Minerals, Integra Mining, Northern Star, Norton Goldfields, Barrick, Newmont

Bardoc is one of few new +100koz pa Australian gold projects set to come on stream over the next two years.





Corporate Summary



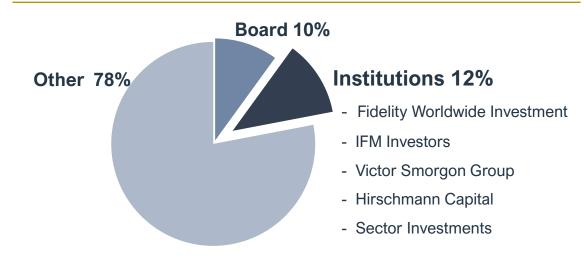
CAPITAL STRUCTURE

Shares	М	1,735
Options	М	9
Performance Rights	М	46.6
Share price (30 th June 2021)	A\$	\$0.069
Market Capitalisation	A\$	\$119.7m
Cash Balance (30th June 2021)	A\$	\$12.88m
Top 50 Shareholders		47.38%

BOARD

Tony Leibowitz	Chairman	30 years of corporate finance, investment banking and broad commercial experience.
John Young	Director	Mr Young is a highly experienced geologist, and co-founder of Pilbara Minerals.
Neil Biddle	Director	Mr Biddle is a geologist with over 30 years' professional and management experience, and cofounder of Pilbara Minerals.
Rowan Johnston	Director	Mining Engineer and experienced executive director, previously Executive Director of Integra Mining.
Peter Buttigieg	Director	Peter is an IT professional and founder and Managing Director of RMS (Aust.) Pty Ltd.

SHAREHOLDER



RESEARCH PARTNERS





^{*}Research available at www.bardocgold.com.au

Experienced Team, Ready to Deliver



Executive Team



Robert Ryan CEO



Andrew Francis
COO



Oliver Mortensen CFO



Russell Hardwick
Company Secretary

Mr Ryan is a mining engineer with in-depth knowledge of the Kalgoorlie after having worked and lived in the region for over 17 years.

Mr Francis is a mining engineer with over 15 years' technical, operational and management experience across a variety of commodities.

Mr Mortensen is a Chartered Accountant with 15 years of experience across public practice, private and public companies, including Thiess, Barrick Gold, BGC Contracting and Newmont.

Mr Hardwick is a Chartered Secretary and Certified Practicing Accountant with 20 years' experience in a variety of private and public companies.

Management Team



Bradley Toms
Exploration Manager



Helen Chernoff
Environmental &
Stakeholder Manager



Mark Roberts
Project Manager

Mr Toms is a geologist with over 30 years of exploration experience which includes 15 years in the North Eastern Goldfields of Western Australia.

Mrs Chernoff has over 17 years' experience in environmental and stakeholder roles throughout the Western Australian Goldfields region.

Mr Roberts is an experienced metallurgist with experience in Feasibility studies, process design and commissioning of new and upgrades for mineral processing plants.

Tier-1 Jurisdiction





Located 40km north of Kalgoorlie



Road, rail and power infrastructure



Residential workforce



Mining-friendly community



Large 3Moz Resource led by cornerstone Aphrodite deposit

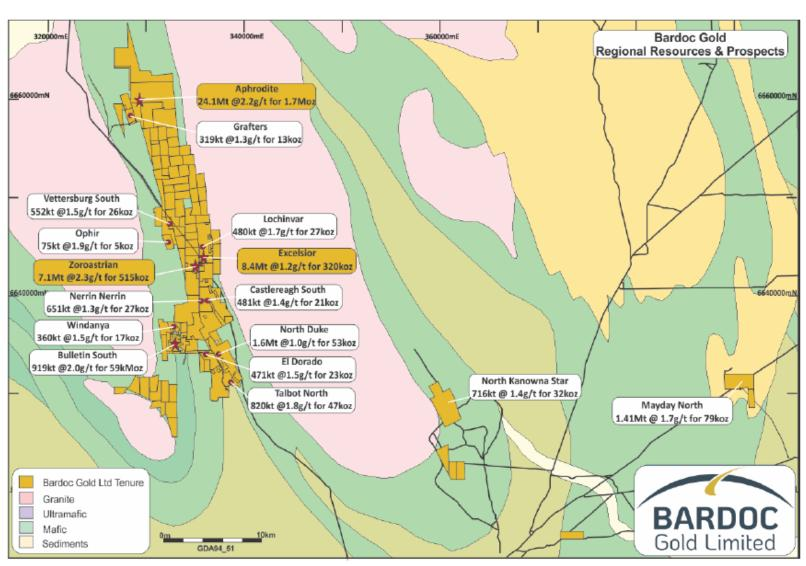


- Aphrodite deposit the high-grade base load of the operation with strong UG & OP extension possibilities
- Optimisation study focused bringing forward and locating the plant at Aphrodite
- Binding Offtake Agreement with MRI Trading AG
 - Estimated 54% of Bardoc's LOM production will be sold as gold concentrate

Bardoc Gold Project Reserves and Resources(1)

Ore Reserves	Tonnes (kt)	Grade (g/t)	Gold (koz)
Probable	15,874	2.0	1,007
Total	15,874	2.0	1,007

Mineral Resources	Tonnes (kt)	Grade (g/t)	Gold (koz)
Measured	152	2.3	11
Indicated	36,338	1.7	2,044
Inferred	18,063	1.8	1,018
Total	54,597	1.8	3,073



⁽¹⁾ Refer Appendix A and B for full details

Aphrodite



LOM Production Target

7.7Mt

Open Pit & Underground

- Multiple Parallel Lodes
- Peak UG production of 110kozpa
- Open at depth, along strike and through additional lodes (Omega, Epsilon, Sigma & Gamma)

530 m Depth

- Drilling indicating that Phi lode extends to >1,100m in strike
- High ounce per vertical metre of >2,000 ovms

LOM Production Target

660koz

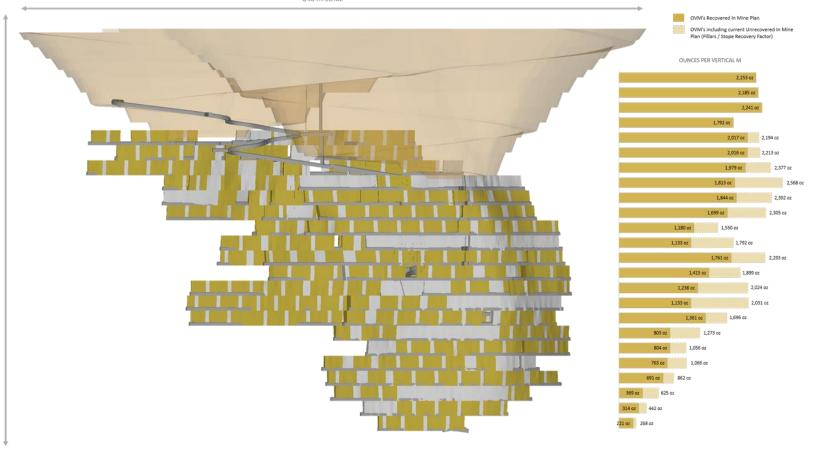
Open Pit & Underground

Life of Project

6.5 Years

Current

840 m Strike



Zoroastrian / Excelsior Complex



LOM Production Target

8.7Mt

Open Pit & Underground

LOM Production Target

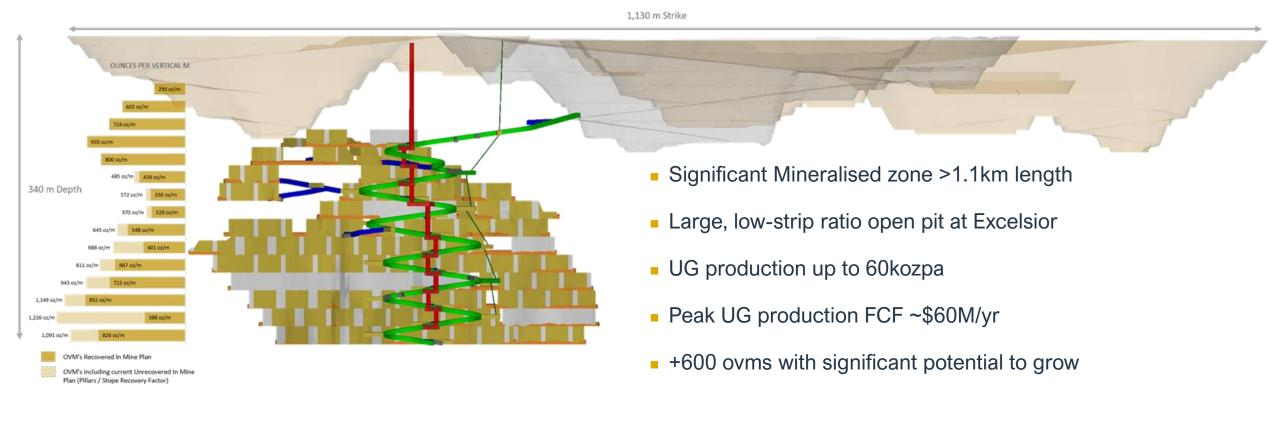
419koz

Open Pit & Underground

Life of Project

8 Years

Current





Optimisation Study



Optimisation Study





A High Margin, Long Life Gold Project



Mine life 9-year, 1.1Moz

Peak production of 151kozpa (Yr 3-6)



Strong FCF: A\$123Mpa*

* During the first 6 years of production





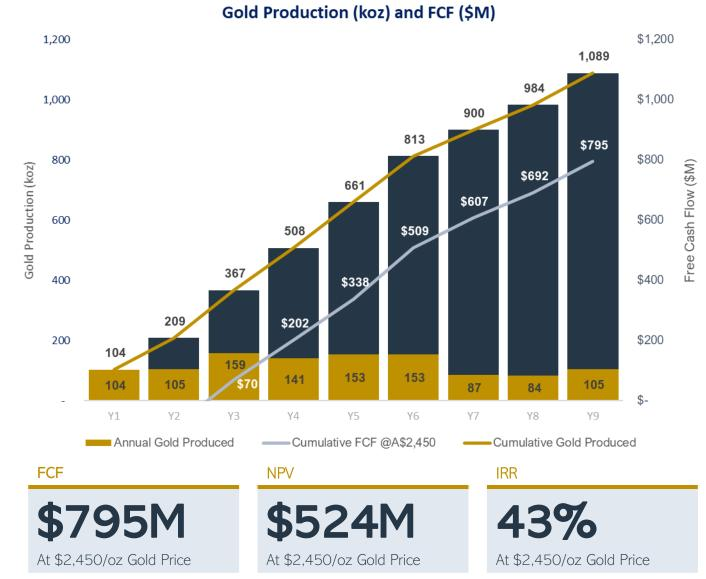
Low AISC: **A\$1,301/oz**



1.1Moz Mine reserves (2g/t) 3Moz Resource (>2Moz indicated)



2.1Mt Production rate



Optimisation Study (cont.)



Assumption Changes



(i) Mine Schedule

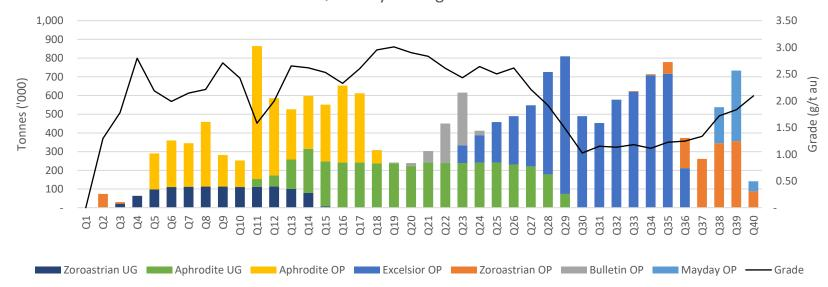
- Streamlined production schedule to bring Aphrodite forward
- Underground mine life extensions provide benefit earlier in the project life



(ii) Plant and Infrastructure

- Relocated Processing Plant and Administration to Aphrodite to align with schedule change
- Flotation Circuit funded at construction de-risking the project

Quarterly Mining Schedule





Optimisation Study (cont.)

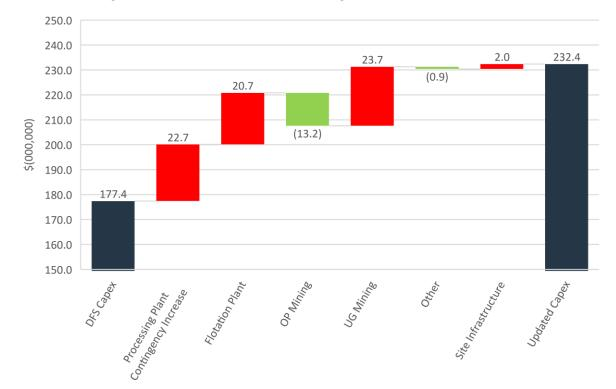




Costs (Opex & Capex)

- All contractor and owner costs have been re-assessed with current market conditions;
- Increased capital costs to align with rising market prices (labour, steel & copper, etc.); with
- Contingency to reflect potential increases in raw materials of \$22.7 million
- Flotation Plant 20.7M Capital brought forward from year 2 in DFS

Updated Pre-Production Capex Reconciliation



Updated Opex Estimates

Item	March 21 DFS Total (A\$/oz)	August 21 Optimisation Total (A\$/oz)	Variance (\$/oz)	Variance (%)
OP Mining	332	347	15	4%
UG Mining	245	260	15	6%
Surface Haulage	31	44	13	42%
Processing	240	257	17	7%
Concentrate	36	40	4	12%
G&A	55	65	10	17%
Royalties	92	100	8	9%
Sustaining Capex	157	188	31	19%
All In Sustaining Costs	1,188	1,301	113	9%

Optimisation Study (cont.)



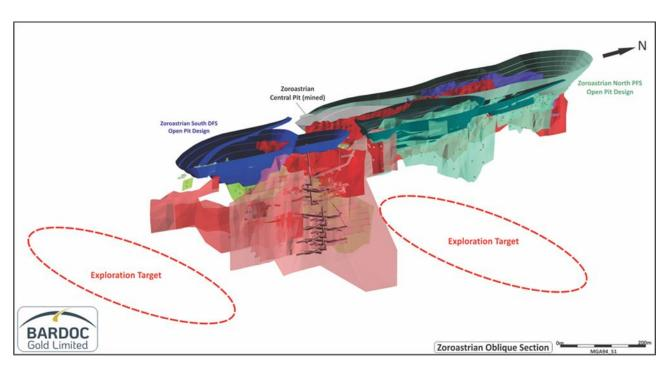
Net Result

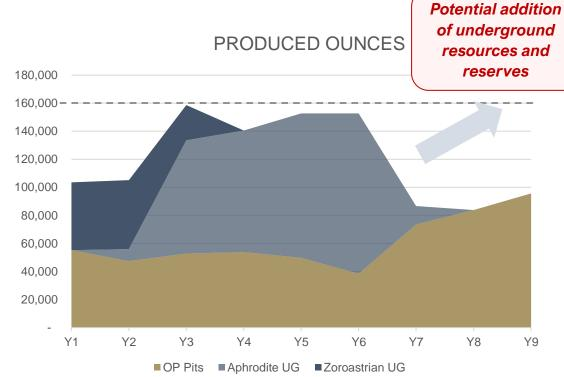
- ✓ Increasing the initial 5 years of gold production;
- Mining higher grades at Aphrodite;
- ✓ Providing earlier repayment of debt;
- ✓ Continue exploration at Zoroastrian to increase JORC Resource ahead of mining;
- Allowing for the highly prospective new underground lodes (Omega, Sigma and Gamma Lodes) at Aphrodite to be considered for inclusion in earlier in the project's life; and
- ✓ Potentially lessening risk to investors and financiers

Item	Unit	March DFS	August Optimisation Study							
	Offic	@ \$2,250/oz	@ \$2,250/oz	@ \$2,350/oz	@ \$2,450/oz	@ \$2,550/oz				
Project Cashflow	A\$M	740	592	693	795	896				
Pre-tax NPV ₆	A\$M	479	374	449	525	599				
Pre-tax IRR	%	41%	33%	38%	43%	47%				

UG Extension Optionality at Aphrodite and Zoroastrian







Additional mine life generates significant economic upside with the UG extension optionality at Aphrodite to be realised earlier in the Project Life post-optimisation



Timeline & Value Proposition



Project Development Timeline

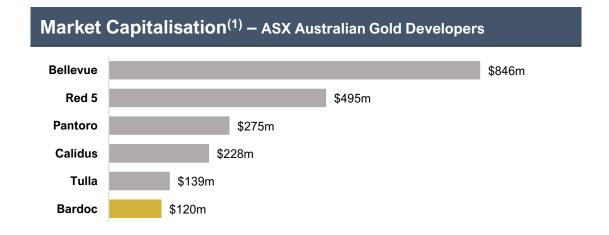


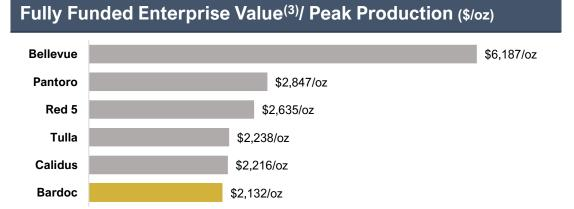
		20	21		20	20	23		
		Sept	Dec	Mar	June	Sept	Dec	Mar	Jun
		Q3	Q4	Q1	Q2	Q3	Q4	Q1	Q2
	Environmental Approval - Zoroastrian		~						
ENVIRONMENTAL PERMITTING	Mining Proposal - Aphrodite		 ~						
	Environmental Approval - Aphrodite								
		ı		Г				Г	
	Lender Engagement								
FINANCING	Due Diligence								
	Credit Approval		 ~						
		<u> </u>		1					
	Site Infrastructure Construction		 ~						
	Open Pit Mining Commencement			~					
CONSTRUCTION & MINING	Processing Construction			 ~					
	Project Commissioning							~	
	Gold Production							 	

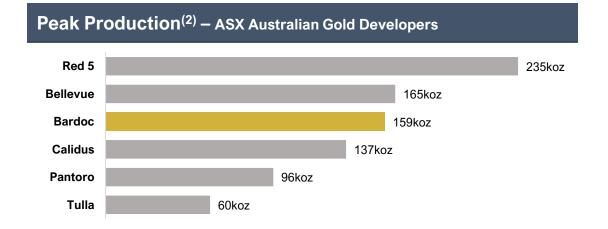
Attractive Value Proposition

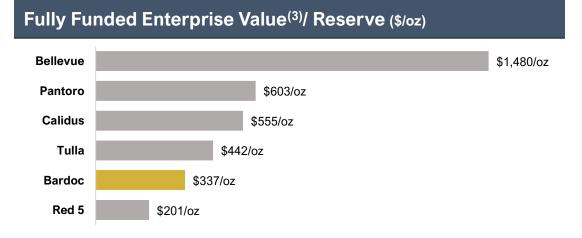


Undemanding Market Capitalisation and valuation multiples relative to ASX Gold Developer Peers









Refer Appendix D for full supporting data

- (1) As at 30 August 2021
- (2) Reported on Attributable basis, sourced from Company Released ASX DFS. Pantoro includes broker consensus estimate for Halls Creek production and Red 5 includes broker consensus estimate for Darlot Production (both FY24E). Calidus includes expansion via Blue Spec Project
- (3) Fully Funded Enterprise Value = Market Capitalisation Cash + Drawn Debt + Remaining Pre-Production Capex

Summary – Key Reasons To Invest





TIER-1 MINING JURISDICTION

Strategic 250km² (and growing) land-holding ~40km north of Kalgoorlie



STRONG ECONOMICS

Low cost per ounce operation, targeting gold production Q1 2023



LARGE AND GROWING RESOURCE BASE

>3Moz Resource with three cornerstone deposits – Aphrodite, Zoroastrian and Excelsior – plus a growth pipeline of greenfields and brownfields projects



>1Moz MINING RESERVE

Significant opportunity to grow Mining Reserve and Resource from exploration



STRONG NEWS-FLOW

Drilling results, permitting, financing, construction



STRONG BOARD AND MANAGEMENT TEAM

Proven explorers, developers and operators, with high-quality technical teams



Appendices



Appendix A: Resource Table



		Cut-Off	MEASURED		D	INDICATED		INFERRED		•	TOTAL	TOTAL RESOURCES		Original ASX	
Deposit	Туре	(g/t Au)	Tonnes (,000t)	Grade (g/t Au)	Ounces (,000oz)	Report Date									
Aphrodite	OP	various	-	-	-	13,458	1.5	666	5,321	1.3	229	18,780	1.5	895	
Aphrodite	UG	1.7	-	-	-	4,156	3.7	497	2,571	3.3	271	6,726	3.6	768	
Aphrodite	TOTAL		-	-	-	17,614	2.1	1,163	7,892	2.0	500	25,506	2.0	1,663	
Zoroastrian	OP	0.3	-	-	-	3,987	1.8	231	1,918	1.5	90	5,904	1.7	321	22/5/18
Zoroastrian	UG	1.6	-	-	-	800	4.7	120	812	3.4	90	1,612	4.0	209	30/9/20
Zoroastrian	TOTAL		-	-	-	4,787	2.3	351	2,730	2.0	180	7,516	2.2	530	
Excelsior	OP	0.3		-	-	9,645	1.0	313	1,685	0.8	41	11,330	1.0	354	
Mayday North	OP	0.5	-	-	-	1,303	1.6	66	431	1.2	17	1,778	1.5	83	30/9/20
Talbot North	OP	0.4	-	-	-	698	1.8	40	123	1.8	7	820	1.8	47	30/9/19
Bulletin South	OP	0.4	152	2.2	11	546	2.1	36	150	2.1	10	849	2.1	57	30/9/19
Duke North	OP	0.4	-	-	-	851	1.0	28	795	1.0	25	1,646	1.0	53	30/9/19
Lochinvar	OP	0.4	-	-	-	423	1.8	24	57	1.6	3	480	1.7	27	19/2/14
El Dorado	OP	0.5	-	-	-	203	1.4	9	383	1.5	18	586	1.5	28	
El Dorado	UG	2.0	-	-	-	-	-	-	51	6.5	11	51	6.5	11	
El Dorado	TOTAL		-	-	-	203	1.4	9	434	2.1	29	637	1.9	39	30/9/20
North Kanowna Star	OP	0.5	-	-	-	157	1.6	8	559	1.3	24	716	1.4	32	9/9/19
South Castlereagh	OP	0.5	-	-	-	111	1.6	6	369	1.3	15	481	1.4	21	30/9/19
Mulwarrie	OP	0.5	-	-	-	-	-	-	881	2.8	79	881	2.8	79	13/11/1
Nerrin Nerrin	OP	0.5	-	-	-	-	-	-	651	1.3	26	651	1.3	26	30/9/19
Vettersburg South	OP	0.6	-	-	-	-	-	-	552	1.5	26	552	1.5	26	11/12/1
Windanya	OP	0.6	-	-	-	-	-	-	360	1.5	17	360	1.5	17	11/12/1
Grafters	OP	0.5	-	-	-	-	-	-	319	1.3	14	319	1.3	14	30/9/19
Ophir	OP	0.6	-	-	-		-	-	75	1.9	5	75	1.9	5	11/12/1

Appendix B: Reserve Table



		PROBABLE		TOTAL					
PROJECT	Tonnes	Grade	Gold	Tonnes	Grade	Gold			
	(kt)	(g/t)	(koz)	(kt)	(g/t)	(koz)			
Excelsior OP	5,690	1.11	203	5,690	1.1	203			
Zoroastrian North OP	365	2.10	25	365	2.1	25			
Zoroastrian Central OP	276	1.78	16	276	1.8	16			
Zoroastrian South OP	417	1.80	24	417	1.8	24			
Bulletin South OP	561	1.95	35	561	2.0	35			
Aphrodite Stage 1 OP	1,050	1.82	61	1,050	1.8	61			
Aphrodite Stage 2 OP	2,916	1.80	168	2,916	1.8	168			
Mayday OP	622	1.62	32	622	1.6	32			
Zoroastrian UG	839	3.63	98	839	3.6	98			
Aphrodite UG	3,139	3.41	344	3,139	3.4	344			
TOTAL	15,874	2.0	1,007	15,874	2.0	1,007			

Appendix C: Environmental, Social & Governance





Corporate Governance

- Reporting against select United Nations Sustainable Development Goals
- Provides a platform for our stakeholders to understand our business model and what differentiates us from our competitors



Community and Social

- Positively contribute to the community
- Understanding our stakeholders interests and influence in our activities




Indigenous Stakeholders

 Commitment to establish and maintain positive, long term relationships with traditional land owners.



Our People

 Our people are our priority and the driving force underpinning our decisions



Appendix D: Developer Comparable Data



Ticker Com	Company	Market Capitalisation ⁽¹⁾	Cash ⁽²⁾	Drawn Debt ⁽²⁾	Remaining Pre-Production Capex ⁽³⁾	Fully Funded Enterprise Value ⁽⁴⁾	Peak Production (FY24E) ⁽⁵⁾	Mineral Reserves ⁽⁶⁾	Mineral Resources ⁽⁶⁾	EV / Production	EV / Reserves	EV / Resources		
		\$M	\$M	\$M	\$M	\$M	koz pa	koz Au	koz Au	\$/oz	\$/oz	\$/oz		
ASX Listed	SX Listed Australian Producers and Developers													
BGL	Bellevue	846.0	94.1	Nil	269.0	1020.9	165.0	690	3,000	6,187	1,480	340		
PNR	Pantoro	274.8	47.4	Nil	44.5	271.9	95.5	451	2,460	2,847	603	111		
RED	Red 5	494.8	21.4	Nil	145.8	619.2	235.0	3,075	6,101	2,635	201	101		
TUL	Tulla	138.6	50.0	Nil	44.5	133.2	59.5	301	2,121	2,238	442	63		
CAI	Calidus	228.0	27.3	25.0	78.0	303.7	137.0	547	1,714	2,216	555	177		
BDC	Bardoc	119.7	12.9	Nil	232.2	339.0	159.0	1,007	3,031	2,132	337	112		
Average										3,043	603	151		

- (1) Source: FactSet, as at 30 August 2021, on a fully diluted basis
- (2) Source: Latest available ASX quarterly, reported as at 30 June 2021
- (3) Source: Company released DFS where development yet to begin, latest ASX quarterly where project development is underway
- (4) Fully Funded Enterprise Value = Market Capitalisation Cash + Drawn Debt + Remaining Pre-Production Capex
- (5) Source: Company Released ASX DFS. Reported on Attributable basis. Pantoro includes broker consensus estimate for Halls Creek production and Red 5 includes broker consensus estimate for Darlot Production (both FY24E). Calidus includes expansion via Blue Spec
- (6) Source: Latest available company Mineral Reserves & Resources Statement, reported on an attributable basis

Competent Person's Statement



Exploration Results

Information in this presentation that relates to exploration results and exploration targets is based on information compiled by Mr. Bradley Toms who is the Exploration Manager of Bardoc Gold Limited. Mr. Toms is a Member of The Australian Institute of Geoscientists and has sufficient experience which is relevant to the style of mineralisation and type of deposit under consideration and to the activity that he is undertaking, to qualify as Competent Person as defined in the 2012 Edition of the "Australasian Code for Reporting of Exploration Results, Mineral Resources and Ore Reserves". Mr. Toms consents to the inclusion in the document of the information in the form and context in which it appears. Mr Toms has declared that he holds Shares and Performance Rights in Bardoc Gold Limited.

Mineral Resources

The Company confirms it is not aware of any new information or data that materially affects the information included in the 29th March 2021 Bardoc DFS Announcement which included an updated Resource Estimate and that all material assumptions and technical parameters underpinning the estimate continue to apply and have not materially changed when referring to its Resource Estimate.

Ore Reserves – Open Pit & Underground

The information referred to in this presentation has been extracted from the Definitive Feasibility Report and Ore Reserve Statement dated 29th March 2021 and available to view on www.bardocgold.com.au. The Company confirms that it is not aware of any new information or data that materially affects the information included in the Ore Reserves Statement and that all material assumptions and technical parameters underpinning the estimates in the Ore Reserves Statement continue to apply and have not materially changed. The Company confirms that the form and context in which the Competent Person's findings presented have not been materially modified from the Ore Reserves Statement.

Approval for Release



Approved for release by the CEO

For further information contact:

INVESTORS: MEDIA:

Robert Ryan Bardoc Gold Limited Nicholas Read Corporate

Telephone: (08) 6215 0090 Telephone: 0419 929 046

Email: <u>admin@bardocgold.com.au</u> Email: <u>info@readcorporate.com.au</u>

