

Cautionary Statement

This presentation and related conference call contain, in addition to historical information, forward-looking statements including statements related to the Company's ability to manage its business and liquidity during and after the COVID-19 pandemic, the impact of the COVID-19 pandemic on the Company's results of operations, including net revenues, earnings and cash flows, the Company's ability to reduce costs and capital spending in response to the COVID-19 pandemic if needed, the Company's balance sheet, liquidity and inventory position throughout and following the COVID-19 pandemic, the Company's prospects for financial performance, growth and achievement of its long-term growth algorithm following the COVID-19 pandemic, future dividends and share repurchases.

This presentation may also contain forward-looking information (as defined in the U.S. Private Securities Litigation Reform Act of 1995) that involve risks and uncertainties, including those concerning the Company's and Cerro Verde's costs and expenses, results of exploration, the continued improving efficiency of operations, prevailing market prices of gold, silver, copper and other metals mined, the success of joint ventures, estimates of future explorations, development and production, subsidiaries' plans for capital expenditures, estimates of reserves and Peruvian political, economic, social and legal developments. These forward-looking statements reflect the Company's view with respect to the Company's and Cerro Verde's future financial performance. Actual results could differ materially from those projected in the forward-looking statements as a result of a variety of factors discussed elsewhere in this Press Release.

1. Peruvian Mining Industry

- 2. Investment Thesis
- 3. ESG Corporate Strategy
- 4. Operations
- 5. Financial Highlights
- 6. Projects
- 7. 2022 Highlights

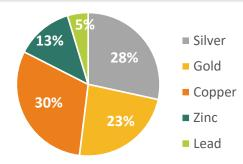
Peruvian Mining Industry

Peru's Leading Diversified Mining Company

- 100% based in Peru, highly recognized mining jurisdiction
- 68 years working for our country's social and economic development
- Presence in 8 different regions across Peru
- **US\$ 800 million** in leverage on private-public investment in local infrastructure (in the last 10-years)
- Focus on organic growth: major holder of mining rights in Peru



Diversified portfolio by metal (1)



Partner of choice

The largest Peruvian copper producer: "Cerro Verde"



Listed on:



US\$ 2.8 Bn

Market Capitalization (2)

International Certifications

ISO 9001 (Quality)
ISO 13001 (Environment) &
OHSAS 18001 (Health and Safety)







⁽¹⁾ By revenue as of December 21, 2021(2) Source: Bloomberg as of April 1, 2022

1. Peruvian Mining Industry

- 2. Investment Thesis
- 3. ESG Corporate Strategy
- 4. Operations
- 5. Financial Highlights
- 6. Projects
- 7. 2022 Highlights

Buenaventura - Investment Thesis

100% Based in Peru

• Extensively mineralized country with a long mining tradition.

Diversified Portfolio

• Commodities (gold, silver, copper, zinc and lead) and number of assets (10 mining operations).

Long Term Business Plan

- 1st driver of value: Portfolio of operations Brownfield Exploration.
- 2nd driver of value: Portfolio of projects: organic growth with a disciplined capital allocation.
- 3rd driver of value: Partner of choice in Peru.

Responsible Mining Practices

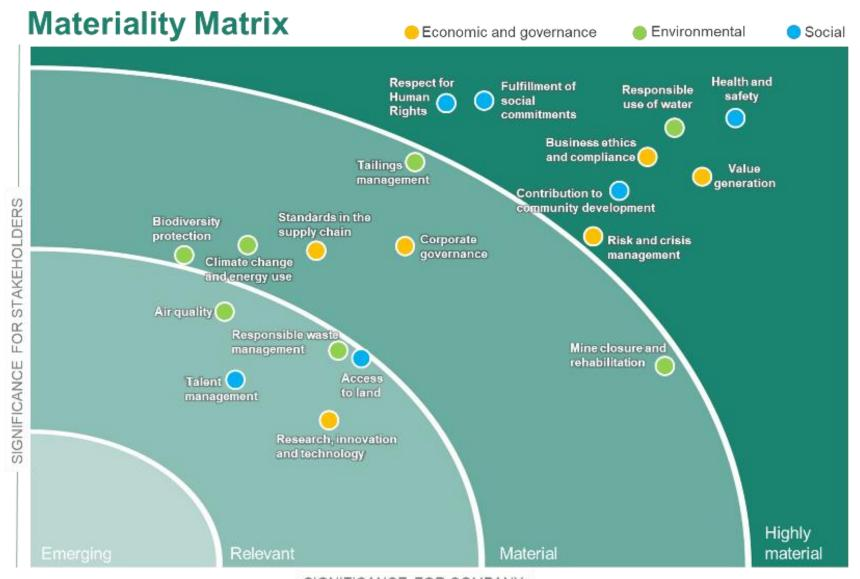
Continuously implementing best practices.

- 1. Peruvian Mining Industry
- 2. Investment Thesis

3. ESG Corporate Strategy

- 4. Operations
- 5. Financial Highlights
- 6. Projects
- 7. 2022 Highlights

ESG Corporate Strategy



ESG Corporate Strategy



Environment

Responsible use of water:

98% OP and **83%** UG water recirculated

CDA and MAC tailings design and management standards

Mine closure and rehabilitation

- Technosoles innovation Project MLZ
- Forestation

Climate change and energy use

74% of renewable energy

2022 Focus: measure Carbon

footprint & Design climate change strategy



Social

Health and safety

Our priority is to take care of workers' health

92% Fulfillment of social commitments

Human Rights

- 2021: New Policy
- 2022: Due Diligence.

Contribution to community development

- >\$10 M for infrastructure projects
- \$ 120 M in local purchases
- 64% of local workers
- \$ 15 M in sales of local producers



Governance

Value generation

- Optimize EBITDA
- 2022: San Gabriel and Yumpag construction

Business ethics and compliance

- Code of ethics and good conduct
- Charitable contributions policy
- Anti-bribery policy

Standards in the supply chain

2021: New Policy

Corporate governance

- Corporate governance good practices.
- Dividends Policy
- Corporate governance committee

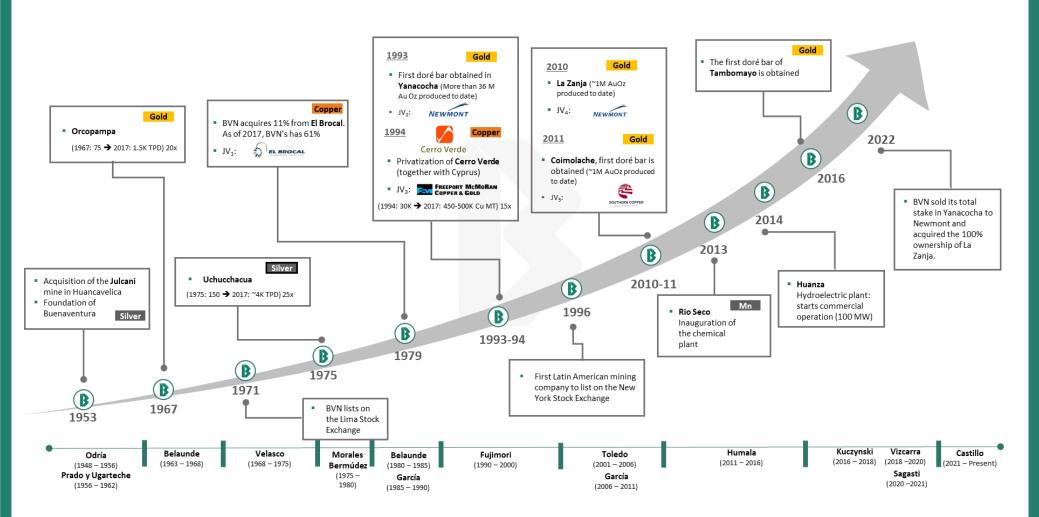
- 1. Peruvian Mining Industry
- 2. Investment Thesis
- 3. ESG Corporate Strategy

4. Operations

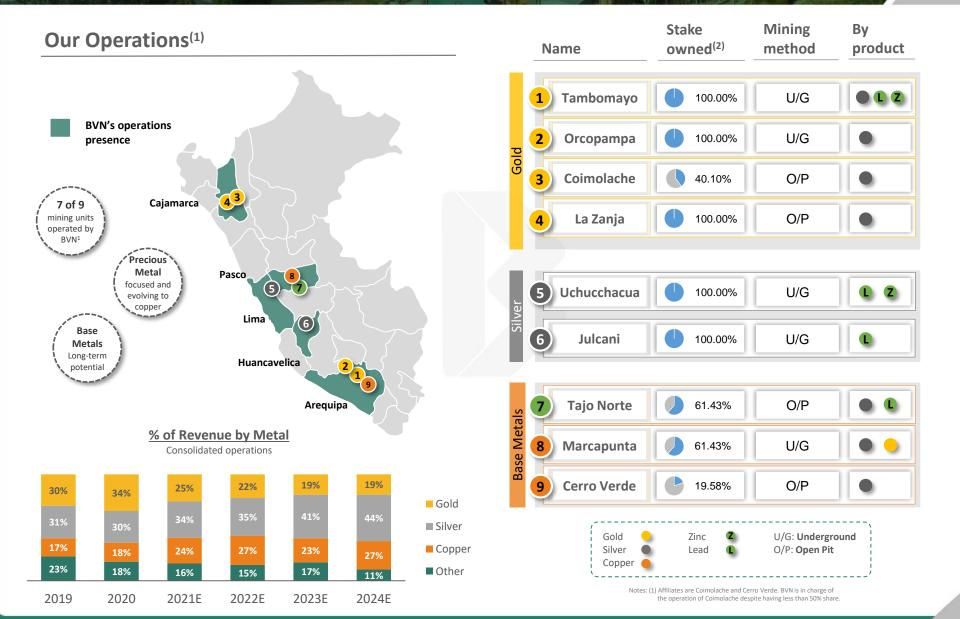
- 5. Financial Highlights
- 6. Projects
- 7. 2022 Highlights

BVN: Unparalleled track record

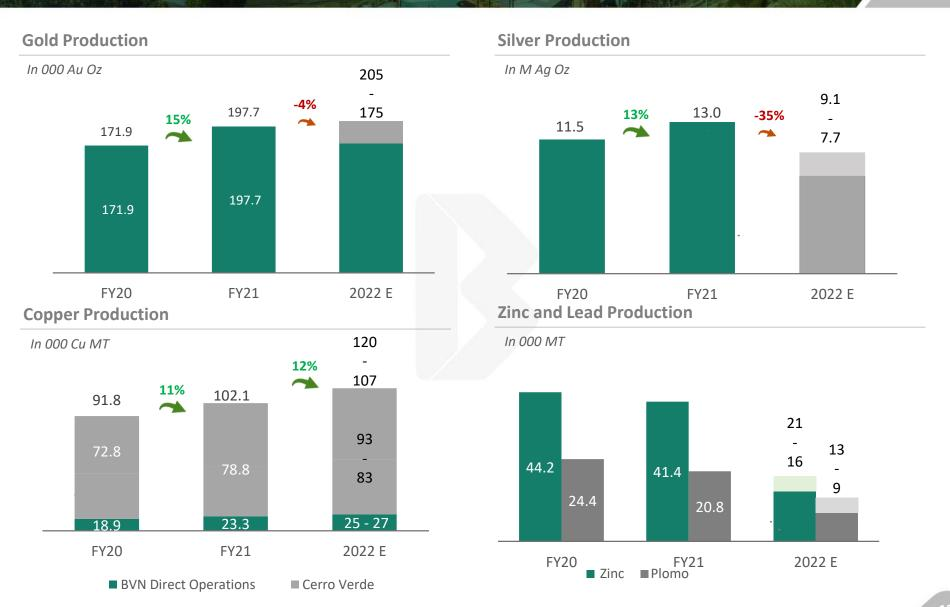
Buenaventura has over 68 years of experience in the Peruvian mining industry as well as joint ventures with other world class companies



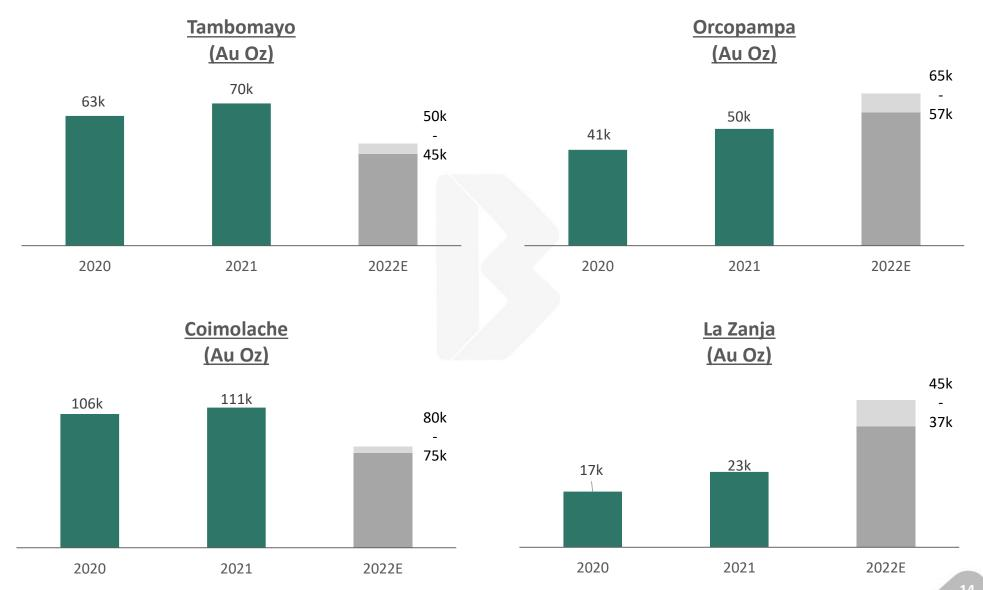
Our Portfolio of Operations



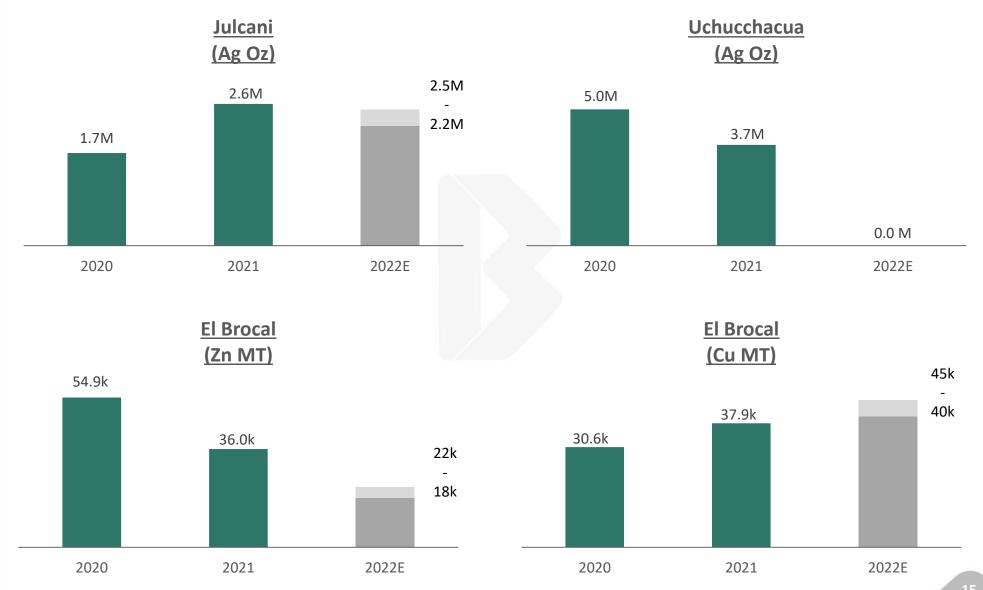
2020 - 2021 Production and 2022 Guidance



2020 - 2021 Production and 2022 Guidance



2020 - 2021 Production and 2022 Guidance



- 1. Peruvian Mining Industry
- 2. Investment Thesis
- 3. ESG Corporate Strategy
- 4. Operations
- 5. Financial Highlights
- 6. Projects
- 7. 2022 Highlights

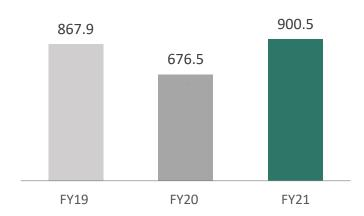
4Q21 Financial Highlights

- 4Q21 EBITDA from direct operations reached US\$ 62.8 million, compared to US\$ 59.1 million reported in 4Q20. **FY21 EBITDA from** direct operations reached **US\$ 204.4 million**; a 39% increase of as compared to US\$ 147.4 million for the FY20.
- 4Q21 EBITDA including associated companies reached US\$ 210.2 million, compared to US\$ 171.7 million in 4Q20. FY21 EBITDA including associates reached US\$ 719.0 million; a significant increase as compared to US\$ 403.0 million for the FY20.
- Aligned with the **Company's strategy to focus primarily on exploration**, 4Q21 exploration at operating units increased to US\$ 15.5 million, compared to US\$ 12.0 million in 4Q20. **FY21 exploration at operating units** increased to **US\$ 56.4 million**, compared to US\$ 28.0 million in FY20.
- 4Q21 capital expenditures were US\$ 32.2 million, compared to US\$ 38.0 million for the same period in 2020. FY21 capital expenditures reached US\$ 90.7 million, compared to US\$ 73.2 million in FY20. The FY21 capital expenditure mainly driven by growth capex at San Gabriel (US\$ 13.9 M), sustaining capex of Yumpag (US\$ 10.2M) and El Brocal (US\$ 19.5M).
- Cost Applicable to Sales (CAS) for the FY21 reflects a **US\$ 67.7 million** impact due to **COVID-19-related expenses** compared to the US\$ 30.5 million reported in FY20. Buenaventura plans to **significantly reduce this expenses** by **updating its COVID-19 protocols** aligned with the increase of vaccinated workforce.
- Buenaventura's cash position reached **US\$ 377.0 million** as of December 31, 2021, mainly due to **US\$ 137 millions** of dividends received from Cerro Verde in FY21.

Financial Highlights

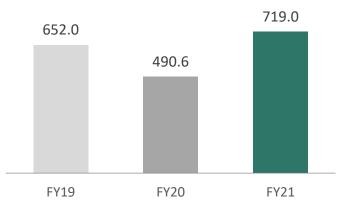
Total revenues

In US\$ millions



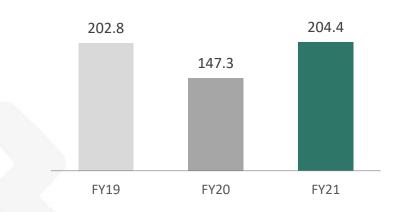
EBITDA including associates

In US\$ millions



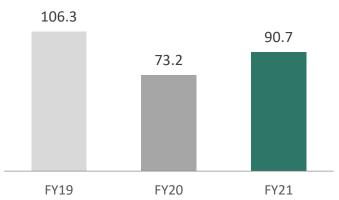
EBITDA direct operations

In US\$ millions



CAPEX (1)

In US\$ millions

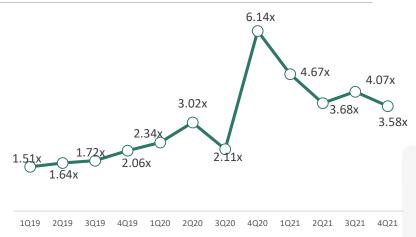


Notes:

(1) Consolidated Capex includes 100% BVN, 100% La Zanja and 100% El Brocal.

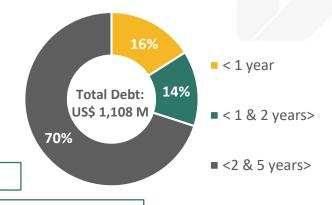
Financial Highlights

Net Debt / EBITDA (1)



*Considers US\$ 542 M related to SUNAT's claim since 4Q20.

Debt Profile (as of December 2021) (2) (3)



Cash position as of December 2021: US\$ 377 M

Average maturity: 3.2 years

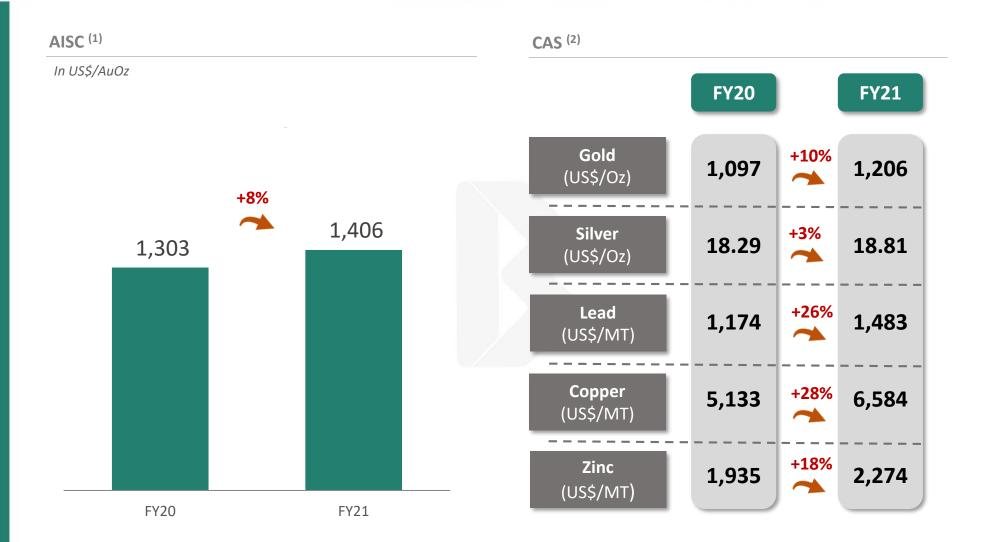
Bond Issuance

Conditions	Description
Issuance Amount	US\$ 550 M / 5NC2
Date to Maturity	July 23, 2026
Ranking	Senior unsecured
Global Leaders	BBVA & BofA
Bookrunners	BTG Pactual, Credicorp Capital, Itau, Santander
Yield Rate	5.7% annual
Coupon Rate	5.5% annual
Listing	Singapore Exchange Securities Trading Limited ("SGX-ST")
Rating	Moody's FitchRatings BB

Use of Proceeds

 Prepayment of SUNAT's claim approximately US\$ 542M (including interests and penalties)

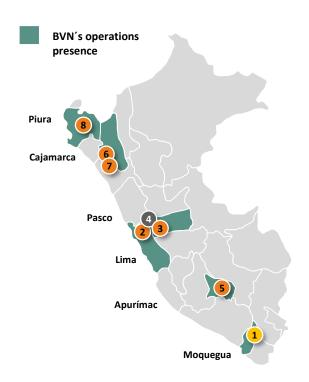
Financial Highlights



- 1. Peruvian Mining Industry
- 2. Investment Thesis
- 3. ESG Corporate Strategy
- 4. Operations
- 5. Financial Highlights
- 6. Projects
- 7. 2022 Highlights

Pipeline of Projects – Update


Our Projects



Development Level



To implement a **disciplined** process and **increase value** through our diversified portfolio of projects



Focus on optimized capital allocation

Disciplined process

Focus on implementing project management best practices

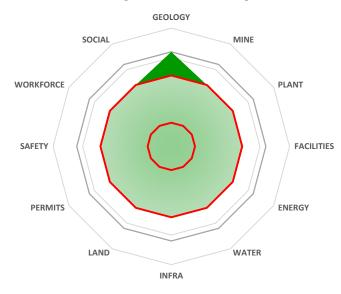
Nottes: (1) Chacua 10y includes Yumpaq

Greenfield Projects – San Gabriel (Au)

Feasibility - Optimized Plant Layout



Project maturity



Highlights

- We received the Government of Peru's approval of all required permits, enabling us to commence construction, development and exploitation immediately.
- Finished "Consulta Previa" in both communities, construction permits expected by the end of 2Q22 followed by the full funding decision.
- Working with Ausenco to finish Construction Management agreement by the end of 1Q22

Technical Assumptions

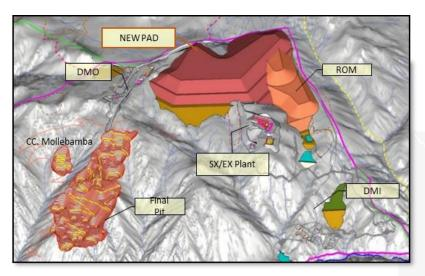
- Processing Plant: 3 ktpd (cyanidation)
- Estimated Annual Production: 120k 150k Oz Au.

Financial Estimates

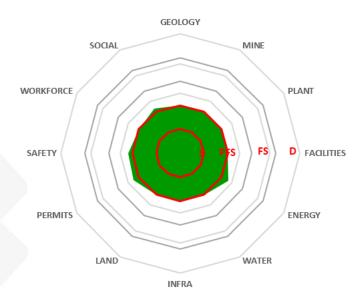
- Estimated initial CAPEX: US\$ 370 430 M.
- Estimated EBITDA: US\$ 110 150 M

Greenfield Projects - Trapiche (Cu)

Progress



Project Maturity



Highlights

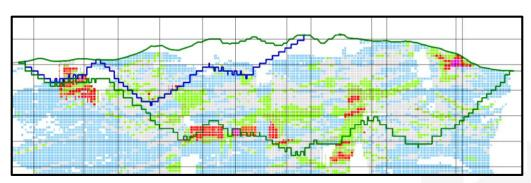
- Completed one of two EIA workshops in the field, missing one to be held by the end of 1Q22
- Cooperation agreements with 4 out of 5 communities on its final stages.
- Finished up-date report on power-line land access with favorable results.

Technical Assumptions

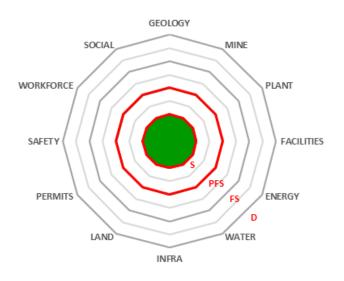
- Processing Plant: 45-65 k tpd (heap leaching + SX-EW)
- Estimated Annual Production: 50 70 k MT Cu.

Greenfield Projects – Tantahuatay's Sulfides 20k (Cu)

Long section



Project Maturity



Highlights

- Approved viability stage with Coimolache's board.
- Finished 2021's In-fill drilling program confirming high grade zone.

- 1. Peruvian Mining Industry
- 2. Investment Thesis
- 3. ESG Corporate Strategy
- 4. Operations
- 5. Financial Highlights
- 6. Projects
- 7. 2022 Highlights

2022 Highlights

- Aligned with Buenaventura's commitment with its shareholders, the Board has proposed a **dividend payment** of **US\$ 0.073** per share/ADS.
- 2. The company expects a **total CAPEX** between **US\$ 190 210** million during **2022**. The sustaining capex will reach US\$ 90 100 millions and the growth capex mainly driven by San Gabriel will be around US\$ 100 110 millions.
- The Company's portfolio of Greenfield projects continued progressing well during the quarter. **San Gabriel (Au)** project **concluded the "Prior Consultation" processes** in both direct influenced communities (Corire and Oyo-Oyo). **Construction permits expected by 2Q22** followed by the full funding decision.
- Yumpag (Ag) project, which will add close to 30 MOz-Ag to Uchucchacua LOM, keeps progressing according to plan with the EIA and detail engineering for construction permit. Exploration of **Tomasa** vein continues with positive results which will contribute another 30 MOz-Ag to the Reserves. This will allow the Company to **increase silver production** beginning of 2024 on top of Uchucchacua once the latter resumes operations.
- Buenaventura sold its total stake in Yanacocha for US\$ 300 million and contingent payments of up to US\$ 100 million tied to future increases in metal prices. Additionally, Newmont transferred its ownership interest in the La Zanja joint venture to Buenaventura in exchange for royalties on any future production and also contributed \$45 million to cover future closure costs.
- The net proceeds of the Yanacocha sale, in combination with the dividends received from Cerro Verde during 4Q21 will allow

 Buenaventura to fully pre-pay the US\$ 275 million of the syndicated loan and partially fund the San Gabriel project. This decision is aligned with Buenaventura's commitment to deleverage the company and improve its balance sheet.
- Buenaventura finished the ESG Materiality Assessment as a roadmap to its sustainability strategy. During 2022, BVN will focus in measuring KPI such as carbon emissions, water footprint, human rights due diligence, among others.

