

Delivering a competitive PGM portfolio

Acquisition of North American Palladium



Disclaimer



NOT FOR RELEASE, PUBLICATION OR DISTRIBUTION IN WHOLE OR IN PART IN, INTO OR FROM ANY JURISDICTION WHERE TO DO SO WOULD CONSTITUTE A VIOLATION OF THE RELEVANT LAWS OR REGULATIONS OF THAT JURISDICTION.

This presentation (including any oral briefing and any question-and-answer in connection with it) relates to the proposed acquisition (the "Transaction") by Impala Platinum Holdings Limited ("Implats") of 100% of the outstanding shares in North American Palladium Limited ("NAP"). The information set out in this presentation is not intended to form the basis of any contract. By attending (whether in person, by telephone or webcast) this presentation slides, you agree to the conditions set out below. You should conduct your own independent analysis of Implats, NAP and the Transaction, including consulting your own independent advisers in order to make an independent determination of the suitability, merits and consequences of the Transaction.

This presentation includes only summary information and does not purport to be comprehensive. None of Implats, NAP or their respective shareholders, subsidiaries, affiliates, associates, or their respective directors, officers, partners, employees, agents, representatives and advisers (the "Relevant Parties") makes any representation or warranty, express or implied, as to the accuracy or completeness of the information contained in this presentation, or otherwise made available, nor as to the reasonableness of any assumption contained herein or therein, and any liability therefor (including in respect of direct, indirect, consequential loss or damage) is expressly disclaimed. Nothing contained herein or therein is, or shall be relied upon as, a promise or representation, whether as to the past or the future and no reliance, in whole or in part, should be placed on the fairness, accuracy, completeness or correctness of the information contained herein or therein. Further, nothing in this presentation should be construed as constituting legal, business, tax or financial advice, and it is not intended to form the basis of any investment decision. None of Implats, NAP nor any of the Relevant Parties has independently verified the material in this presentation.

This presentation is prepared for general information purposes and is not intended to constitute a recommendation to buy, a solicitation of an offer to sell shares or securities in Implats, NAP or any other entity, nor shall there be any sale of securities in any jurisdiction in which such offer, solicitation or sale would be unlawful prior to registration or qualification under the securities laws of any such jurisdiction.

Terms defined in the announcement of the Transaction dated [1 October] 2019 shall have the same meaning when used in this notice.

FORWARD LOOKING STATEMENTS

This presentation contains "forward-looking statements" within the meaning of the securities laws of certain jurisdictions, including (but not limited to) forward-looking statements with respect to the financial condition, results of operations and businesses of Implats, NAP and their respective subsidiaries, and certain plans and objectives of Implats with respect to the Transaction. All statements of historical fact are forward-looking statements. Forward-looking statements are prospective in nature and are not based on historical facts, but rather on current expectations and projections of the management of Implats and/or NAP (as applicable) about future events, and are therefore subject to risks and uncertainties which could cause actual results to differ materially from the future results expressed or implied by the forward-looking statements.

The forward-looking statements contained in this presentation include statements relating to the expected effects of the Transaction on Implats and NAP, the expected timing and scope of the Transaction and other statements other than historical facts. Often, but not always, forward-looking statements can be identified by the use of forward-looking words such as "plans", "expects" or "does not expect", "is subject to", "budget", "scheduled", "estimates", "forecasts", "intends", "anticipates" or "does not anticipate", or "believes", or variations of such words and phrases or statements that certain actions, events or results "may", "could", "would", "might" or "will" be taken, occur or be achieved. Although Implats believes that the expectations reflected in such forward-looking statements are reasonable, no assurance can be given that such expectations will prove to be correct. Accordingly, results may differ materially from those expressed or implied by such forward-looking statements as a result of, among other factors: changes in economic and market conditions; success of business and operating initiatives; changes in the applicable regulatory environment and other government actions; the impact of foreign exchange rates; fluctuations in metal prices; levels of global platinum demand and the capacity for growth in the platinum industry; the satisfaction of the conditions precedent to the Transaction; the ability to realise the anticipated benefits and synergies of the Transaction; in the event of any change of control provisions in agreements to which Implats or NAP is a party that might be triggered by the Transaction; and the success of Implats and NAP in managing the risks involved in the foregoing. Other unknown or unpredictable factors could cause actual results to differ materially from those in the forward-looking statements. Any forward-looking statements should therefore be construed in the light of such factors.

None of Implats, NAP nor any of the Relevant Parties provides any representation, assurance or guarantee that the occurrence of the events expressed or implied in any forward-looking statements in this presentation will actually occur. You are cautioned not to place undue reliance on these forward-looking statements.

Each forward-looking statement speaks only as of the date of this presentation. None of Implats, NAP nor any of the Relevant Parties undertake any obligation to publicly update or revise any forward-looking statement as a result of new information, future events or otherwise, except to the extent legally required. All forward-looking statements contained in this presentation are expressly qualified in their entirety by the cautionary statements contained or referred to in this disclaimer.

NO FORECASTS. ESTIMATES OR ASSET VALUATIONS

No statement in this presentation (including any statement of estimated synergies or costs savings) is intended as a profit forecast or estimate for any period. No statement in this presentation should be interpreted to mean that earnings or earnings per Implats share or per NAP share for the current or future financial years would necessarily match or exceed the historical published earnings per Implats share or per NAP share. No statement in this presentation constitutes an asset valuation.


FURTHER INFORMATION

Further details regarding the Transaction will be provided in NAP's management proxy circular for the special meeting of shareholders and in the Arrangement Agreement which are available on SEDAR at www.sedar.com.

Contents



Executive summary



Transaction overview




North American Palladium



Transaction rationale



Transaction funding





Strategic focus on repositioning the business



Implats' strategy prioritises value over volume in a zero harm environment to position the Group to deliver sustainable outcomes and benefit for all stakeholders

The Group is reducing exposure to high-cost, deep-level conventional mining and repositioning the business as a high-value, sustainable, profitable and competitive PGM producer

Strategic objectives

Reposition
Implats to the
lower half of the
cost curve



Enhance the competiveness of our portfolio



Optimise balance sheet and capital allocation



Protect and strengthen our licence to operate



The acquisition of North American Palladium progresses delivery against these key pillars

Acquisition of North American Palladium





Co-operative and positive relationship since 2017 centred on exploration joint venture on Sunday Lake Project

Withdrawal from sales process in 2018 to focus on the operational and financial challenges of implementing the Impala Rustenburg restructuring

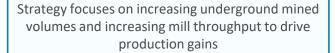
Recent significant strengthening of balance sheet on the back of higher PGM pricing and good operational performance

Due diligence revisited in 2019 given the more supportive environment for a transaction



An established PGM producer in an attractive mining jurisdiction

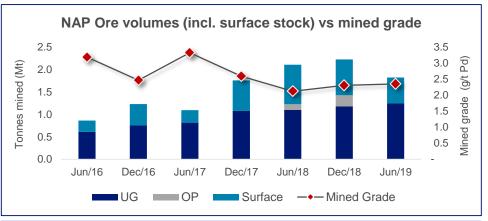
NAP is listed on the TSX in Toronto

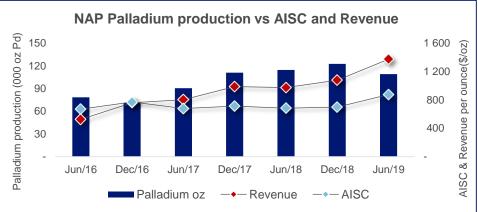


Reliable operational performance since 2017 resulting in increased total ore recovery and production rates, lowered operating costs, and improved geotechnical ground conditions

NAP is set to become one of Canada's largest and lowest cost underground metal mines

Significant development and exploration upside







2013

2014

2015

Option gareement between Implats and NAP on the Sunday Lake Project

2017

2018

Confirmatory due diligence and transaction negotiations

Test treatment of NAP concentrates by IRS

Implats participates in NAP's sales process, but withdraws due to internal operational and financial challenges

Acquisition of NAP accelerates delivery of strategic objectives





Reposition Implats to the lower half of the cost curve

SAFETY PERFORMANCE

Operated for over 12 months with **zero** lost-time injury

OPERATIONAL PERFORMANCE

700 employees

Mined volumes: 4mt 6E PGM: 262koz

Palladium: 232koz

COST PERFORMANCE

AISC per palladium ounce of US\$781/oz
Cash cost of ZAR8,550/oz 6E

NET SALES REVENUE

Achieved revenue: US\$1,216/oz palladium

R18,272/oz 6E



Enhance the competitiveness of the portfolio

Increases exposure to mechanised assets

Palladium-rich orebody improves commodity mix to more closely match current and forecast 3E PGM demand

Increase exposure to the global palladium supply and pricing without supply expansion

Expand resource inventory with potential to add to life-of-mine and improve grade

Potential for **IRS** to optimise capacity utilisation by treating NAP's high-grade PGM concentrates without limiting IRS optionality



Optimise balance sheet and capital allocation

Detailed **due diligence** to confirm management plans

Free cashflow and Net Asset Value accretive

Low cost with ability to generate free cash flow in excess of both capital expenditure requirements and debt servicing

Funded in prudent manner to enhance shareholder returns



Protect and strengthen license to operate

World class safety

Geographic diversification and footprint for potential growth in North America

A stable and attractive mining jurisdiction

Impeccable environmental track record and reporting

Well established management team

Focus on relationships with communities





Transaction summary



Transaction	 Implats to acquire 100% of the shares outstanding of NAP via a Plan of Arrangement Transaction value of C\$1,008 million/ US\$758 million and enterprise value of C\$942 million/ US\$708 million¹
Offer price and consideration	 Blended offer price of C\$16.77 in cash Offer price of C\$16.00 per NAP share to Brookfield (81% shareholder) Offer price of C\$19.74 per NAP share to shareholders other than Brookfield 15% premium based on NAP's 30-day volume-weighted average prices and 23% premium based on NAP's 60-day volume-weighted average prices
Financing	 US\$350 million bridge facility provided by Morgan Stanley Balance is funded via: Existing cash of US\$288 million Proceeds from metal prepayment of US\$120 million on excess pipeline
Conditions precedent	 Approval of NAP shareholders including Brookfield (66.6% of shareholder votes cast) of the Plan of Arrangement Customary regulatory and court approvals, including merger approval and South African Reserve Bank Approval Non-solicitation and right to match provisions and a C\$37.7 million break fee payable to Implats in certain circumstances No material adverse event having occurred
Board and	Unanimous support of the Boards of Directors of both Implats and NAP

• BMO Fairness opinion concluded the offer is fair from a financial point of view

• Brookfield and Directors and Officers of NAP have executed support agreements with Implats to support and vote in favour of



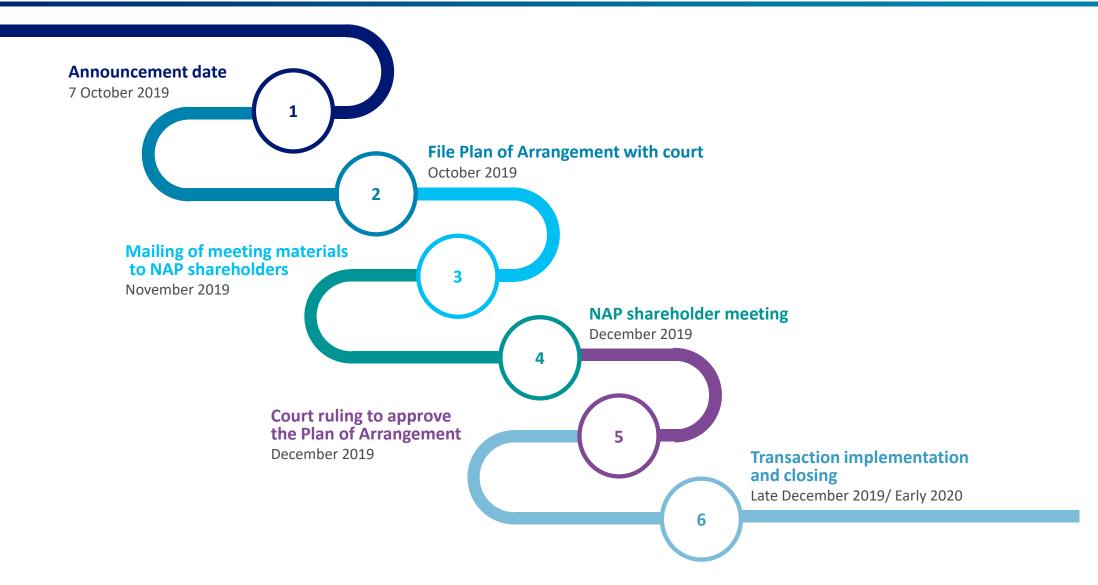
shareholder

support

the transaction

Indicative transaction timeline







Low cost, palladium asset with upside potential



Mining for Clean Air

- · Headquarters: Toronto, Canada
- Asset Location: Thunder Bay, Ontario
- Employees: c. 700
- Trading: PDL (TSX), PALDF (OTC)
- 2018 Operating Metrics
 - Revenue: C\$397m (1H19 C\$264m)
 - Cash flow from operations: C\$123m (1H19 C\$59m)
 - Payable ounces: 237koz Pd (1H19 109 koz Pd)
 - AISC: US\$690/oz Pd (1H19 US\$875/oz Pd)
- Shares in issue: 58.8m
- Current market capitalisation: C\$1.16bn
- Net cash of C\$59m⁽¹⁾

Operating

- Owns and operates the Lac des Iles Mine, which started operations in 1993
- 2019 Pd production guidance of 220-235koz at AISC of US\$785-US\$815/oz
- Established mine site infrastructure, including:
 - An underground mine;
 - Surface mining activities;
 - 13,500 tpd mill (400 ktpm concentrator plant);
 - Year-round road access; and
 - Low cost power from provincial grid
- Unique orebody allows for both sub-level shrinkage and open-hole stoping mining methods
- Consistent reserve replacement for long-life optionality and reserve expansion

Upside Potential

Resource Expansion at Lac des Iles

- C Zone expansion is highly promising and remains open in all directions
- Confirmed presence of a main southwest-trending zone
- Progressing exploration at near-surface targets (Creek Zone & Baker Zone)
- Several new geophysical targets are being tested in the upcoming year

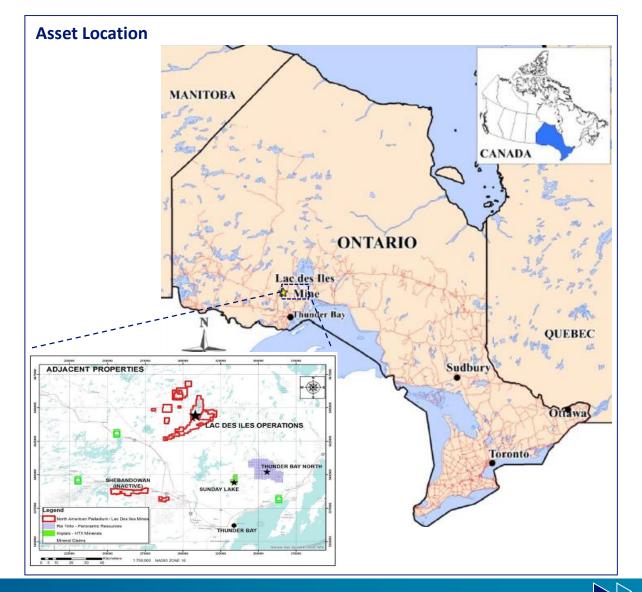
Sunday Lake

- JV between North American Palladium, Implats, and Transition Metals Corp.
- Located only 60km south from Lac de Iles
- In 2019, 7,300 metres of drilling was completed
- PGM Zone has been confirmed over an area of 1km x 1km

Lac des lles mine



Asse	et overview	
	Location	Located 106 km NNW of Thunder Bay, Ontario, Canada
	History	LDI has operated since 1993 with temporary breaks in operations. Both open pit and underground mining are undertaken
	Metals	Palladium (By-products: platinum, gold, nickel and copper)
Overview	Reserves & Resources ⁽¹⁾	Proved and probable reserves of 3.0Moz palladium and M + I resources (inclusive) of 5.0Moz palladium
Ove	Mining	 Open pit mining to 260 m depth Underground operations employ long hole open stope and sub-level shrinkage mining methods
	Processing	Mill has a nominal capacity of 13,500tpd and designed to operate for 365 days per year at a 92% availability
	2018 payable metal	237 koz palladium, 16 koz platinum, 16 koz gold
(2)	Unit costs ⁽²⁾	All-inclusive sustaining cost ("AISC") of US\$622 per ounce and cash cost of US\$504 per ounce
Mine ⁽	Mine life ⁽²⁾	Approximatly 9 years
Life of Mine ⁽²⁾	Project capital	C\$261 million
	Sustaining capital	C\$141 million



Established mine site infrastructure





Holistic approach to future reserve growth



C Zone and Creek Zone at Lac des Iles, and PGM Zone at Sunday Lake continue to expand

Expansion of existing underground reserves

Focus area: Camp Lake
Drilling initiated



Immediate near-surface mine site opportunities

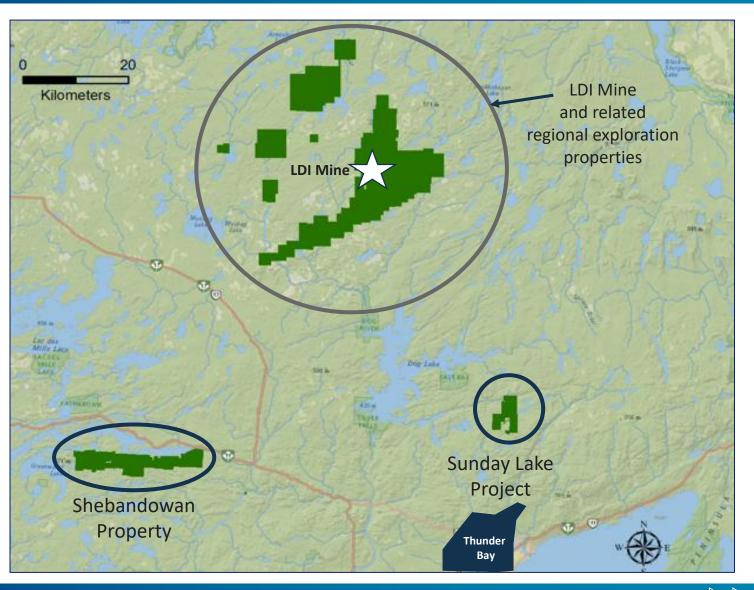
Focus area: Creek Zone
Surface drilling continues to expand



Regional portfolio

Focus area: Sunday Lake

Latest results confirm anticipated grade and thickness continuity, with SL-19-026 confirming 41.2m @ 5.51g/t 3PGE and 0.57% copper





Transaction supports the strategic imperatives of the Group



Enhanced exposure to palladium

- Market will remain in a structural deficit in the medium-term and support stronger-for-longer pricing
- Align Implats' mined production mix to more closely match current and forecast 3E demand
- Increase Implats' participation in global primary palladium supply without contributing to supply expansion

Repositions portfolio and strengthens competitive positioning

- ✓ Lac des Iles is a low-cost producer of PGMs with a cash margin of c.53% (12 months to June 2019)
- ✓ Fully mechanized mine with low labour complement and leading safety statistics
- Implats believes resource base has the potential to support mine life well beyond current c. 9 year LOM
- Highly prospective exploration portfolio
- ✓ Depth of Implats technical skills to de-risk operational delivery

Competitively priced transaction

- ✓ NAV and FCF accretive
- Conservatively financed to optimise shareholder returns with prudent gearing levels
- ✓ Strongly FCF producing asset to advance shareholder returns
- ✓ IRR in excess of hurdle rate and payback period of c. 4 years at spot

Creates a competitive global portfolio

- Diversifies Implats' production base geographically and operationally
- Enhances the mix of Implats attributable mine production sourced from a diverse range of PGM-bearing reef types
- Reduces dependence on any single mining complex
- Provides proven technical skills in bulk mining methods to the Group to leverage other potential opportunities

Palladium fundamentals are strong



Demand

Medium-term palladium demand is underpinned by a structural shift in automotive requirements

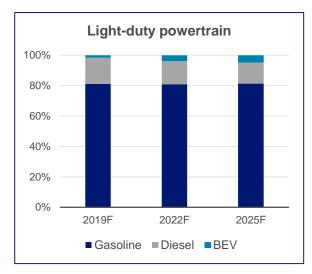
- · Emission standards are tightening
- Gasoline-fuelled light vehicles dominate the powertrain mix

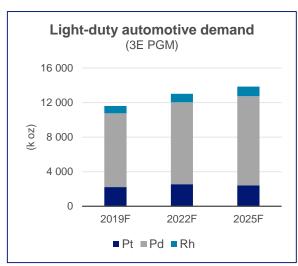
Supply

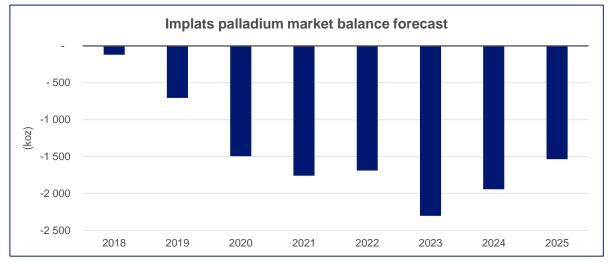
- Capex cuts and reserve depletion have reduced the LoM of current South African supply
- The medium-term project pipeline faces considerable funding and processing challenges
- Recycling will expand, but faces potential processing constraints

Balance and pricing

- Availability of above-ground stocks from Russia and ETFs has declined
- Potential supply growth is long-dated
- Expect upward revisions to medium-term consensus pricing profiles







Source: Company Data, JM, BASF, SFA Oxford, LMCA

Enhanced palladium exposure without increasing supply



Repositions attributable mined metal mix

- Increased palladium production to match both gross and auto demand
- Rhodium volumes remain in line with auto requirements

Diversifies geographic sources

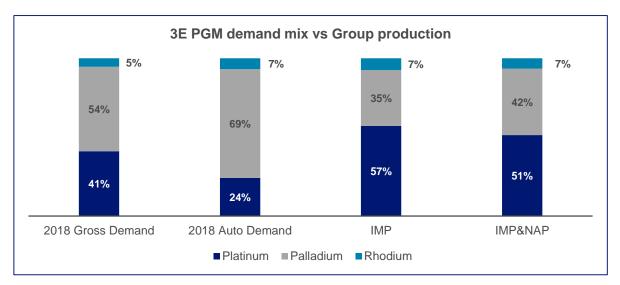
North American presence added to South Africa and Zimbabwe

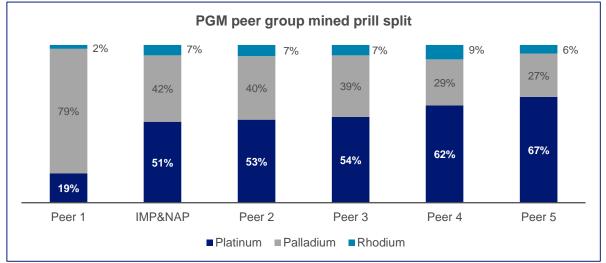
Increases palladium exposure without adding to supply

- Attributable mined volumes for IMP & NAP:
 - 18% of primary Platinum supply
 - 13% of primary Palladium supply
 - 19% of primary Rhodium supply

Processing optionality

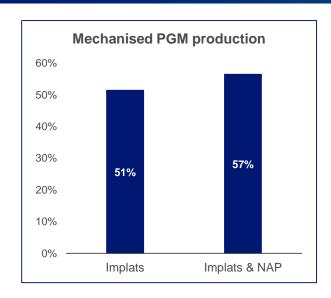
- Nature of NAP concentrates allow for potential future inclusion in IRS processing streams
- Inclusion of NAP concentrates in IRS does not preclude ability to treat other 3rd party concentrates

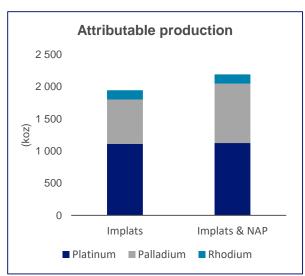


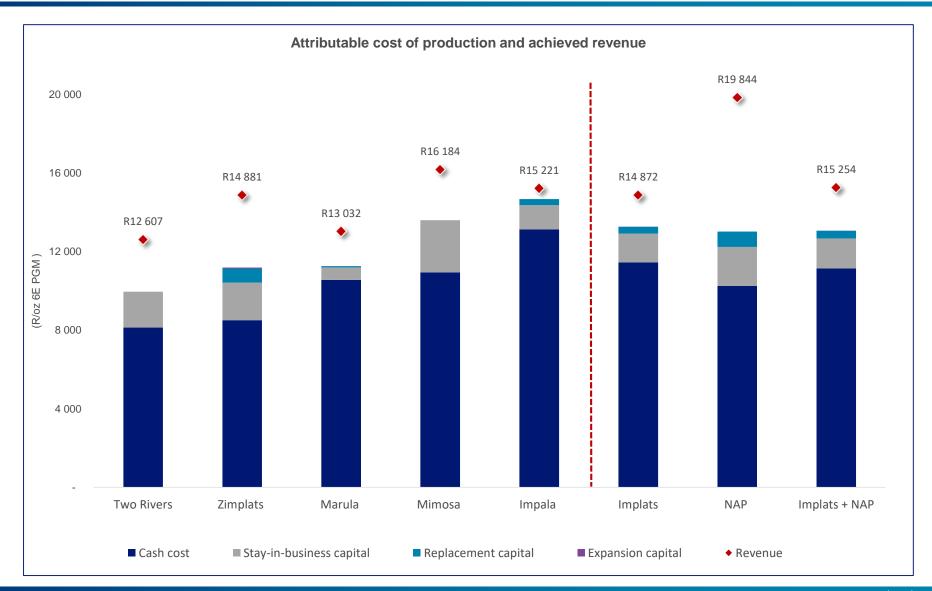


Enhancing quality of mine-to-market portfolio







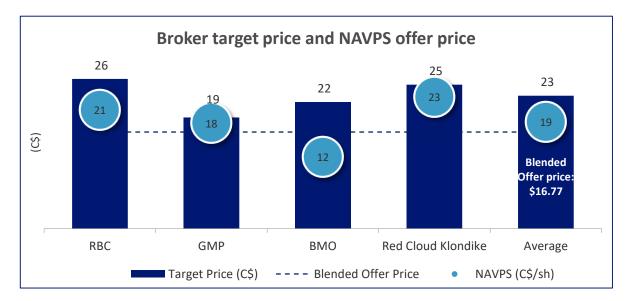


Competitively priced transaction




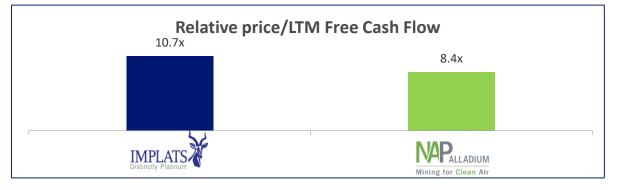
Overview

- The transaction offers compelling value for Implats
 - Transaction EV/ LTM EBITDA of 4.3x
 - IRR⁽¹⁾ of 34% and Payback period⁽¹⁾ of 4 years
- Significant EBITDA and cash flow enhancement
 - LTM FCF of C\$120 million
 - LTM EBITDA of C\$221 million
 - CY 2019 guidance: 220-235 koz Pd at AISC of US\$785-US\$815/oz Pd
 - FCF yield of 15%











Globally competitive portfolio









	Production	Koz 6E	1 607
	Cash costs	ZAR/oz 6E	12 419
This transaction expands Implats' footprint onto the Canadian Shield,	Total Cost	ZARoz 6E	13 902
	EBITDA	Rm	5 443
another prominent layered igneous complex domain for PGEs	Reserves	Moz 6E PGM	18.5
	Sep-19 Basket price received	ZAR/oz 6E	18 595

IRS refined

1 683

3249



Transaction funding



Funding structure

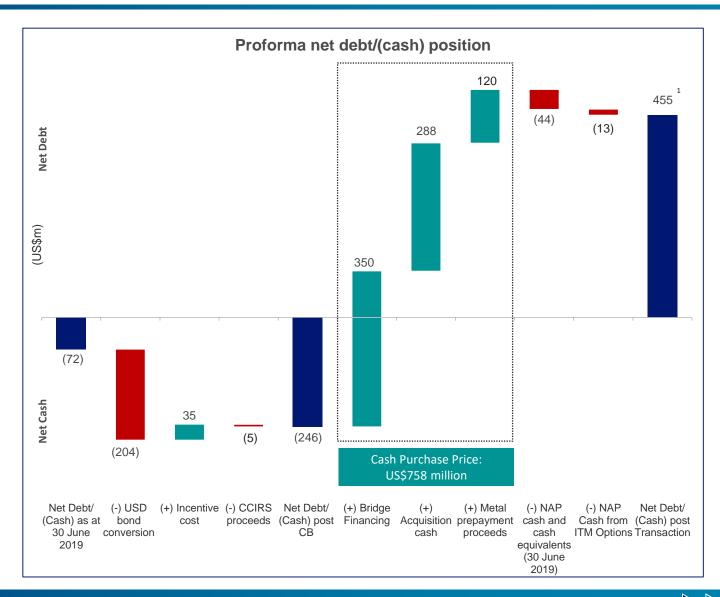
- US\$758 million cash purchase price, funded by:
 - US\$350 million bridge financing facility provided by Morgan Stanley;
 - US\$288 million from existing cash on hand; and
 - US\$120 million from the proceeds of a metal prepayment of excess inventory

Anticipated bridge financing take-out structure:

- Term Loan at BidCo level;
- Internal cash from operations; and/ or
- Potential placement of 16,233,994 Treasury shares by way of a vendor consideration placing in terms of paragraph 5.62 of the JSE Listing Requirements
- Various mechanisms available Implats will look for the most competitive, value-enhancing proposition

Gearing:

- Cash net of debt of R1.1 billion (US\$72 million) as at 30 June 2019 (excluding finance leases)
- Net debt of R6.8 billion (US\$455 million) immediately post transaction (excluding cash to be generated from Implats and NAP)
- Proforma Net Debt/LTM EBITDA will be 0.5x
- Implats will maintain a robust balance sheet and will be well positioned to return cash to shareholders post the Transaction



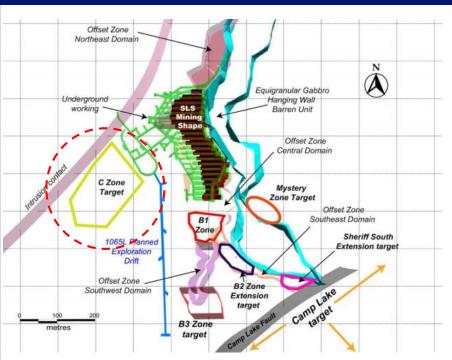


Upside potential – Resource conversion and expansion at Lac des Iles



half of 2019

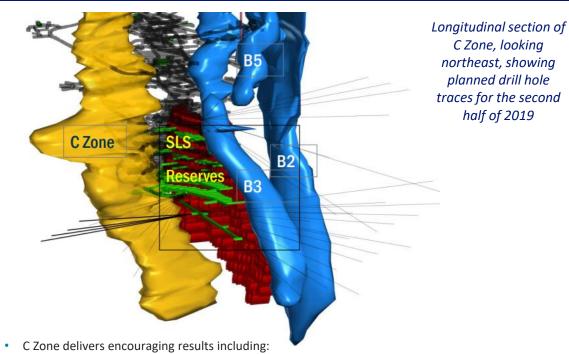
Resource Conversion



Plan-view image of the 1065-metre level in the Lower Mine *showing the location* of the current resource gain targets adjacent to the Offset Zone deposit

- Top priority: C Zone
 - Open in all directions; up to 300m long, 1km high, 100m thick
- 5 satellite zones to/in addition to the B2 Zone identified on the periphery of the main Offset ore body
- Additional resource gain potential on northeast, south and bottom of Offset Zone
- New exploration drift nearing completion and will provide critical drill platforms for exploration and resource delineation drilling on C Zone, Offset satellites and Camp Lake target

Resource Expansion



- 19.4 m with 4.18 g/t Pd (hole 18-514)
- 25.0 m with 3.06 g/t Pd (hole 19-511)
- 74.9 m with 2.93 g/t Pd, including 19.2 m with 6.38 g/t Pd and 5.0 m with 9.00 g/t Pd (hole 19-520)
- Confirmed presence of a main southwest-trending zone
- Likely connects upward to the Roby southwest reserves
- Remains open along strike and down/up dip
- Current drilling will test grade-thickness continuity and strike length below 1065L

Sunday Lake Project

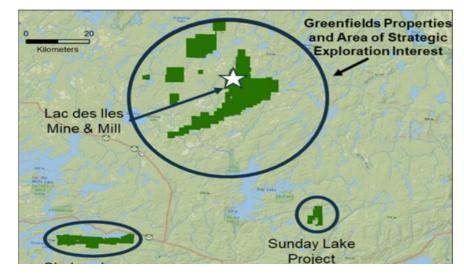


Asset overview

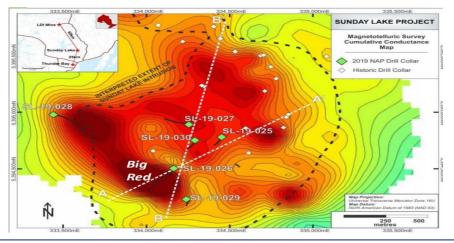
Options Agreement

Location	Located ~60km southeast of Lac Des Iles ("LDI") mine
Stage	Greenfield exploration
History	 In 2014, JV between Implats and Transition Metals announced a discovery hole at Sunday Lake In 2017, Transition and Implats announce an option agreement with NAP, whereby NAP has the right to acquire 100% ownership In 2019, NAP acquired 51% interest by investing C\$1.5 m in exploration expenditures and making cash payments of \$675,000 to Implats and \$75,000 to Transition
Mineralization	PGM-Ni-Cu Mineralization
	7,300 m of drilling completed across 6 holes in H1-2019
Drill Results	SL-19-026 : 41.2m with : 41.2 metres with 3.22 g/t Pt, 2.08 g/t Pd and 0.21 g/t Au (5.51 g/t 3E) with 0.57% Cu and 0.19% Ni
Key Terms	 Stage 1: 51% interest in the property by investing C\$1.5m in exploration expenditures and making cash payments of C\$75,000 to Transition Metals and C\$675,000 to Implats within a two-year period; this was effected in June 2019 Stage 2: 65% interest by investing an additional C\$2.5 m in exploration expenditures and making additional cash payments of C\$125,000 to Transition and C\$1.125 m to Implats within a two-year period Stage 3: 75% by investing an additional C\$0.5M in exploration expenditures and
	making final cash payments of C\$150,000 to Transition Metals and C\$1.5 m to Implats and Transition Metals within a one-year period

Asset Location



Plan View Image



NAP Mineral Reserve and Mineral Resource statement



Mineral Reserve Estimates⁽¹⁾

Region	Category	Tonnage (Mt)	Grade (g/t Pd)	Grade (g/t Pt)	Grade (g/t Au)	Grade (% Cu)	Grade (% Ni)	Contained Pd (koz)
Offset Block	Proven	3.09	2.30	0.21	0.21	0.05%	0.07%	228
Offset Block	Probable	17.16	3.01	0.24	0.24	0.08%	0.10%	1,661
Roby Block	Proven	2.58	1.78	0.19	0.19	0.04%	0.05%	147
Roby Block	Probable	14.65	1.90	0.19	0.19	0.05%	0.05%	894
Stockpile	Probable	3.40	0.97	0.12	0.12	0.03%	0.06%	106
Total Reserves	Proved and Probable Reserves	40.88	2.31	0.21	0.21	0.06%	0.07%	3,038

Mineral Resource Estimates (Inclusive)⁽¹⁾

Region	Category	Tonnage (Mt)	Grade (g/t Pd)	Grade (g/t Pt)	Grade (g/t Au)	Grade (% Cu)	Grade (% Ni)	Contained Pd (koz)
Offset Block	Measured and Indicated	28.33	2.95	0.26	0.23	0.08%	0.10%	2,682
Roby Block	Measured and Indicated	41.26	1.69	0.19	0.12	0.05%	0.05%	2,235
Stockpile	Measured and Indicated	3.40	0.97	0.12	0.08	0.03%	0.06%	106
Total	Measured and Indicated	72.98	2.14	0.21	0.16	0.06%	0.07%	5,024
Total	Inferred	8.24	2.22	0.22	0.15	0.06%	0.07%	-
Total Resources	MI&I Resources	81.22	2.15	0.21	0.16	0.06%	0.07%	5,024

NAP management team



Jim Gallagher President & CEO



- Professional Mining Engineer with over 35 years of experience in the mining industry
- Joined NAP in 2013 as COO and was instrumental in orchestrating an operational turnaround at the Lac des Iles site
- Appointed President and CEO in August 2015

Timothy Hill VP, Finance & CFO



- Finance professional with 19 years of experience in the mining industry
- Joined NAP in 2015
- Appointed VP, Finance and CFO on 1 February 2016

David Peck VP, Exploration



- Professional Geoscientist with over 30 years of exploration and applied experience specializing in magnetic Ni-Cu-PGE ore deposits
- Prior to joining NAP, Dr. Peck was president Co-founder of Revelation Geoscience Ltd. and spent several years as Global Nickel Commodity Leader at Anglo American plc



NAP production metrics



		30-Jun-16	31-Dec-16	30-Jun-17	31-Dec-17	30-Jun-18	31-Dec-18	30-Jun-19
Ore mined								
Underground	Mt	0.6	0.8	0.8	1.1	1.1	1.2	1.2
Sheriff Pit	Mt	0.0	0.0	0.0	0.0	0.1	0.2	0.0
Surface Stockpiles	Mt	0.3	0.5	0.3	0.7	0.9	0.8	0.6
Total Ore Mined	Mt	0.9	1.2	1.1	1.8	2.1	2.2	1.8
Mined Grade	g/t	3.2	2.5	3.3	2.6	2.1	2.3	2.4
Tonnes milled	Mt	0.9	1.1	1.0	1.7	2.1	2.1	1.8
Payable Production								
Platinum	koz	5	5	5	7	8	8	7
Palladium	koz	78	71	90	111	115	123	109
Gold	koz	5	5	6	8	8	8	7
3E PGM	koz	88	81	101	126	131	139	123
Nickel	kt	191	177	32	-	-	-	-
Copper	kt	488	526	639	778	1 039	1 024	848

NAP financial metrics



		30-Jun-16	31-Dec-16	30-Jun-17	31-Dec-17	30-Jun-18	31-Dec-18	30-Jun-19
Revenue								
Gross Revenue	C\$m	72	95	115	158	181	216	264
Smelting, Refining and Freight costs	C\$m	(7)	(8)	(5)	(7)	(8)	(9)	(8)
Royalty Expense	C\$m	(3)	(4)	(5)	(8)	(8)	(9)	(11)
Net Revenue	C\$m	62	82	104	143	165	198	245
Operating Expenses								
Production costs	C\$m	40	42	49	51	57	59	61
Milling	C\$m	15	16	15	19	22	24	27
G&A	C\$m	10	10	12	13	13	14	15
Inventory & Other	C\$m	(1)	2	(3)	(2)	3	(6)	1
D&A	C\$m	16	15	19	22	25	27	26
Total Operating Expenses	C\$m	80	85	92	102	120	118	130
Capital Investment								
Underground development	C\$m	4	4	5	6	6	4	16
Tailings Management	C\$m	24	11	5	12	9	8	14
Mill equipment	C\$m	1	1	2	2	5	6	1
Equipment and rebuilds	C\$m	1	2	7	15	9	9	12
Total Capital	C\$m	29	18	18	35	28	26	43
Inclusive of Sustaining Capital								
Capitalized Mine Development	C\$m	4	4	5	6	6	4	6
SIB	C\$m	4	6	8	20	15	18	21
Unit Metrics								
AISC per ounce produced	US\$/oz Pd	671	773	680	712	683	699	875
Cash Cost per ounce produced	US\$/oz Pd	529	624	540	488	532	533	643
Palladium revenue per ounce sold	US\$/oz Pd	525	760	804	988	975	1 078	1 373

NAP financial metrics cont.



		30-Jun-16	31-Dec-16	30-Jun-17	31-Dec-17	30-Jun-18	31-Dec-18	30-Jun-19
Net revenue	C\$m	62	82	104	143	165	198	245
Total mining operating expenses	C\$m	(80)	(85)	(92)	(102)	(120)	(118)	(130)
Income from mining operations	C\$m	(18)	(3)	12	41	45	79	115
Exploration	C\$m	(3)	(2)	(1)	(4)	(6)	(5)	(12)
Corporate G&A	C\$m	(3)	(3)	(4)	(4)	(4)	(4)	(6)
EBITDA	C\$m	(5)	5	29	57	53	95	126
Cash Flow from Operations	C\$m	(2)	(7)	36	58	47	62	135
Cash Flow from Financing	C\$m	24	29	(9)	(29)	(17)	(38)	(48)
Cash Flow from Investing	C\$m	(29)	(10)	(26)	(35)	(26)	(26)	(41)
Change in Cash and Equivalents	C\$m	(7)	11	2	(6)	3	(2)	46
Earnings Per Share	C\$/sh	(0.40)	(0.25)	0.32	0.20	0.36	1.69	1.12
Dividend Per Share	C\$/sh	0.00	0.00	0.00	0.00	0.00	0.00	0.13
US\$/C\$		1.29	1.34	1.30	1.26	1.31	1.36	1.31
US\$/ZAR		14.73	13.74	13.07	12.38	13.73	14.43	14.09
Cash	C\$m	4	15	17	11	14	12	58
Finance Lease	C\$m	(13)	(12)	(11)	(12)	(13)	(12)	(9)
Debt	C\$m	(59)	(97)	(97)	(73)	(69)	(37)	0
Net Cash	C\$m	(68)	(94)	(91)	(75)	(68)	(37)	49

NAP operational plan



		2019	2020	2021	2022	2023	2024
Tonnes milled							
UG	kt	2 438	3 492	3 998	4 470	4 470	4 470
ОС	kt	0	264	472	0	0	0
Surface	kt	1 965	714	0	0	0	0
Total	kt	4 403	4 470	4 470	4 470	4 470	4 470
Milled Grade	g/ t 3E PGM	2.58	2.73	2.97	2.78	2.68	2.64
Production in con	<u>centrate</u>						
Palladium	koz	251.4	273.7	301.0	281.3	267.3	264.6
Platinum	koz	24.0	22.1	25.9	23.5	23.0	21.6
Gold	koz	18.7	20.7	20.0	18.6	19.5	18.6
3E PGM	koz	294.1	316.5	347.0	323.4	309.8	304.8
Nickel	kt	1.3	1.2	1.1	1.1	1.1	1.0
Copper	kt	2.6	2.8	2.8	2.6	2.8	2.5

		2019	2020	2021	2022	2023	2024
Payable Production							
Palladium	94%			→	***************************************		
Platinum	90%			→			
Gold	90%			→ '	\		
Nickel	0%			→ ¦			
Copper	96.5%			→	•	v offtake, lar terms a	ssumed
Freight	C\$90/dmt of Concentrate			→ i /	, siiiii	iai terris a	33amea
Treatment	US\$150/dmt of Concentrate			→ į /			
Production costs	C\$m	192.1	215.6	202.0	203.4	201.7	191.4
Mining		118.2	141.0	127.1	128.7	127.3	117.8
Milling		47.3	47.3	47.3	47.3	47.3	47.3
SG&A		26.6	27.3	27.6	27.4	27.1	26.3
	C\$/t	43.6	48.2	45.2	45.5	45.1	42.8
	C\$/oz PGM	653	681	582	629	651	628
Capital Expenditure	C\$m	76.6	84.3	49.6	47.6	31.0	59.7
Sustaining		36.2	38.8	32.8	42.8	25.5	44.7
Project		40.5	45.5	16.8	4.8	5.5	15.0
Corporate & Leases	C\$m	11.0	8.7	4.9	4.6	4.6	4.6
C\$:US\$		1.24	1.26	1.25	1.25	1.25	1.25

Source: NI43-101 as at October 2018