#### UNITED STATES SECURITIES AND EXCHANGE COMMISSION

Washington, D.C. 20549

#### Form 20-F

# ANNUAL REPORT PURSUANT TO SECTION 13 OR 15(d)

#### **OF THE SECURITIES EXCHANGE ACT OF 1934**

For the fiscal year ended: December 31, 2023 Commission file number: 001-15030 VALE S.A.

(Exact name of Registrant as specified in its charter)

#### **Federative Republic of Brazil**

(Jurisdiction of incorporation or organization)
Gustavo Duarte Pimenta, Executive Vice-President Finance and Investor Relations
Phone: +55 21 3485 5000

#### Praia de Botafogo 186 – offices 1101, 1701 and 1801– Botafogo 22250-145 Rio de Janeiro, RJ, Brazil

(Address of principal executive offices)

Securities registered or to be registered pursuant to Section 12(b) of the Act:

Title of Each Class	Symbol(s)	on Which Registered
Common shares of Vale, no par value per share		New York Stock Exchange*
American Depositary Shares (evidenced by American Depositary Receipts), each representing one		
common share of Vale	VALE	New York Stock Exchange
6.250% Guaranteed Notes due 2026, issued by Vale Overseas	VALE/26	New York Stock Exchange
3.750% Guaranteed Notes due 2030, issued by Vale Overseas	VALE/30	New York Stock Exchange
6.125% Guaranteed Notes due 2033, issued by Vale Overseas	VALE/33	New York Stock Exchange
8.250% Guaranteed Notes due 2034, issued by Vale Overseas	VALE/34	New York Stock Exchange
6.875% Guaranteed Notes due 2036, issued by Vale Overseas	VALE/36	New York Stock Exchange
6.875% Guaranteed Notes due 2039, issued by Vale Overseas	VALE39	New York Stock Exchange
5.625% Notes due 2042, issued by Vale S.A.	VALE42	New York Stock Exchange

<sup>\*</sup> Shares are not listed for trading, but only in connection with the registration of American Depositary Shares pursuant to the requirements of the New York Stock Exchange.

Securities registered or to be registered pursuant to Section 12(g) of the Act: None Securities for which there is a reporting obligation pursuant to Section 15(d) of the Act: None The number of outstanding shares of each class of stock of Vale as of December 31, 2023, was:

4,539,007,568 common shares, no par value per share 12 golden shares, no par value per share

Indicate by check mark if the registrant is a well-known seasoned issuer, as defined in Rule 405 of the Securities Act.

Yes □ No ☑

If this report is an annual or transition report, indicate by check mark if the registrant is not required to file reports pursuant to Section 13 or 15(d) of the Securities Exchange Act of 1934.

Yes □ No☑

Indicate by check mark whether the registrant (1) has filed all reports required to be filed by Section 13 or 15(d) of the Securities Exchange Act of 1934 during the preceding 12 months (or for such shorter period that the registrant was required to file such reports) and (2) has been subject to such filing requirements for the past 90 days.

Yes 
No

Indicate by check mark whether the registrant has submitted electronically every Interactive Data File required to be submitted pursuant to Rule 405 of Regulation S-T (§232.405 of this chapter) during the preceding 12 months (or for such shorter period that the registrant was required to submit such files).

Yes ☑ No□

Indicate by check mark whether the registrant is a large accelerated filer, an accelerated filer, a non-accelerated filer, or an emerging growth company. See the definitions of "large accelerated filer," "accelerated filer," and "emerging growth company" in Rule 12b-2 of the Exchange Act.

Large accelerated filer ☑ Accelerated filer □ Non-accelerated filer □

ed filer ☐ Emerging growth company☐

If an emerging growth company that prepares its financial statements in accordance with U.S. GAAP, indicate by check mark if the registrant has elected not to use the extended transition period for complying with any new or revised financial accounting standards† provided pursuant to Section 13(a) of the Exchange Act.

Indicate by check mark whether the registrant has filed a report on and attestation to its management's assessment of the effectiveness of its internal control over financial reporting under Section 404(b) of the Sarbanes-Oxley Act (15 U.S.C. 7262(b)) by the registered public accounting firm that prepared or issued its audit report. 🗹

If securities are registered pursuant to Section 12(b) of the Act, indicate by check mark whether the financial statements of the registrant included in the filing reflect the correction of an error to previously issued financial statements.

Indicate by check mark whether any of those error corrections are restatements that required a recovery analysis of incentive-based compensation received by any of the registrant's executive officers during the relevant recovery period pursuant to §240.10D-1(b).

Indicate by check mark which basis of accounting the registrant has used to prepare the financial statements included in this filing:

U.S. GAAP ☐ International Financial Reporting Standards as issued by the International Accounting Standards Board ☑ Other☐

If "Other" has been checked in response to the previous question, indicate by check mark which financial statement item the registrant has elected to follow.

Item 17 ☐ Item 18☐

If this is an annual report, indicate by check mark whether the registrant is a shell company (as defined in Rule 12b-2 of the Exchange Act).

Yes 
No

# TABLE OF CONTENTS

I.	OVERVIEW	4
Busine	ss Overview	5
Forwar	d-looking Statements	21
Risk Fa	ctors	22
	anagement	
	3	
II.	INFORMATION ON THE COMPANY	43
Lines o	f Business	43
Reserv	es and Resources	98
Regula	tory Matters	115
III.	OPERATING AND FINANCIAL REVIEW A	
	SPECTS	
	ew	
	s of Operations	
Liquidi	ty and Capital Resources	137
IV.	SHARE OWNERSHIP AND TRADING	
	Shareholders	
	d Party Transactions	
	utions	
	g Markets	
	tary Shares	
Purcha	ses of Equity Securities by the Issuer and Affili	iated
Purc	hasers	148
v.	MANAGEMENT AND EMPLOYEES	149
Manag	ement	149
Manag	ement Compensation	162
	/ees	
VI.	ADDITIONAL INFORMATION	168
Legal F	Proceedings	
	oative Shareholders' Debentures	
Exchan	ge Controls and Other Limitations Affecting S	Security
	ders	
	on	
	ls and Procedures	
	ate Governance	
	ecurity	
	of Conduct	
	al Accountant Fees and Services	
	ation Filed with Securities Regulators	
	S	
	ry	
Signati	ires	221

# FORM 20-F CROSS-REFERENCE GUIDE

Item	Form 20-F caption	Location in this report	Page
1	Identity of directors, senior management and advisers		
	1A Directors and senior management	Not applicable	_
	1B Advisers	Not applicable	-
	1C Auditors	Not applicable	_
2	Offer statistics and expected timetable	Not applicable	_
3	Key information		
	3A [Reserved]	-	-
	3B Capitalization and indebtedness	Not applicable	-
	3C Reasons for the offer and use of proceeds	Not applicable	-
	3D Risk factors	Risk Factors	22
4	Information on the Company		
	4A History and development of the company	Business Overview; Information Filed with Securities Regulators; Liquidity and Capital Resources—Uses of Funds—Capital Expenditures	5;137; 138
	4B Business overview	Business Overview; Lines of Business; Reserves and Resources; Regulatory Matters	5; 43; 98; 115
	4C Organizational structure	Exhibit 8	-
	4D Property, plant and equipment	Lines of Business; Regulatory Matters; Liquidity and Capital Resources—Uses of Funds—Capital Expenditures	43; 115; 137
4A	Unresolved staff comments	None	_
5	Operating and financial review and prospects		
	5A Operating results	Results of Operations	129
	5B Liquidity and capital resources	Liquidity and Capital Resources	137
	5C Research and development, patents and		
	licenses, etc.	Lines of Business	43
	5D Trend information	Results of Operations	129
	5E Critical accounting estimates	Not applicable	-
6	Directors, senior management and employees		_
	6A Directors and senior management	Management	149
	6B Compensation	Management Compensation	162
	6C Board practices	Management—Board of Directors	165
	6D Employees	Employees	166
	6E Share ownership	Major Shareholders; Employees—Performance-based Compensation	141; 167
	6F Disclosure of a registrant's action to recover erroneously awarded compensation	Not applicable	_
7	Major shareholders and related party		
	transactions		
	7A Major shareholders	Major Shareholders	141
	7B Related party transactions	Related Party Transactions	142
	7C Interests of experts and counsel	Not applicable	_
8	Financial information		
	8A Consolidated statements and other		
	financial information	Consolidated Financial Statements	F-1
		Distributions	144

Item	Form 20-F caption	Location in this report	
	·	Legal Proceedings	
	8B Significant changes	Results of Operations	
9	The offer and listing		
	9A Offer and listing details	Trading Markets	
	9B Plan of distribution	Not applicable	
	9C Markets	Trading Markets	
	9D Selling shareholders	Not applicable	
	9E Dilution	Not applicable	
	9F Expenses of the issue	Not applicable	
10	Additional information		
	10A Share capital	Bylaws—Common Shares and Golden Shares	
	10B Memorandum and articles of association	Bylaws	
	10C Material contracts	Lines of Business; Results of Operations; Related Party Transactions	43; 12
	10D Exchange controls	Exchange Controls and Other Limitations Affecting Security Holders	
	10E Taxation	Taxation	
	10F Dividends and paying agents	Not applicable	
	10G Statement by experts	Reserves and Resources	
	10H Documents on display	Information Filed with Securities Regulators	
	10I Subsidiary information	Not applicable	
	10J Annual report to security holders	Not applicable	
11	Quantitative and qualitative disclosures about market risk	Risk Management—Market Risk	
12	Description of securities other than equity securities		
	12A Debt securities	Not applicable	
	12B Warrants and rights	Not applicable	
	12C Other securities	Not applicable	
	12D American Depositary Shares	Depositary Shares	
13	Defaults, dividend arrearages and delinquencies	Not applicable	
14	Material modifications to the rights of		
	security holders and use of proceeds	Not applicable	
15	Controls and procedures	Controls and Procedures	
16	[Reserved]	_	·

Item	Form 20-F caption	Location in this report	Page	
16A	Audit Committee financial expert	Management—Audit and Risks Committee	157	
16B	Code of ethics	Code of Conduct	211	
16C	Principal accountant fees and services	Principal Accountant Fees and Services	212	
16D	Exemptions from the listing standards for Audit Committees	Management—Audit and Risks Committee; Corporate Governance	153; 203	
16E	Purchase of equity securities by the issuer and affiliated purchasers	Purchases of Equity Securities by the issuer and affiliated purchasers	148	
16F	Change in registrant's certifying accountant	Not applicable	_	
16G	Corporate governance	Corporate Governance	203	
16H	Mine safety disclosure	Not applicable	_	
161	Disclosure Regarding Foreign Jurisdictions that Prevent Inspections	Not applicable	_	
16J	Insider trading policies	Not applicable	-	
16K	Cybersecurity	Cybersecurity	209	
17	Financial statements	Not applicable	-	
18	Financial statements	Consolidated Financial Statements	F-1	
19	Exhibits	Exhibits	214	

## I. OVERVIEW

We are one of the largest metals and mining companies in the world, based on market capitalization, and one of the world's largest producers of iron ore, iron ore pellets and nickel. We also produce copper. Our nickel and copper concentrates contain by-products such as platinum group metals (PGMs), gold, silver and cobalt. We are engaged in greenfield mineral exploration in six countries. In Brazil and other regions in the world, we operate large logistics systems including railroads, maritime terminals and ports, which are integrated with our mining operations. In addition, we have distribution centers to support the delivery of iron ore worldwide. Directly and through associates and joint ventures, we also have investments in the energy business.

Vale S.A. is a stock corporation, or *sociedade por ações*, that was organized on January 11, 1943, under the laws of the Federative Republic of Brazil for an indefinite period. Its head office is located at Praia de Botafogo 186 – offices 1101, 1701 and 1801 – Botafogo, 22250-145 Rio de Janeiro, RJ, Brazil, and its telephone number is 55-21-3485-5000.

In this report, references to "Vale" are to Vale S.A. References to "we," "us" or the "Company" are to Vale and, except where the context otherwise requires, its consolidated subsidiaries. References to our "ADSs" or "American Depositary Shares" are to our common American Depositary Shares (our common ADSs), each of which represents one common share of Vale. American Depositary Shares are represented by American Depositary Receipts (ADRs) issued by the depositary.

Unless otherwise specified, we use metric units. References to "real," "reais" or "R\$" are to the official currency of Brazil, the *real* (singular) or *reais* (plural). References to "U.S. dollars" or "US\$" are to United States dollars. References to "€" are to euros.

# OPERATIONAL SUMMARY

The following image describes the countries where we have mining operations, segregated by segment.



The following table presents the breakdown of total net operating revenues attributable to each of our lines of business with continuing operations.

			Year ended D	ecember 31,		
	2023		2022		2021	
	US\$ million	% total	US\$ million	% total	US\$ million	% total
Iron Ore Solutions						
Iron ore	27,760	66.4	28,188	64.3	38,324	70.3
Iron ore pellets	5,803	13.9	6,256	14.3	7,053	12.9
Other ferrous products and services	516	1.2	472	1.1	548	1.0
Iron Ore Solutions - total	34,079	81.6	34,916	79.6	45,925	84.3
Energy Transition Metals						
Nickel and other products <sup>(1)</sup>	5,193	12.4	6,619	15.1	5,376	9.9
Copper <sup>(2)</sup>	2,376	5.7	1,779	4.1	2,590	4.8
Energy Transition Metals - total	7,569	18.1	8,398	19.2	7,966	14.6
Other	136	0.3	525	1.2	611	1.1
Total net operating revenues from continuing operations	41,784	100	43,839	100	54,502	100

<sup>(1)</sup> Includes nickel co-products (copper) and by-products (cobalt, PGMs and other precious metals) and marketing activities. (2) Does not include copper produced in our nickel operations.

#### **ABOUT US**

#### **Iron Ore Solutions**

Iron ore. We operate three systems in Brazil for the production and distribution of iron ore:

- Northern System: fully integrated system consisting of three mining complexes, a railroad and a maritime terminal
- Southeastern System: fully integrated system consisting of three mining complexes, a railroad, a maritime terminal and a port.
- Southern System: consisting of two mining complexes and two maritime terminals.

**Iron ore agglomerates.** We currently have a diverse agglomerates portfolio, which includes both pellets and briquettes. We have eight operational pelletizing plants in Brazil and two in Oman, dedicated to pellet production. During 2023, we converted two of our Brazilian pelletizing plants into briquetting plants for briquette production.

## **Energy Transition Metals**

Our Energy Transition Metals business, which includes nickel, copper, cobalt, platinum group metals (PGM) and other precious metals, is conducted through our subsidiary Vale Base Metals Limited (VBM) and its subsidiaries.

**Nickel.** We have mines and processing plants in Canada and Indonesia, and we control and operate nickel refining facilities in the United Kingdom and Japan. We also have nickel operations at Onça Puma, located in the Brazilian state of Pará.

**Copper.** In Brazil, we produce copper concentrates at Sossego and Salobo operations, in Carajás, in the state of Pará. In Canada, we produce copper concentrates and copper cathodes in conjunction with our nickel mining operations at Sudbury (Ontario), and Voisey's Bay and Long Harbour (Newfoundland and Labrador).

**Cobalt, PGMs and other precious metals.** The ore extracted from our Sudbury nickel operations yields by-products, including cobalt, PGMs, silver and gold. These by-products are processed at our refining facilities in Port Colborne, Ontario. We produce refined cobalt at our Long Harbour facilities in Newfoundland and Labrador. We also receive payments for silver and gold contained in the copper concentrates produced at our Salobo operation and for gold contained in the copper concentrate produced at our Sossego operation, both in Brazil.

## **BUSINESS STRATEGY**

Our strategic pillars are:

- Promote sustainable mining.
- Foster low carbon solutions.
- Stay disciplined.

## Promote sustainable mining

Our ambition is to become a reference in safety and dam management, creating value for society, supporting local development, and prioritizing people and nature in our decisions. Below is a description of our plans and strategies to achieve these goals.

**Benchmark in safety and dam management.** We intend to continuously improve our processes for health, safety, environment and operational risk, prioritizing the use of technology to reduce risk, enhance controls and increase innovation to improve safety and dam management, aiming zero harm to people and the environment.

- Hazard Identification and Risk Analysis. Our process safety program starts with the Hazard Identification
  and Risk Analysis (HIRA), by identifying the most critical process risks, and their respective controls.
  Monitoring the integrity of these controls has become part of our daily maintenance routine. For more
  information, see Overview—Risk Management—Management of Specific Risks—Operational Risks.
- Management Systems for Geotechnical Structures. We intend to continuously enhance our Tailings and Dam Management System (TDMS) and Ground Control Management System (GCMS).
  - We have enhanced our geotechnical organizational structure per TDMS by implementing the Key Roles for all our Tailings Storage Facilities (TSF). The Key Roles comprise internal and external positions and their adoption is designed to bolster the reliability of our governance model.
  - We are committed to the implementation of the Global Industry Standard on Tailings Management (GISTM) in our operations. As of December 31, 2023, we had successfully integrated GISTM across 48 TSF, 35 are within our Iron Ore Solutions segment in Brazil and 13 in our Energy Metals Transition segment, which includes 11 TSF in Canada and two TSF in Brazil. Additionally, we are on track to ensure that all of our tailing's facilities comply with this standard by August 2025.
  - Our Ground Control Management System (GCMS) aims to improve the safety of geotechnical structures like waste dumps, open pits, and underground mines. We conducted the Geotechnical Review Boards (GRB) as planned, with the support of well-recognized external consultants. Our external or internal experts supported the Integrated Operation Assessment (IOA). We implemented the Independent Qualified Support (IQS) for the waste rock dumps in the Itabira Complex. We plan to roll out the IQS across all operations in the coming years.
  - We have also performed HIRA for prioritized dams, open pits and waste piles, and the controls to reduce or mitigate the risks identified for the respective structures have been managed according to our Risk Management Policy. We have developed action plans aimed at reducing the risk of structures currently identified as requiring "Mandatory Risk Reduction" under our Risk Management Policy. The scope of these action plans varies and includes improving the emergency response plan, enhancing safety measures, and decommissioning the structure.
- **De-characterization of dams.** We are de-characterizing our upstream structures (including dams, dikes and drained piles) in Brazil. As of December 31, 2023, we de-characterized 13 out of 30 upstream structures. For more information, see *Overview—Business Overview—Reparation and Remediation Efforts—Brumadinho Reparation and Remediation Efforts.*

Regional, social and economic development. We are committed to structured initiatives that support resilient communities development in areas where we operate. Our approach includes promoting the hiring of local businesses, directly and indirectly, throughout the life cycle of our projects. In addition to our responsibility to properly manage our socio-environmental risks and impacts, we actively engage in critical global themes, focusing on education, Indigenous Peoples, Climate Change and fighting poverty. Our strategy involves forming cross-sector partnerships, strengthening public policies, and fostering economic diversification, while respecting the unique skills, cultural heritage, and environmental diversity of the local territories. This is achieved through active listening, open dialogue, and continuous engagement with our stakeholders.

**Shared value and trust.** We aim to continuously integrate sustainability and social value into our strategies and decision-making process. This commitment includes meaningful engagement with communities and other stakeholders to understand their needs and perspectives, thereby building trust and making relevant contributions to local economies and community well-being. In addition to socio-environmental projects focused on impactful investments, we aim to develop business practices that generate economic value, enhance our competitiveness, and simultaneously share value for society and environment. This approach aligns our operations with the pursuit of solutions to social and environmental challenges.

**People-driven culture.** We foster a culture that prioritizes people, so that people from all backgrounds feel welcome, and supported to perform at their best in the workplace. For our targets relating to diversity, equity and inclusion, see *Overview—Business Overview—Our Environmental, Social and Governance (ESG) Framework—Social* and *—Cultural Transformation*.

**Nature positive.** We are committed to driving positive results for biodiversity, climate, water and people, through investment in restoration, environmental conservation, nature-based solutions, and research, development and innovation. Our initiatives are based on partnerships, engagement and strengthening of local communities, including Indigenous Peoples and Traditional Communities, even beyond the areas where we operate. For our targets related to the environmental agenda, see *Overview—Business Overview—Our Environmental, Social and Governance (ESG) Framework—Environmental.* 

#### Foster low-carbon solutions

We believe that energy transition is the great growth engine for the next mining cycle. We have the ambition to be the partner of choice with a rich solutions-based portfolio suited to support our customers in their energy transition challenges, using a flexible and competitive approach to adapt to evolving technologies.

**Iron Ore Solutions.** Our plan is to lead the development of low-carbon emission solutions for ironmaking through a customer-centric approach, fast product development and customized business models. We intend to achieve this by:

- Developing and guaranteeing iron ore concentration solutions.
- Optimizing our product portfolio with higher-grade products.
- Collaborating with partners to foster metallics hubs initiatives, providing high-quality agglomerates.

**Energy Transition Metals.** Our plan is to debottleneck the supply of sustainable Energy Transition Metals through an agile project development and flexible approach to adapt to evolving technologies. We intend to achieve this by:

- Expanding copper production to meet increasing demand.
- Becoming the preferred nickel supplier to the electric vehicle industry by offering low-carbon products with distinct ESG credentials.
- Accelerating growth in our energy transition operations through strategic partnerships.
- Pursuing selective inorganic growth.

**Customer centricity.** We are committed to customer-centric excellence, focusing on delivering low-carbon products reliably and providing customized solutions tailored to our clients' unique needs. To position ourselves as a preferred supplier, we prioritize the following key aspects:

- Ensuring reliable deliveries.
- Engaging partners to co-develop innovative solutions.
- Securing access to high-grade feed for green steel and low-carbon products for the energy transition.

**Technology Innovation.** Our approach to technology innovation is centered on developing solutions that reduce environmental impact, address the challenges of climate change, and enable the delivery of high-quality products that support decarbonization.

**Circular mining.** We expect to help solving mining's huge waste generation issue by leading the promotion of new technologies and selectively engaging in circular economy, including by:

- Leveraging concentration technologies to reprocess iron ore tailing.
- Leading the supply of Energy Transition Metals from slag, ponds, recycled e-waste and battery raw materials.
- Developing competitive outbound logistics.

#### Stay disciplined

We aim to pursue consistent operational results, a sound balance sheet, a lean business portfolio and value creation for our stakeholders. Below is a description of our plans and strategies to achieve this ambition:

Reliable operations and consistent delivery. We intend to be a reliable operator, by strictly adhering to the principles of our management model known as Vale Production System (VPS), including even greater production discipline, commitment to routines, adherence to plans and best practices. We have been implementing VPS, which integrates our processes and systems into one single framework, enabling us to work with unified objectives and in a standardized way. VPS fosters the creation of a safer work environment and the achievement of sustainable results through effective problem resolution processes. It is composed of three dimensions: leadership, technical and method, which strengthen our organizational culture through people development, routine structuring standardization of best practices and operational discipline. With this, we are redefining the path to operational excellence as a more humane, safer and sustainable company. All our employees are part of this transformation with full engagement with VPS.

**Attractive cash returns to shareholders.** We aim to be a strong cash generator with a solid dividend policy and robust buyback program.

**Strong balance sheet.** We are constantly managing our liabilities, evaluating capital market opportunities, and seeking to maintain our credit rating.

**Cost, capex and capital allocation efficiency.** We aim to consistently maximize shareholder returns through disciplined capital allocation, driven by cost discipline, an optimized balance sheet structure, and efficient capital allocation among projects (based on risk/return analysis). We foster a culture of cost performance, seeking efficiency and best practice opportunities in production, maintenance, procurement and corporate activities.

# **SIGNIFICANT CHANGES IN OUR BUSINESS**

Below is a summary of major events in our business since the beginning of 2023.

Acquisition of interest in Aliança Geração de Energia S.A. (Aliança Energia). In March 2024, we entered into an agreement to acquire the entire 45%-stake held by Cemig Geração e Transmissão S.A. (Cemig GT) in Aliança Geração de Energia S.A. (Aliança Energia). The completion of the transaction is subject to the approval by Cemig GT's shareholders and customary conditions precedent, including the approval by competent authorities. We will pay R\$2.7 billion for the acquisition and, upon closing, we will hold 100% of Aliança Energia's shares. Aliança Energia's power generation asset portfolio consists of seven hydroelectric power plants in the state of Minas Gerais and three wind farms in operation in the states of Rio Grande do Norte and Ceará. Together, these assets have an installed capacity of 1,438 MW and an average physical guarantee of 755 MW.

Divestment obligation in PT Vale Indonesia Tbk (PTVI). In February 2024, our subsidiary Vale Canada Limited (VCL), together with Sumitomo Metal Mining Co., Ltd. (SMM), signed a Definitive Agreement with PT Mineral Industri Indonesia (MIND ID), to comply with PTVI divestment obligation. Upon completion of the transaction, VCL, SMM and MIND ID will hold approximately 33.9%, 11.5% and 34.0% of PTVI, respectively. Approximately 20.6% will continue to be held by the public on the Indonesia Stock Exchange. As part of this transaction, VLC will receive approximately US\$160 million in cash for its stake in PTVI. Following the completion of the transaction, we will no longer consolidate PTVI's financial results in our financial results and we will account our investment in PTVI using the equity method. The completion of the transaction is subject to customary closing conditions and is expected to happen before the end of 2024.

Acquisition of interest in Anglo American Minério de Ferro Brasil S.A. (Anglo American Brasil). In February 2024, we entered into an agreement to acquire a 15% ownership interest in Anglo American Brasil. This acquisition involves (i) the contribution of the Serra da Serpentina high-grade iron ore resources by us into Anglo American Brasil and (ii) a supplemental cash contribution of US\$157.5 million by us (adjusted for net debt and working capital variations at the closing date). Under the terms of the agreement, if the average benchmark iron ore price (IODEX 62%Fe CIF China) remains above US\$100/t or below US\$80/t for four years after closing, a purchase price adjustment payment will be made to either Anglo American Brasil or us, according to a predetermined formula and within certain limits. The completion of the transaction is subject to the satisfaction of customary conditions precedent including antitrust clearance.

**Sale of interest in Mineração Rio do Norte S.A. (MRN).** In November 2023, we concluded the sale of our 40% stake in MRN, including all associated obligations and rights, to Ananke Alumina S.A., a company affiliated with Norsk Hydro ASA (Hydro). At closing of the transaction, we paid US\$72 million to the buyer.

Strategic partnership on the Energy Transition Metals business. In July 2023, we entered into an agreement with Manara Minerals, a joint venture formed by Ma'aden and Saudi Arabia's Public Investment Fund, providing for an equity investment by Manara Minerals in Vale Base Metals Limited (VBM), the holding company of our Energy Transition Metals business. Concurrently, we also entered into an agreement with Engine No. 1 for an equity investment in VBM. Manara Minerals and Engine No. 1 will acquire a combined equity interest of up to 13% in VBM for the aggregated amount of US\$3.4 billion, which will be contributed to VBM, thereby diluting our equity interest in VBM to up to 87%. The completion of the transaction is subject to certain closing conditions, including the approval of antitrust and foreign investment authorities and is expected to occur in the second quarter of 2024.

Sale of interest in Companhia Siderúrgica do Pecém (CSP). In March 2023, we and our joint venture partners concluded the sale of our entire equity interests in CSP, a steelmaker plant with installed capacity of 3 million tons of steel slabs/year, located in the State of Ceará, Brazil, to Arcelor-Mittal Brasil S.A. We had a 50% equity interest in CSP. The total purchase price for our interest was US\$1,082 million, which was entirely used to prepay the outstanding net debt balance of our interest which was US\$1,149 million.

**Acquisition of interest in Vale Oman Pelletizing Company LLC (VOPC).** In February 2023, OQ Group exercised its option to sell its 30% noncontrolling interest held in VOPC, in a transaction completed in the second quarter of 2023 for US\$130 million. With the acquisition, we now own 100% of VOPC's share capital.

# **OUR ENVIRONMENTAL, SOCIAL AND GOVERNANCE (ESG) FRAMEWORK**

This section contains statements that constitute forward-looking statements. We caution you that forward-looking statements are not guarantees of future performance and involve risks and uncertainties. For information on factors that could cause our actual results to differ from expectations reflected in forward-looking statements, see *Overview—Forward-looking Statements and Overview—Risk Factors*.

We are committed to fully integrating sustainability into our business through systematic planning, prioritizing risk and impact management, and fostering a positive social, economic and environmental legacy in the regions where we operate. Our ESG practices are continuously evolving. To effectively integrate sustainability into our business management practices, we have established a set of ESG commitments that guide our investment priorities and decision-making processes.

We regularly disclose our sustainability performance through our ESG Portal and our annual Integrated Report, in accordance with the Global Reporting Initiative (GRI) Standards. As an active and committed member of the International Council on Mining and Metals (ICMM), we are committed to upholding ICMM's Mining Principles and Performance Expectations, supporting initiatives like the Extractive Industries Transparency Initiative (EITI) for mineral revenue transparency. We support and are committed to the implementation of the GISTM, an effort to improve safety in all phases of the lifecycle of the tailings' storage facilities, with a focus on meaningful engagement with communities. Our Integrated Report has also been prepared in accordance with the International Integrated Reporting Framework, under the International Sustainability Standards Board (ISSB).

Our Integrated Report and our ESG Databook, published in an annual basis, also include indicators from the Sustainability Accounting Standards Board (SASB), now part of the International Financial Reporting Standards Foundation, the Task Force on Climate related Financial Disclosures (TCFD), the World Economic Forum (WEF) key metrics, and the United Nations (UN) Sustainable Development Goals (SDGs).

Our engagements with socially responsible investors and ESG stakeholders include webinars, roadshows, and a dedicated website, our ESG Portal (<a href="https://www.vale.com/esg">https://www.vale.com/esg</a>). The information in our ESG Portal, including our

Integrated Report and ESG Databook, is not incorporated by reference in this annual report on Form 20-F. Below are the highlights of our main ESG accomplishments in 2023 and ongoing initiatives.

#### **Environmental**

Climate Change. We are committed to leading the transition towards a sustainable mining industry. We endorsed and are aligned with the TCFD framework for risks and opportunities related to climate change. We published the 2021 Climate Change report, (which is not incorporated by reference in this annual report on Form 20-F), following TCFD recommendations, and assessed transition risks (possible impacts on our portfolio) and physical risks (mapped physical impacts for our operations).

We are focused on decarbonizing our operations, and we plan to reduce our Scopes 1 and 2 absolute greenhouse gas (GHG) emissions by 33% by 2030 in line with the Paris Agreement to limit global warming to less than 2°C (WB2D – Well Below 2 Degrees), using 2017 as a baseline, and to become net-zero in Scopes 1 and 2 emissions by 2050. Our Scope 3 emissions, annually calculated and verified by independent third parties, represent 98% of our total emissions and are not under our direct control. We are committed to reducing Scope 3 net emissions by 15% by 2035, with 2018 as a baseline and aligned with the scenario of a temperature increase of 2°C. We plan to achieve this target through the development of new products, nature-based solutions, partnership and engagement with clients and suppliers. Given the uncertainties regarding low-carbon technologies and climate policies, the Scope 3 target will be revised every five years.

Scopes 1 and 2 decarbonization plan. We plan to invest US\$4 to 6 billion by 2030 to develop low-carbon solutions, such as the use of biofuels, alternative energy sources and renewable electricity. Our decarbonization pipeline includes a diverse range of projects, each prioritized based on cost competitiveness and emission reduction contribution to our 2030 target. We have consolidated our portfolio for evaluation and prioritization based on a Marginal Abatement Cost Curve (MACC), a tool that helps determine the cost-effectiveness benefit ratio of different projects. It should be noted that the MACC is subject to a risk assessment using the SITA methodology, as well as an assessment of external factors that could impact on the success of the initiative, such as macroeconomic, political and regulatory factors, among other potential obstacles. The SITA methodology considers four criteria for risk assessment: availability of supply and resources (Supply); intensity of emissions reduction (Impact); technological maturity (Technology); and ability to implement the technology sustainably, on time and taking into account operational risks and necessary adaptations to operations (Ability).

In addition, all investment decisions are subject to an analysis based on the internal carbon price of 50 USD/tCO<sub>2</sub>. We have directed our path towards reducing GHG emissions on the basis of the continuous evaluation of the portfolio of initiatives, weighing up the costs, risks and opportunities within the timeframes of our commitments.

Scope 3 decarbonization plan. In 2023, we made progress on our Climate Agenda with partnerships with clients, development and piloting of innovative products such as briquette, and new technologies being tested on ships that are used to transport our iron ore and iron ore agglomerate. Our EcoShipping initiative manages a roadmap of innovative technologies aligned with the International Maritime Organization (IMO) targets, with projects on energy efficiency (e.g., rotor sails and air lubrication) and alternative fuels (e.g., multi-fuel tank). In November 2023, our Port of Tubarão welcomed the inaugural voyage of the Berge Olympus, equipped with rigid wings, for transporting iron ore. Additionally, we have successfully completed our first biofuel voyage for iron ore shipping. These strategic initiatives are in line with our commitment to reducing Scope 3 emissions. For more information, see our report on scopes 1, 2 and 3 on our ESG Portal (<a href="https://www.vale.com/esg">https://www.vale.com/esg</a>). The information in our ESG Portal, including our Integrated Report and ESG Databook, is not incorporated by reference in this annual report on Form 20-F. Below are the highlights of our main ESG accomplishments in 2023 and ongoing initiatives.

Since 2020, we have spent US\$1,161 million on efforts to reduce greenhouse gas emissions and mitigate climate change, of which US\$351 million were spent in 2023. These disbursements include research and development, capital expenditures and operating expenses, mainly to support and enable the development of new low-carbon products and support the transition process.

**Energy.** We aim to support our operations and our decarbonization roadmap by using renewable electricity sources and offering alternative energy solutions, such as biofuels, low-carbon hydrogen, low carbon or green ammonia and others. This approach aims to ensure efficiency and maintain competitive costs. Our goals are to (i) achieve 100% renewable energy consumption in Brazil by 2025 and globally by 2030; (ii) improve the global energy efficiency indicator by 5% from the 2017 baseline by 2030; and (iii) reduce Scopes 1 and 2 GHG emissions by 33% from 2017, by 2030 and achieve net zero emissions by 2050. We expect to have achieved nearly 100% of energy consumption from renewable sources in Brazil, in 2023, meeting our 2025 target two years ahead of our schedule.

**Water.** Responsible management of water resources is present in our organizational culture, based on four essential pillars: Governance, Monitoring and Control, Engagement with stakeholders and Water Risk Management. We actively participate in the ICMM, and the Brazilian Mining Institute (IBRAM), and are part of seven River Basin Committees, as well as the Water Resources Technical Groups, collaborating in the definition of guidelines for the conscious management of water resources and effluents in the mining industry. Our global sustainability targets are aligned with the Sustainable Development Goals (SDG) of the United Nations (UN) 2030 Agenda and with the guidelines of ICMM. The 2030 Water Target was achieved in 2021, nine years ahead of schedule. We have since updated our 2030 target. This update of the target will promote an accumulated reduction of 27% (2017 base year) considering the result that had already been achieved.

Atmospheric emissions. Our atmospheric emissions primarily consist of particulate matter (PM), sulfur oxides (SOx), and nitrogen oxides (NOx) released into the atmosphere during transportation, handling and storage processes, through plants chimneys and combustion of fuels in vehicle and equipment. We have undertaken public commitments to minimize these impacts by adopting more efficient processes and new control technologies such as dust suppressants, mist cannons, enclosure of structures, and improvements in end-of-line controls such as bag filters and electrostatic precipitators. We aim to go beyond the obligations set forth in legislation, in line with our global strategy to lead the transition to sustainable mining. At our main operations, Environmental Control Centers (ECCs) operate 24 hours a day, collecting various data from environmental monitoring and in direct contact with operational control centers, allowing us to assess our performance, identify weaknesses, and work on process and control improvements. To guide our operational units, we are focusing on four pillars: Governance, Monitoring, Control, and Risk Management. In 2021, we established our global emission reduction targets to be achieved by 2030 (reduction of 16% in Particulate Matter, 16% in Sulfur Oxides and 10% in Nitrogen Oxides). We have been implementing initiatives across several fronts, with a focus on low-carbon planning integration, technology development, biofuel use, and operational efficiency improvements.

Environmental conservation. Our ambition is to act as a global catalyst for forest conservation. Currently, we help to protect approximately one million hectares of forest as compensation measures, voluntary initiatives and partnerships. By 2030, we intend to recover and protect an additional 500,000 hectares beyond the boundaries of our properties. according to our Forestry Target. In 2023, we recovered over 5,200 hectares and maintain the protection of over 165,000 hectares. Our environmental efforts also include the (i) Recovery of Degraded Areas (RAD), which is a key measure to mitigate and restore some of our impacts. The plans for recovering degraded areas are designed and implemented, aiming to meet the legal requirements and are based on technical solutions required by relevant authorities and (ii) ARO (Asset retirement obligation) which is a legal obligation associated with the retirement of a tangible long-lived asset (industrial facilities, mines or other infrastructures) that we are required to settle. we monitor all mine closure actions and Progressive Rehabilitation initiatives, ensuring that resources are used correctly and that all social, economic, and environmental impacts are considered. Both are important for environmental conservation. Additionally, these plans or programs aim to restore the integrity of the areas to their original state (status quo ante) as much as possible, striving for an environmental condition similar to or better than before the degradation. This includes considering the physical, chemical, and biological limitations of the impacted environments. The plans are developed to incorporate ecological, aesthetic-landscape, and socio-cultural values of the regions into the recovery process, or as outlined in the mine closure plan of the areas.

Also in 2023, we conducted a pilot and provided feedback on the development of the new TNFD framework aimed at improving our assessment and management of dependencies, impacts, risks, and opportunities related to nature, through an integrated approach using the LEAP methodology (Locate, Estimate, Assess, Prepare).

**Waste.** In 2020, we approved our Mining and Metallurgical Waste Management Policy to encourage the transition of our waste management to a circular economy perspective. In 2023, we achieved our goal of having at least 70% of our total production coming from dry processing by reaching 77.2% of our iron ore production by dry processing method. To sustain this target at an iron ore production level of 340-360 million metric tons per year (Mtpy), we are implementing several initiatives, such as our blending strategy, the expansion of Northern System to 240 Mtpy, the Capanema project implementation and the conversion of Plant 1 in Serra Norte to dry processing.

#### Social

**Our Social Ambition.** We are dedicated to being a key contributor to the development of resilient communities, actively addressing global humanitarian concerns, and upholding sustainable mining practices. We set a goal to contribute to uplifting 500,000 individuals globally from extreme poverty by 2030. In 2023, we began implementing the first pilot projects, enrolling 30,000 people in the program. We are also committed to supporting all Indigenous communities neighboring our operations in development and execution of their plans and their pursuit of rights under the United Nations Declaration on the Rights of Indigenous Peoples (UNDRIP). In 2023, two new Indigenous Peoples near our operations in Brazil, the Ka'apor and Guajajara from the Caru Indigenous Land in Maranhão, entered into agreements for the development of their Consultation Protocols or Territorial and Environmental Management Plans or Life Plans. The development of the Consultation Protocol with the Kayapó People in Pará is currently underway.

**Human Rights.** We are committed to the United Nations Guiding Principles on Business and Human Rights (UNGPs). We are committed to conducting Human Rights Due Diligence (HRDD) on all our operations and critical projects in 3-5 year cycles. By the end of 2023, 100% of our operations in Brazil had undergone HRDD (including active, suspended and operations undergoing de-characterization). In Malaysia, HRDD was conducted at the end of the year. Our Human Rights department monitors the risk controls and the action plans of the external HRDD.

Community engagement. We are committed to respecting the rights of our communities and the environment. We actively work to prevent risks and mitigate impacts through processes and standards that guide our social initiatives. This process is guided by the following principles: transparency, active listening, social participation, engagement, social capacity, diversity and inclusion, adherence to international standards and operational responsibility. We seek to establish space for structured dialogue to construct Community Engagement Plans. Such plans are set through a model of shared responsibilities together with the community and other players for local development. The plans are based on the principle that mobilization of communities and social participation are crucial in the decision-making process and prioritization of initiatives to be implemented in the area. The Engagement Plans are monitored by the community engagement teams. In 2023, we mapped out 1,574 local relationship communities - 1,106 in Brazil, 82 in Canada, 2 in Wales, 53 in Peru, 33 in Oman, 292 in Indonesia and 6 in Malaysia. In Brazil, 177 communities are considered very high or high priority for engagement. Currently, 88% of the high and very high priority communities have implemented an Engagement Plan, and we expect to have 100% of priority communities with plans by 2026.

Indigenous Peoples and Traditional Communities. We are committed to international standards, such as the ICMM Position Statement on Mining and Indigenous Peoples, International Labour Organization (ILO) Convention No. 169, and the United Nations Declaration on the Rights of Indigenous Peoples. These guidelines are considered in the Global Human Rights Policy, which guides our relationship with Indigenous Peoples and Traditional Communities. We engage with 53 traditional communities in Brazil and with 30 Indigenous Peoples in Brazil, Canada, Peru, and Chile, and some self-identified communities in Indonesia that self-identify as indigenous. In recent years in Brazil, we have signed agreements with the Xikrin do Cateté, Kayapó, and Gavião Indigenous groups (Parkatêjê, Kykatêjê, Akrãtikatêjê) in the state of Pará. These agreements resolved some legal disputes with these populations. Actions resulting from the commitments established in these agreements are ongoing and developed in a participatory manner with the knowledge of judicial and governmental authorities. In 2023, we renewed our Cooperation and Commitment Agreement with the Krenak People in Minas Gerais, focusing on institutional strengthening, quality of life enhancement, and income generation. These agreements embody our commitment to social engagement and are instrumental in fostering improved relations between our operations and Indigenous territories.

**Grievance Mechanism.** Dialogue and engagement with the communities we interact with are fundamental to our social performance. In addition to having teams dedicated to fostering these relationships, we provide channels through our

global complaint mechanism, such as *Alô Vale*, Contact Us, and the Reparation Helpdesk. This mechanism aligns with the UN Guiding Principles on Business and Human Rights (UNGP) and the Position Statements of the International Council on Mining and Metals (ICMM). In 2023, we registered 9,911 interactions with communities, of which 99.5% received responses, and 83.5% of the requests were addressed. Of all complaints, 50% concerned access and road improvements, dust control and weeding/pruning requests, crossing/mobility improvements and noise control.

**Socioeconomic Contribution.** We are committed to positively impacting society, by investing in socioeconomic actions and projects focused on community development. We invest in actions that contribute to the development and improvement of urban infrastructure and mobility, traditional communities, education, culture, health, and work and income generation in the regions where we operate. In 2023, we invested US\$677 million on social initiatives. Of this amount, 45% was spent on voluntary and mitigating actions, 14% on Brazilian-tax-exempted programs, and 41% on mandatory actions.

**Diversity, Equity and Inclusion (DEI).** DEI are strategic and connected to our sustainability principles as it directly impacts our ability to innovate and be more attractive to diverse talents. Our goal is to have 26% of women in the workforce by 2025 and 40% of our leadership roles in Brazil represented by employees who self-declare Black. In 2023, women represented 24.4% of our workforce, a 17% increase compared to 2022 and 34.9% self-declared Black in leadership roles, an increase of 8.8% compared to 2022.

**Health and Safety.** We are committed to improving the health and safety of our workers, consistent with our pillar of promoting sustainable mining. In 2023, we reduced fatalities by 80% compared to 2022 and by 53% the number of exposures to the main health risk agents compared to 2019.

Community Safety. We have been working on strengthening the management of the community safety process. The safety events with social loss are related to our activities (whether in areas under our responsibility, in external areas that are related to production or related to support activities although not all of which caused by us or under our direct responsibility). The work aims to better understand the impact on the territories where we are present. An example are injuries caused by staff transportation buses and community vehicles, where regular heavy vehicles transit in small urban center and as a result increases the chance of accidents. In 2023, there were 105 events with community members that resulted in 11 fatalities and 115 non-fatal injuries. These events represented a 18% increase in 2023 when compared to 2022, against our original goal of a 10% reduction. The number of fatalities reduced by 31% in 2023, compared to 2022. In 2024, we will keep our goal to reduce the occurrence of community events with injury (fatal and non-fatal) by 10% in relation to the 2023 results.

#### **Governance**

**Corporate Governance.** We have been listed on the *Novo Mercado* of the B3 since 2017, a segment of the Brazilian stock market with the highest level of governance. We have been investing in improving our corporate governance, benchmarking against national and international best practices, and developing our understanding of investors' perspective on these matters. For more information, see *Management and Employees—Management—Board of Directors* and *—Other Advisory Committees to the Board of Directors*.

Compensation. We are committed to align our compensation programs to our business strategy and the goal of being a safer company. We implemented a number of changes, such as the adoption of a *malus* clause and a new clawback policy under which, upon the occurrence of certain events of, the Board of Directors may reduce variable compensation of executives or require that executives return amounts received and can implement new share ownership guidelines for executive officers. Since 2020, we are following and reviewing standards for the compensation of executive officers: for short-term compensation, at least 30% of performance goals must be ESG-driven and directly related to safety, risk management and sustainability targets; and, with respect to long-term compensation, since 2022 at least 25% of performance goals must be based on ESG metrics. Overall, 12% of total remuneration must be linked to ESG metrics.

**Risk Management.** We have five executive risk committees that advise our management concerning each of these risk categories: (i) operational, (ii) geotechnical, (iii) strategy, finance and cyber, (iv) compliance, institutional relations and communication and (v) sustainability.

We also have six advisory committees to our Board of Directors, one of them with major roles in advising the Board and monitoring our risks: the Audit and Risks Committee, which evaluates, and monitors matters related to risks of the Company, including operational and geotechnical risks, and the effectiveness and sufficiency of our controls and risk management system. The Audit and Risks Committee advises the Board of Directors regarding the risk management strategy, including the analysis of corporate policies on this topic and risk appetite guidelines, as well as our integrated risk map, in addition to advice on the assessment of the efficacy and sufficiency of controls and risk management systems, among other attributes defined in the committee's internal regulation.

## **Cultural transformation**

Since Brumadinho, we have been undergoing a deep transformation, looking inward and rebuilding ourselves around a new cultural paradigm. We believe in learning from the past to evolve in the present. Our focus is on collective learning with respect, active listening, and an acute awareness of our role in both remedying past impacts and fostering the development of the neighboring communities. We are transforming from the inside out, striving to become the entity we envision. Aligned with our purpose and values, we are evolving into a more sustainable, efficient, and innovative company.

Our journey of cultural transformation commenced in 2019 with our first Global Cultural Diagnosis, aimed at understanding our current culture. Based on these insights, we initiated cultural activation efforts to foster awareness and engagement at every leadership level. Alongside our senior leadership, we established our Purpose and formulated our Cultural Narrative, propelling our desired cultural shift. Since then, we have been implementing various actions and campaigns, experiencing cultural transformation in practice. Results from our Engagement Survey are encouraging, indicating advancements in Culture, Leadership, Career, Well-being, and Belonging, and positively impacting our Safety, VPS, People, Innovation, and Sustainability efforts.

#### **REPARATION AND REMEDIATION EFFORTS**

#### Brumadinho reparation and remediation efforts

On January 25, 2019, a tailings dam collapsed at our Córrego do Feijão mine, in the city of Brumadinho, state of Minas Gerais. The collapse of the dam released a flow of tailings residue, which submerged our administrative area at the Córrego do Feijão mine and reached parts of the communities of Córrego do Feijão and Parque da Cachoeira outside of Brumadinho, as well as the nearby Paraopeba River. The dam collapse resulted in 270 fatalities, including two pregnant women, and three victims that are still missing, and caused extensive property and environmental damage in the region.

We will never forget Brumadinho. We reaffirm our respect for the victims and their families, prioritizing the fair and agile reparation of Brumadinho. As we move forward on our path to make our business better, committed to valuing people, safety and reparation, we stand firm in our commitment to become one of the safest and most reliable mining companies in the world.

**Immediate assistance.** We have provided humanitarian assistance to victims and their families since the very first moments.

**Judicial Settlement for Integral Reparation.** In 2021, we entered into the Judicial Settlement for Integral Reparation, with multiple public authorities, under which we agreed to implement several socio-economic and socio-environmental reparation projects.

• The estimated economic value of the Judicial Settlement for Integral Reparation is R\$37.7 billion, which includes: (i) R\$6.3 billion in disbursements made prior to the settlement date and with scope similar to the agreement; (ii) R\$19.9 billion in disbursements required for the implementation of projects and to be managed by the authorities; (iii) a cap of R\$6.4 billion in estimated costs of the socio-economic reparation projects to

- be directly implemented by us; and (iv) R\$5 billion in estimated costs for certain environmental recovery projects (*Plano de Reparação Ambiental*) to be implemented by us, which are not subject to a cap.
- The Judicial Settlement for Integral Reparation settles most of the requests made in certain public civil actions in which public authorities sought damages and a wide range of injunctive measures against us as a result of the Brumadinho dam collapse.
- We have made disbursements with respect to 68% of the updated value of the commitments set out in the Judicial Settlement for Integral Reparation. As of December 31, 2023, we incurred in R\$28,848 million to pay for infrastructure works and environmental and socioeconomic reparation actions, and had advanced 87% of our obligations to pay, amounting to R\$19,149 million and 25% of our obligations to perform certain actions, corresponding to R\$3,422 million. In addition to these amounts, the total includes R\$6,277 million in disbursements made before the date of signing the agreement.

Other agreements related to Brumadinho dam collapse. We are committed to promoting expedite reparation and remediation for those affected by the Brumadinho dam collapse. This includes resolving related legal proceedings. Highlighted below are our key settlement agreements with public authorities.

- April 2019 preliminary settlement agreement with Minas Gerais state public defenders: In April 2019, we entered
  into an agreement with the public defenders' office of the state of Minas Gerais to establish the framework for
  out-of-court settlement agreements for damage claims for property and other economic and moral damages
  (danos morais). As of December 2023, we had reached settlements with over 12,886 individuals totaling
  approximately R\$2.4 billion, considering Brumadinho and evacuated territories.
- Settlement agreements with public labor prosecutors and labor unions: In July 2019, we entered into a settlement agreement with the public labor prosecutors to indemnify relatives of the victims of the dam collapse. In March 2020, we entered into a settlement agreement with the labor unions to indemnify survivor workers and workers based on the Córrego do Feijão and Jangada Mine. In July 2021, we entered into a settlement to pay indemnification to the family units of deceased employees in connection with the extinction of their employment contracts. As of December 2023, we had reached settlements, with over 2,507 individuals totaling approximately R\$1.8 billion.
- Agreement with Indigenous Peoples: Regarding the Brumadinho Reparation, we signed another Term of Commitment and other agreements in 2023, with the Pataxó and Pataxó Hã-Hã-Hãe Indigenous Peoples of Tronco de Gervasio and Antônia. We are awaiting the final judgment to complete payments to the Pataxó and Pataxó Hã-Hã-Hãe Indigenous Peoples. Negotiations with the group from Naô Xohã Village are ongoing. We continue to follow the court decision that mandated the temporary relocation of families from Naô Xohã village, who remained in the area affected by the Córrego do Feijão mine dam collapse in Brumadinho. Accordingly, we purchased an area in Brumadinho, indicated by the Indigenous Peoples, for the temporary relocation of the affected Indigenous families, with the option to make it permanent as part of a potential collective reparation agreement with this group.
- Agreement with Quilombola Communities: Regarding the four quilombola communities in Brumadinho impacted by the dam collapse, we have defined measures for remediating collective diffuse damages, tied to the Quilombola Component Studies for Impact and Damage Assessment. All stages of this process have involved active community participation and were overseen by the Palmares Cultural Foundation, which is the institution responsible for protecting the rights of these communities, an Independent Technical Advisory, and the Federal Public Defender's Office. These measures will be negotiated with the relevant parties as part of the Comprehensive Judicial Reparation Agreement. In the case of the three quilombola communities in the Paraopeba River basin, we are awaiting the government authority's issuance of the Terms of Reference for conducting studies to support the ERSHRE (Human Health Risk Assessment and Ecological Risk Evaluation).

**Other settlement agreements.** We have entered into other settlement agreements with public authorities, in addition to individual settlement agreements. These include support for municipals services, emergency payments to Indigenous Peoples, specific remediation measures, external audits, and asset structural integrity reviews, measures to reinforce structures and suspension of operations. For additional information on legal settlements, proceedings and investigations relating to the Brumadinho dam collapse, see *Additional Information—Legal Proceedings*.

Other Reparation and remediation efforts. We have concluded work on two pipelines to withdraw water from two rivers, the Pará River and the Paraopeba River, as part of the construction of new water supply systems to serve the population of Pará de Minas and the metropolitan area of Belo Horizonte. We have more than 500 water collection, supply and treatment ongoing civil works in 31 municipalities, including the river basins: Paraopeba, Velhas and Doce, potentially serving a population of more than 4 million people.

#### Other agreements related to reparation and remediation efforts

Below is a summary of the agreements we have made with the Public Defender's Office of the state of Minas Gerais. For more information, see *Additional Information—Legal Proceedings*.

**Nova Lima**. In March 2021, we entered into an agreement (*termo de compromisso*) with the Public Defender's Office of the state of Minas Gerais, to regulate and establish comprehensive criteria for indemnifying individuals affected by the evacuation in the community of São Sebastião das Águas Claras (Macacos) in the municipality of Nova Lima, due to the rise in the emergency level of B3/B4 dam.

**Itabira.** In June 2022, we entered into an agreement (*termo de compromisso*) with the Public Defender's Office of the state of Minas Gerais, to regulate and establish comprehensive for indemnifying individuals affected by the "loss of stability" and subsequent increase in the risk of collapse of the Pontal Dam and its dikes, in the municipality of Itabira.

#### Dam safety measures

We have implemented several initiatives to enhance our tailings and dam management process and improve dam safety.

**De-characterization of upstream dams.** Our key initiative is the de-characterization of all our upstream structures in Brazil, including dams, dikes and drained piles. The term "de-characterization" means functionally reintegrating the structure and its contents into the environment, so that the structure no longer serves its primary purpose of acting as a tailings containment. In 2023, we spent a total of US\$458 million in connection with the de-characterization of upstream structures/dams. As of December 31, 2023, we had a provision of US\$3,451 million recognized in our balance sheet for the de-characterization of upstream structures. Additional provisions may be recognized as a result of adjustments to the de-characterization projects.

In 2023, we completed de-characterization of one more geotechnical structure built by the upstream raising method, out of 30 original structures contemplated by our de-characterization plan. The following summary sets forth our yearly progress:

- In 2023, we concluded the de-characterization of Dike 2 of Pontal (pending validation by the regulatory agency).
- In 2022, we concluded the de-characterization of five structures: dikes 3 and 4 of Pontal, Auxiliar Dike of B5 MAC, Baixo João Pereira and Ipoema dams (dikes 3 and 4 of Pontal and Auxiliar Dike of B5 MAC are pending certification by the regulatory agency).
- In 2021, we concluded the de-characterization of Pondes de Rejeitos dam, Fernandinho dam and the de-characterization of dike 5 of Pontal (the later waits for validation from the regulatory agency).
- In 2020, we concluded the de-characterization of Rio do Peixe, Kalunga 2 and Kalunga 3 dikes.
- In 2019, we concluded the de-characterization of the 8B dam in the city of Nova Lima.

Our plan also includes the construction of containment structures (back-up dams) for certain dams, to retain tailings in case of dam collapse, protecting the area downstream from the potential failure of these dams during the decharacterization works. Between 2020 and 2021, we concluded the construction of three downstream back-up dams, one for the Sul Superior dam, one for B3/B4 dam, and one for Forquilha I, Forquilha II, Forquilha III, Forquilha IV and Grupo dams. In 2022, we completed the construction of ECJ Coqueirinho, a back-up dam for Minervino and Cordão Nova Vista dikes, in the Pontal Dam, in Itabira, currently at Emergency Level 1. In 2023, we worked on defining the

solutions to implement a new downstream back-up dam to Minervino and Cordão Nova Vista Dikes named ECJ2. The works to construct this structure will start in 2024

The de-characterization process is important for the long-term risk reduction of the upstream tailing's facilities, but the works required for the de-characterization process may impact in the short term the geotechnical stability of certain upstream tailings facilities, increasing the of risk of collapse of these structures especially during the first phases of this process. To mitigate this risk, we have evacuated the downstream zones of the critical dams and we are building back-up dams to contain the tailings in case of failure. To mitigate the risk of fatalities, we are considering alternatives to perform the works in these critical dams with remotely operated equipment, the design of which is being reviewed with proper redundancy levels.

In 2023, B3/B4 Dam, for example, had its emergency level lowered from 2 to 1, due to the progress of the dam decharacterization. The works were carried out with remotely operated equipment and managed to remove more than 90% of the tailings, which improved the stability conditions of the structure. We also operate tailings dams in Canada, including compacted outer shell upstream dams. These upstream dams are not part of our de-characterization program and there are no technical or regulatory reasons for doing so. All our dams in Canada have been built in accordance with engineering guidance documents issued by the Canadian Dam Association. Legacy dams that pre-date this guidance are being upgraded accordingly through a comprehensive program of dam rehabilitation and toe buttressing.

Our joint venture Samarco Mineração S.A. (Samarco) owns two upstream tailings dams. In June 2023, Samarco completed the de-characterization works in one of these dams (Germano Pit Dam), which remains under active monitoring. The de-characterization works for the other dam are ongoing, in line with the schedule and project presented to the competent agencies.

**Governance measures** In April 2021, the Independent Ad Hoc Consulting Committee for Dam Safety (CIAE-SB), concluded its work, providing its final report to our Board of Directors. We continue our work on dam safety, under the Independent Tailings Review Board (ITRB), which follows international best practices. We have implemented action plans for CIAE-SB with more than 98% of these actions completed and the remaining expected to be complete by 2024.

Monitoring and Precautionary Measures. We have been closely monitoring our active and inactive dams. Among other measures to improve our dam safety, we have implemented our Tailings and Dam Management System (TDMS), we have dedicated teams with enhanced governance, and we have revised processes and standards. Since 2019, we have established three Geotechnical Monitoring Centers for 24/7 monitoring of structures related to our Iron Ore Solutions and Energy Transition Metals operations in Brazil. We have implemented the most advanced technologies to monitor our TSF in the last years and now we are working to make the systems and infrastructure more robust and reliable

Brazilian regulations require semi-annual stability certifications (Stability Condition Statement or DCE) from an independent expert for each of our dams covered by the National Dam Safety Policy (PNSB). In case we are unable to comply with safety requirements necessary for the issuance the DCE of a certain dam, we need to take certain emergency actions based on the Emergency Action Plan for Mining Dam for such dam, which may include the suspension of related operations, evacuation of the area surrounding the dam and removal of communities.

In September 2023, we obtained positive DCEs for 78 dams (72 dams in our Iron Ore Solutions operations and 6 in our Energy Transition Metals operations), of a total of 96 structures currently covered by Brazilian legal policy. We did not obtain positive DCEs for 18 structures (all of them in our Iron Ore Solutions operations). We have a plan to reduce the number of structures without positive DCEs, including, in some cases, improving the discharge capacity of the spillway, reinforcing the embankment, improving the geotechnical knowledge of the structure and its foundation and the TSF de-characterization plan. We have also improved our Geotechnical Design Governance Model requiring mandatory design review, internal technical gates and risk analysis for projects according to their classification in terms of severity, complexity and investment.

In 2023, three of our structures had their emergency level removed and obtained positive DCEs. Between 2022 and 2023, eleven structures received positive DCEs, with emergency level removed. The improvement in the safety

conditions of our structures reflects the efforts the company has been making, implementing measures such as the new management system for our tailings storage facilities, driven by lessons learned from the dam collapse in Brumadinho and best practices international standards, as defined in the GISTM. Additional information on the status of DCEs and emergency levels of our structures is available on our ESG Portal, at <a href="https://www.vale.com/esg">https://www.vale.com/esg</a>. Information on our website is not incorporated by reference in this annual report on Form 20-F.

Commitment to the Global Industry Standard on Tailings Management (GISTM). We, along with all ICMM members, are dedicated to implementing the GISTM. In alignment with this commitment, we successfully achieved conformance with the GISTM for all prioritized tailings facilities in August 2023, meeting the industry's timeline. To date, we have implemented the GISTM at 48 tailings facilities, including 35 from our Iron Ore Solutions segment in Brazil and 13 from our Metals for Energy Transition segment (11 in Canada and two in Brazil), each with comprehensive action plans. We believe that we are on track to ensure that all of our tailings facilities comply with the standards by August 2025. Additional information on the GISTM journey is available on our ESG Portal, at <a href="https://www.vale.com/esg">https://www.vale.com/esg</a>. Information on our website is not incorporated by reference in this annual report Form 20-F.

## RESPONSES TO THE COLLAPSE OF SAMARCO'S TAILINGS DAM IN MINAS GERAIS

In November 2015, the Fundão tailings dam owned by our joint venture Samarco collapsed, releasing tailings downstream, flooding certain communities and causing impacts on communities and the environment along the Doce River. The collapse resulted in 19 fatalities and caused property and environmental damage to the affected areas. Samarco is a joint venture equally owned by us and BHP Billiton Brasil Ltda. (BHP Brasil).

In June 2016, Samarco, us and BHP Brasil, in agreement with public authorities, created Fundação Renova, a not-for-profit private foundation, to develop and implement (i) social and economic remediation and compensation programs and (ii) environmental remediation and compensation programs in the region affected by the dam collapse. Currently, Fundação Renova is carrying out 42 remediation programs established under the settlement agreements entered into with public authorities, following the governance mechanisms established in these settlement agreements. Fundação Renova must be funded by Samarco, up to a certain limit specified in the approved Judicial Reorganization Plan. However, if Samarco is unable to provide the necessary funds, BHP Brasil and we must ratably bear the funding requirements under the Framework Agreement.

As of December 2023, more than 468,000 people in the Doce River basin have been served and received approximately R\$17 billion in total indemnities and Emergency Financial Aid paid from Fundação Renova. Approximately 332,000 people were supported through the Mediated Compensation Programme (PIM), 106,000 people through the Simplified Indemnity System (NOVEL) and additional 32,000 people received Emergency Financial Aid payments. The Simplified Indemnity System was terminated by a court order in September 2023 and Fundação Renova expects to complete the indemnification process in 2024.

In 2022, following a court order, Fundação Renova resumed the payments of emergency subsistence aids to Indigenous Peoples of Espírito Santo and has since established a negotiating table to resolve disputes in the reparation process. The renegotiation process and the conciliation hearings mediated by the 4th Federal Court of Belo Horizonte took place during 2023 and the conciliation is expected to happen until June 2024.

For a discussion of the funding of Fundação Renova and the impact on our consolidated financial statements, see Operating and Financial Review and Prospects—Overview—Fundação Renova and Samarco Funding. For a discussion of the legal proceedings resulting from the collapse of Samarco's tailings dam, the settlement agreements we entered into with public authorities and the creation of Fundação Renova, see Additional Information—Legal Proceedings. For further information on the actions taken by Fundação Renova, see <a href="https://vale.com/">https://vale.com/</a> (under English Version/Investors/ESG Portal/Reparation/Fundação Renova). Information on our website is not incorporated by reference in this annual report on Form 20-F.

Since the collapse of the Fundão dam, Samarco has been subject to extensive litigation and in a situation of financial distress. Samarco has defaulted under some of its financing agreements and, in April 2021, Samarco filed for Judicial

Reorganization with the 2<sup>nd</sup> State Court for Corporate Matters of Belo Horizonte, to restructure, among other debts, its financial debt. In May 2023, we entered into a binding agreement with Samarco, BHP Brasil, and certain creditors who held portions of Samarco's notes and non-secured bank debt. This agreement established the framework for Samarco's debt restructuring under a mutually agreed restructuring plan. In July 2023, this consensual plan was jointly filed. In September 2023, the 2nd State Court for Corporate Matters in Belo Horizonte approved the reorganization plan. By January 2024, Samarco completed the restructuring of its financial debt. This was achieved through the issuance of new senior debt bonds maturing in 2031 in line with the stipulations of the judicial reorganization plan and the issuance of local debentures to certain remaining creditors. For more information, see *Overview—Risk Factors—Legal, Political, Economic, Social and Other Regulatory Risks* and *Information on the Company—Lines of Business—Other Investments—Samarco Mineração S.A.* 

# FORWARD-LOOKING STATEMENTS

This annual report contains statements that may constitute forward-looking statements. Many of those forward-looking statements can be identified by the use of forward-looking words such as "anticipate," "believe," "could," "expect," "should," "may," "will," "plan," "intend," "estimate," "target," "ambition," "potential," among others. Those statements appear in a number of places and include statements regarding our intent, belief or current expectations with respect to:

- trends in commodity prices, supply and demand for commodities;
- the future impact of competition and regulation;
- the exploration of mineral reserves and resources and development of mining facilities;
- the depletion and exhaustion of mines and mineral reserves and resources;
- the impact of the collapse of the tailings dam in Brumadinho in 2019, the collapse of Samarco's tailings dam in 2015, and related remediation measures on our operations, cash flows and financial position;
- the implementation of our dam de-characterization plan;
- the outcome of the various investigations, regulatory, governmental, uncertain tax treatments and legal proceedings in which we are involved;
- the impact of the ongoing wars in Ukraine and in the Middle East, the economic sanctions imposed on Russia and their impact on the global economy, which are highly uncertain and difficult to predict;
- our direction and future operations;
- the implementation of our financing strategy and capital expenditure plans;
- the payment of dividends or interest on shareholders' equity;
- compliance with financial covenants;
- industry trends, including the direction of prices and expected levels of supply and demand;
- the implementation of our principal operating strategies, including our potential participation in acquisition, divestiture or joint venture transactions or other investment opportunities;
- our ability to comply with our ESG targets and commitments;
- the implementation of new technologies to mitigate operational risks or achieve our ESG targets and commitments;
- other factors or trends affecting our financial condition or results of operations; and
- the factors discussed under Overview—Risk Factors.

We caution you that forward-looking statements are not guarantees of future performance and involve risks and uncertainties. Actual results may differ materially from those in forward-looking statements as a result of various factors. These risks and uncertainties include factors relating to (i) economic, political and social issues in the countries in which we operate, (ii) the global economy, (iii) commodity prices, (iv) financial and capital markets, (v) the mining and metals businesses, which are cyclical in nature, and their dependence upon global industrial production, which is also cyclical, (vi) regulation and taxation, (vii) operational incidents or accidents, and (viii) the high degree of global competition in the markets in which we operate. For additional information on factors that could cause our actual results to differ from expectations reflected in forward-looking statements, see *Overview—Risk Factors*. Forward-looking statements speak only as of the date they are made, and we do not undertake any obligation to update them in light of new information or future developments. All forward-looking statements attributed to us or a person acting on our behalf are expressly qualified in their entirety by this cautionary statement, and you should not place undue reliance on any forward-looking statement.

# RISK FACTORS

Our business, operations and financial results are subject to various risks and uncertainties, including but not limited to those described below and elsewhere in this annual report, which could harm our business, reputation, financial condition, and operating results, and affect the trading price of our securities. Additional risks and uncertainties that are not currently known to us or that are not currently believed by us not to be material may also harm our business, financial condition and results of operations.

## **GEOTECHNICAL RISKS**

The collapse of a dam or other geotechnical structure may cause severe damages, including personal, property and environmental damages.

We own a significant number of dams and other geotechnical structures. Some of our tailing's storage facilities were built using the upstream raising method, which may present higher stability risks, especially related to liquefaction. Some of our joint ventures and investees, including Samarco, also own dams and similar structures, including structures built using the upstream raising method.

- The collapse of any of these structures could cause loss of life and severe personal, property and environmental damages, as well as negative social impact, and could have adverse effects on our business and reputation, as evidenced by the consequences of the dam collapse in Brumadinho and Samarco's dam collapse in Mariana.
- The evacuation of the downstream zones of the critical dams, construction of physical barriers (back-up dams) to contain the tailings in case of failure and other safety measures we take may not be sufficient to prevent damages and impact on communities.
- Brazilian laws and regulations require us to de-characterize all our upstream dams on a specified timetable.
   We are still determining the appropriate measures for the de-characterization of certain upstream dams in Brazil. The works related to the de-characterization process may impact the geotechnical behavior of certain upstream tailings facilities, affecting the risk of collapse of these structures. In extreme cases, this process, when associated with other conditions, may contribute to the collapse of structures.
- As of the date hereof, we have concluded approximately 43% of our de-characterization plan. The elimination of 100% of the dams in the de-characterization program is expected to be achieved by 2035, given the dams technical characteristics, such as volumes of tailings contained. The implementation of the de-characterization plan will require significant expenditures, and the de-characterization process may take a long time. For a discussion of the impacts of our de-characterization plan, see *Overview—Business Overview—Reparation and Remediation Efforts—Dam Safety Measures—De-characterization of Upstream Dams*.

The collapse of our tailings dam in Brumadinho has adversely affected our business, financial condition and reputation, and the overall impact of the dam collapse on us is still uncertain.

In January 2019, the dam collapse in Brumadinho resulted in 270 fatalities, including two pregnant women, in addition to personal, property and environmental damages. See *Overview—Business Overview—Reparation and Remediation Efforts*. This event has adversely affected and will continue to adversely affect our operations.

- Liabilities and legal proceedings. We continue to be a defendant in several legal proceedings and investigations related to the dam collapse, including criminal investigations in Brazil and securities litigation in the United States. Additional proceedings and investigations may be initiated in the future. Adverse results in these proceedings may have a material adverse effect on our business and financial condition. See Overview—Business Overview—Reparation and Remediation Efforts—Brumadinho Reparation and Remediation Efforts and Additional Information—Legal Proceedings.
- **Impact on our financial performance.** The dam collapse had a significant impact on our financial performance, which included reduced revenues due to the suspension of operations, increased expenditures

for assistance and remediation, impairments of fixed assets, provisions for costs of de-characterization, restoration and recovery, and provisions for legal proceedings. See *Operating and Financial Review and Prospects—Overview—Tailings Dam Collapse in Brumadinho*.

- Increase in production costs and capital investments. We have made investments and adjustments in our operations and may need to make additional investments and adjustments to production processes, mitigate the impact of suspended operations or comply with additional safety requirements. We may also have to use alternative disposal methods to continue operating certain mines and plants, particularly those that rely on tailings dams. These alternative methods may be more expensive or require significant capital investments in our mines and plants. As a result, we expect our costs to increase, which may have a material adverse effect on our business and financial condition.
- Additional regulation and restrictions on mining operations. Rules on mining activities and ancillary activities, such as dam safety, rights of populations affected by dams, have become stricter following the dam collapse in Brumadinho. Additional rules may be approved. The licensing process for operations has become longer and subject to more uncertainties. Also, external experts may be reluctant to attest to the stability and safety of our dams, as a result of increasing liability risks. If any of our dams is unable to comply with the safety requirements or if we are unable to obtain the required certification for any of our dams, we may need to suspend operations, evacuate the area surrounding this dam, relocate communities and take other emergency actions. These measures are costly, may adversely impact our business and financial condition and may cause further damage to our reputation.
- Additional environmental impacts. The entire environmental consequences of the dam collapse in Brumadinho remain uncertain, and additional damages may be identified in the future. Also, failure to implement our de-characterization plan and measures to prevent further accidents could also lead to additional environmental damages, additional impacts on our operations, and additional claims, investigations and proceedings against us.
- Reserves and resources. New regulations applicable to dam licensing and operations have caused, and may
  further cause, decreases in our reported reserves and resources or reclassification of proven reserves as
  probable reserves.
- **Increased cost of insurance.** Our cost of insurance may rise, and we may not be able to obtain insurance for certain risks.
- **Settlement Agreements.** Under the Judicial Settlement for Integral Reparation and other settlement agreements, we have agreed to establish a set of programs and activities to repair and compensate the damages caused by the dam collapse in Brumadinho. These settlement agreements do not establish cap on our indemnification obligations, and the frameworks for individual or group indemnifications do not prevent individuals or groups from seeking alternative measures. For more information, see *Additional Information—Legal Proceedings—Legal Proceedings Related to the Dam Collapse in Brumadinho*.

## **OPERATIONAL RISKS**

Operational problems could materially and adversely affect our business and financial performance.

Operational disruptions might require us to suspend or curtail operations, which could generally reduce our productivity. Operational disruptions may also result in the failure of critical plant and machinery, and materially and adversely affect our business and results of operations.

Our business is subject to a number of risks that may adversely affect our results of operations, such as:

- Unexpected weather conditions or other force majeure events.
- Adverse mining conditions delaying or hampering our ability to produce the expected quantity of minerals and to meet specifications required by customers, which can trigger price adjustments.
- Accidents or incidents involving our mines, industrial facilities and related infrastructure, such as dams, plants, railway and railway bridges, ports and ships.
- Disruptions in our supply chain or delays or interruptions in the transportation of our products, including with railroads, roads, ports and ships.

- Tropical diseases, viral outbreaks, and other contagious diseases in regions where some of our operations or projects are located, which pose health and safety risks to our employees.
- Labor disputes that may disrupt our operations from time to time.
- Changes in market conditions or regulations may affect the economic prospects of an operation and make it inconsistent with our business strategy.
- Failure to obtain the renewal of required permits and licenses, or delays or higher than expected costs in obtaining them.
- Disruptions to or unavailability of critical information technology systems or services resulting from accidents or malicious acts.

#### Our business could be adversely affected by the failure or unavailability of certain critical assets or infrastructure.

We rely on certain critical assets and infrastructure to produce and to transport our products to our customers. These critical assets include mines, industrial facilities, ports, railways, roads and bridges. The failure or unavailability of any critical asset, whether resulting from natural events or operational issues, could have a material adverse effect on our business.

Substantially all of our iron ore production from the Northern System is transported from Carajás, in the Brazilian state of Pará, to the port of Ponta da Madeira, in the Brazilian state of Maranhão, through the Carajás railroad (EFC). Any interruption of the Carajás railroad or of the port of Ponta da Madeira could significantly impact our ability to sell our production from the Northern System. With respect to the Carajás railroad, there is particular risk of interruption at the bridge over the Tocantins River, in which the trains run on a single line railway. In the port of Ponta da Madeira, there is particular risk of interruption at the São Marcos access channel, a deep-water channel that provides access to the port. Also, any failure or interruption of our long-distance conveyor belt used to transport our iron ore production from the S11D mine to the beneficiation plant, could adversely impact our operations at the S11D mine.

## Our business is subject to health, safety, and environmental incidents.

The viability of our business is intrinsically connected to the well-being of the environment, workers, and communities in which we operate. Our activities involve the use, handling, storage, discharge, and disposal of hazardous substances into the environment and the use of natural resources, resulting in significant risks and potential adverse impacts on people and the environment, including fire, explosion, toxic gas leaks, spilling or seepages of polluting substances or other hazardous materials, rockfalls, incidents involving dams, failure of other operational structures. Regarding occupational risks, our activities involve hazard and risks associated with mobile equipment, vehicles or machinery and other industrial equipment that can generate incidents and potentially fatal accidents. Such events may be associated with deficiencies in hazard identification, risk assessment, implementation of controls, and risk management. Once these risks materialize, they could result in significant environmental and social impacts, human rights violations, damage to or destruction of mines or production facilities, injuries, illness and fatalities, involving employees, contractors or community members near our operations, as well as delays in production, monetary losses and possible legal liability. Additionally, our employees may be exposed to tropical and contagious diseases that may affect their health and safety, and we have corporate guidelines to mitigate these risks. Notwithstanding our standards, policies, controls and monitoring procedures, our operations remain subject to incidents that could adversely impact our business, stakeholders, reputation or violate human rights.

Our business may be adversely affected by social, cultural, environmental and health and safety regulation, including regulations pertaining to climate change.

Nearly all aspects of our activities, products and services associated with capital projects and operations, including mine closure activities, around the world are subject to social, environmental and health and safety regulations, which may expose us to increased liability or increased costs. These regulations require us to have environmental licenses, permits and authorizations for our operations and projects, and to conduct environmental and social impact assessments, including a hazard identification and risk analysis, in order to get approval for our projects and permission for initiating

construction and continuing operating. Significant changes to existing operations are also subject to these requirements.

In connection with our authorizations, licenses and permits, we may be subject to restrictions relating to the operation and maintenance of dams, protection of communities, including Indigenous People, protection of caves, fauna and flora, climate change, among others, which may require us to limit or modify our mining plans, having an impact on our production volumes, costs and reserves and resources. For more information on our mining concessions and other similar rights, see *Information on the Company—Regulatory Matters*. Difficulties in obtaining or renewing permits may lead to construction delays, cost increases, and may adversely impact our production volumes. Social, environmental and health and safety regulations also impose standards, procedures, monitoring and operational controls on activities relating to mineral research, mining, beneficiation, pelletizing activities, railway and marine services, ports, decharacterization, decommissioning, mine closure activities, distribution and marketing of our products. Such regulation may give rise to significant costs and liabilities. Litigation and legal and regulatory uncertainties relating to these, or other related matters may adversely affect our financial condition or cause harm to our reputation.

Social, environmental and health and safety regulations in many countries in which we operate have become stricter in recent years, and it is possible that more regulation or more stringent enforcement of existing regulations will adversely affect us by imposing restrictions on our activities, products, and assets, creating new requirements for the issuance or renewal of environmental licenses and labor authorizations, resulting in licensing and operation delays, raising our costs or requiring us to engage in expensive reclamation efforts. All these factors may affect our practices and result in costs or expense increase, require us to new capital expenditures, restrict or suspend operations, write down or write off assets or reserves and resources.

Another aspect that can interfere with business directly or indirectly is the political and social scenario in the territories where we operate. For a discussion of the rules relating to licensing and operations of dams following the tailings dam collapse in Brumadinho, see *Information on the Company—Regulatory Matters—Brazilian Regulation of Mining Dams*. For a discussion of the rules relating to the protection of caves in Brazil, which may require us to limit or modify our mining plans from time to time, see *Information on the Company—Regulatory Matters*. For a discussion of national policies and international regulations regarding climate change, which may affect a number of our businesses in various countries, see *Information on the Company—Regulatory Matters—Environmental Regulations*. For a discussion of the 2020 regulatory initiatives of Standard of the International Maritime Organization (IMO) prohibiting high sulfur fuel oil, as well as IMO's goals on greenhouse gas reductions in the industry, see *Information on the Company—Regulatory Matters—Environmental Regulations*.

#### Labor disputes may disrupt our operations from time to time.

A substantial number of our employees, and some of the employees of our subcontractors, are unionized and governed by collective bargaining agreements or other labor arrangements that require regular renegotiation. Strikes or other labor disruptions at any of our operations could adversely affect operational efficiency, delay project completion, and increase project costs. For more information about labor relations, see *Management and Employees—Employees*. Additionally, our operations could be impacted by labor disputes affecting third-party suppliers that provide us with essential goods or services.

#### Our operations could be materially adversely impacted by pandemics, epidemics, or disease outbreaks.

Disruptions caused by pandemics, epidemics or disease outbreaks, could materially adversely impact our financial condition, results of operations, cash flows, and competitive position, particularly as it relates to rising costs and supply chain delays and disruptions. Measures taken by governmental authorities in response to such events may also impact our business, including upon restrictions to our operations, lockdowns, shutdowns, reduced inspections, assessments and authorizations, among other difficulties. We cannot predict when and if any such events will occur and evolve, neither their scope and duration, and therefore cannot estimate the potential impact in our financial condition, results of operations, cash flows and competitive position.

#### We may not have adequate insurance coverage for some risks.

Our businesses are generally subject to a number of risks and hazards, which could have impact on people, assets and the environment. The insurance we maintain against risks that are typical in our business may not provide adequate coverage. Insurance against some risks (including liabilities for environmental damages, damages resulting from dams' breaches, spills or leakage of hazardous substances and interruption of certain business activities) may not be available at a reasonable cost, or at all. Even when it is available, we may self-insure where we determine that is more cost-effective to do so. As a result, accidents or other negative developments involving our mining, production or transportation facilities may not be covered by insurance and could have a material adverse effect on our operations.

#### **FINANCIAL RISKS**

Lower cash flows, resulting from a decrease in prices of our products, may adversely affect our credit ratings and the cost and availability of financing.

A decline in the prices of our products may adversely affect our future cash flows, credit ratings and our ability to secure financing at attractive rates. It may also negatively affect our ability to fund our capital investments, including disbursements required to remediate and compensate damages resulting from the dam collapse in Brumadinho, provide the financial assurances required to obtain licenses in certain jurisdictions, pay dividends and comply with the financial covenants in some of our long-term debt instruments. See *Operating and Financial Review and Prospects—Liquidity and capital resources*.

#### The prices for our products are subject to volatility, which may adversely affect our business.

Global prices for metals are subject to significant fluctuations and are affected by many factors, including actual and expected global macroeconomic and political conditions, regional and sectorial factors, levels of supply and demand, the availability and cost of substitutes, inventory levels, technological developments, regulatory and international trade matters, investments by commodity funds and others and actions of participants in the commodity markets. Sustained low market prices for the products we sell may result in the suspension of certain of our projects and operations, decrease in our mineral reserves and resources, impairment of assets, and may adversely affect our cash flows, financial position and results of operations. The price of our products could be subject to volatility in 2024 in case of a slower growth of the Chinese economy.

Demand for our iron ore and nickel products depends on global demand for steel. Iron ore and iron ore pellets, which together accounted for 80% of our 2023 net operating revenues from continuing operations, are used to produce carbon steel. Nickel, which accounted for 12% of our 2023 net operating revenues from continuing operations, is used mainly to produce stainless and alloy steels. The prices of different steel products and the performance of the global steel industry are highly cyclical and volatile, and these business cycles in the steel industry affect demand and prices for our products. In addition, vertical backward integration of the steel and stainless-steel industries and the use of scrap could reduce the global seaborne trade of iron ore and primary nickel. The demand for copper is affected by the demand for copper wire, and a sustained decline in the construction industry could have a negative impact on our copper business. Copper products accounted for 6% of our 2023 net operating revenues from continuing operations.

We are mostly affected by movements in iron ore prices. For example, a price reduction of US\$1 per dry metric ton unit (dmt) in the average iron ore price would have reduced our operating income for the year ended December 31, 2023, by approximately US\$279 million. Average iron ore prices significantly changed in the last five years, from US\$93.4 per dmt in 2019, US\$108.9 per dmt in 2020, US\$159.5 per dmt in 2021, US\$120.1 per dmt in 2022 and US\$119.7 per dmt in 2023, according to the average Platts IODEX (62% Fe CFR China). On January 31, 2024, the year-to-date average Platts IODEX iron ore price was US\$135.1 per dmt. See *Operating and Financial Review and Prospects—Overview—Major Factors Affecting Prices*.

Changes in exchange rates for the currencies in which we conduct operations could adversely affect our financial

#### condition and results of operations.

A substantial portion of our revenues, trade receivables and debt are denominated in U.S. dollars, and given that our functional currency is the Brazilian *real*, changes in exchange rates may result in (i) losses or gains on our net U.S. dollar denominated indebtedness and accounts receivable and (ii) fair value losses or gains on currency derivatives we use to stabilize our cash flow in U.S. dollars. In 2023, we had net foreign exchange losses of US\$324 million vs. net foreign exchange losses of US\$398 million in 2022. In addition, changing values of the Brazilian *real*, the Canadian dollar, the Indonesian rupiah, the Chinese *yuan* and other currencies against the U.S. dollar affects our results since a relevant portion of our costs of goods sold is denominated in currencies other than the U.S. dollar, principally the *real* (47.6% in 2023) and the Canadian dollar (6.4% in 2023), while our revenues are mostly U.S. dollar denominated. We expect currency fluctuations to continue to affect our financial income, expense and cash flow generation.

As of January 31, 2024, the U.S. dollar commercial selling rate published by the Central Bank was R\$4.9535 per US\$1.00, which represents a 5.1% decrease as compared to the selling rate of R\$5.2177 per US\$1.00 as of December 31, 2023. Significant volatility in currency prices, among other factors, may also result in disruption of foreign exchange markets, which could limit our ability to transfer or to convert certain currencies into U.S. dollars and other currencies for the purpose of making timely payments of interest and principal on our indebtedness. The central banks and governments of the countries in which we operate may institute restrictive exchange rate policies in the future and impose taxes on foreign exchange transactions.

#### Higher energy costs, energy shortages or freight cost may adversely affect our business.

Costs of fuel oil, gas and electricity are a significant component of our cost of production, representing 10.0% of our total cost of goods sold in 2023. To fulfill our energy needs, we rely on the following sources: oil by-products, which represented 34.6% of total energy needs in 2023, electricity 30.6%, natural gas 16.3%, coal 15.1%, and other energy sources 3.4%.

Electricity costs represented 3.2% of our total cost of goods sold in 2023. If we are unable to secure reliable access to electricity at acceptable prices, we may be forced to curtail production or may experience higher production costs, either of which would adversely affect our results of operations. We face the risk of energy shortages in the countries where we have operations and projects, due to stress of infrastructure, high demand or weather conditions, such as floods or droughts. Future shortages, and government efforts to respond to or prevent shortages, may adversely impact the cost or supply of electricity for our operations.

Cost of freight is a significant component of our cost of production, representing 17.6% of our total cost of goods sold in 2023. To fulfill our freight needs, we rely on a fleet of dedicated vessels, which protect us from most of the volatility of the freight market, and on vessels chartered on the spot market.

#### PRODUCTION PLANNING RISKS

Our projects are subject to risks that may result in increased costs or delay in their implementation.

We are investing to maintain and further increase our production and logistics capabilities. We regularly review the economic viability of our projects. As a result of this review, we may decide to postpone, suspend or interrupt the implementation of certain projects. Our projects are also subject to a number of risks that may adversely affect our growth prospects and profitability, including the following:

- We may not be able to obtain financing at attractive rates.
- We may encounter delays or higher than expected costs in obtaining the necessary equipment or services and in implementing new technologies to build and operate a project.
- Our efforts to develop projects on schedule may be hampered by inefficient project management and/or a lack of infrastructure, including reliable telecommunications services and power supply.
- Suppliers and contractors may fail to meet their contractual obligations to us.

- We may fail to obtain or renew the required permits and licenses to build a project, or we may experience delays or higher than expected costs in obtaining or renewing them.
- Changes in market conditions or regulations may make a project less profitable than expected at the time we initiated work on it.
- There may be incidents during project implementation.
- We may face shortages of skilled personnel.

Concessions, authorizations, licenses and permits are subject to expiration, limitation on renewal and various other risks and uncertainties.

Our operations depend on authorizations, concessions and licenses from governmental regulatory agencies and other authorities in the countries in which we operate. We are subject to laws and regulations in many jurisdictions that can change at any time, and changes in laws and regulations may require modifications to our technologies and operations and result in unanticipated capital expenditures. We are also exposed to political risk in our relationship with governmental and regulatory authorities that issue these authorizations, concessions and licenses.

Some of our mining concessions are subject to fixed expiration dates and might only be renewed a limited number of times for a limited period. Apart from mining concessions, we may need to obtain various authorizations, licenses and permits from governmental or other regulatory bodies in connection with the planning, maintenance, operation and closure of our mines and related logistics infrastructure, which may be subject to fixed expiration dates or periodic review or renewal. There is no assurance that renewals will be granted as and when sought, and there is no assurance that new conditions will not be imposed in connection with renewal. Fees for mining concessions might increase substantially due to the passage of time from the original issuance of each individual exploration license. If so, the costs of holding or renewing our mining concessions may render our business objectives not viable. Accordingly, we need to continually assess the mineral potential of each mining concession, particularly at the time of renewal, to determine if the costs of maintaining the concession are justified by the results of operations to date, and we might elect to let some of our concessions lapse. There can be no assurance that concessions will be obtained on terms favorable to us, or at all, for our future intended mining or exploration targets.

In several jurisdictions where we have exploration projects, we may be required to retrocede to the state a certain portion of the area covered by the exploration license as a condition to renewing the license or obtaining a mining concession. This requirement can lead to a substantial loss of part of the mineral deposit originally identified in our feasibility studies.

We are also subject to laws and regulations and acts by authorities, related to dams, caves, Indigenous People and Traditional Communities that may limit or modify our mining plans, impact our production volumes, costs and reserves and resources. For more information on mining concessions and other similar rights, see *Information on the Company—Regulatory Matters*.

Our mineral reserve and resource estimates may materially differ from the volume of materials that we are actually able to recover; our estimates of mine life may prove inaccurate; more stringent regulations, market price fluctuations and changes in operating and capital costs may render certain mineral reserves and resources uneconomical to mine; and we may not be able to replenish our mineral reserves.

There are numerous uncertainties inherent in estimating quantities of mineral resources and mineral reserves in projecting potential future rates of mineral production, including factors beyond our control. Reduction in our mineral resources and mineral reserves may affect our future production and cash generation, impact depreciation and amortization rates, and result in asset write-downs or write-offs, which may have an adverse effect on our financial performance.

Below are the key risks relating to our mineral resources and mineral reserves:

- Reporting and estimates of mine life involve estimating deposits of minerals that cannot be measured in an exact manner, and the accuracy of any estimate is a function of the quality of available data, engineering, market prices of minerals and metals, more stringent regulations, costs estimates, investments, geotechnical analysis, geological interpretation and judgment. No assurance can be given that the indicated volume of ore will be recovered or that it will be recovered at the rates we anticipate. We review our mineral resources and reserves estimates from time to time in light of updated information and changes in regulatory framework (including conditions imposed by environmental laws and regulations), which may result in a reduction of our reported mineral resources and mineral reserves. See *Information on the Company—Reserves and Resources* and —Regulatory Matters.
- Difficulties or the inability to obtain licenses for new operations, supporting structures or activities (such as dams), or to renew our existing licenses, can cause a reduction of our mineral resources that could be converted into mineral reserves.
- Once mineral deposits are discovered, it can take several years from the initial phases of drilling until
  production is possible, during which the economic feasibility of production may change. If a project proves
  not to be economically feasible by the time, we are able to exploit it, we may incur substantial losses and be
  obliged to take write-downs or at least to downgrade its mineral reserves into mineral resources categories.
  In addition, potential changes or complications involving metallurgical and other technological processes
  arising during the life of a project may result in delays and cost overruns that may render the project not
  economically feasible by the time of the reporting.
- We engage in mineral exploration, which is highly uncertain in nature, involves many risks and frequently is non-productive. Our exploration programs, which involve significant expenditures, may fail to result in the mineral resources definition suitable for expansion or replacement of mineral reserves depleted by current production. If we do not develop new mineral resources and reserves, we will not be able to sustain our current level of production beyond the remaining lives of our existing mines.
- Mineral reserves are gradually depleted in the ordinary course of a given open pit or underground mining operation. As mining progresses, distances to the primary crusher and to waste deposits become longer, pits become steeper, mines may move from being open pit to underground, and underground operations become deeper. In addition, for some types of deposits, mineralization grade decreases and hardness increase at greater depths. As a result, over time, we usually experience rising unit extraction costs with respect to each mine, or we may need to make additional investments, including adaptation or construction of processing plants and expansion or construction of tailings dams. Several of our mines have been operating for long periods, and we will likely experience rising extraction costs per unit in the future at these operations in particular.

#### **TALENT MANAGEMENT RISKS**

Our performance and ability to achieve our ambitions and to maintain our competitive position is dependent on our culture and our capacity to attract, develop and retain skilled and experienced talented professionals.

Since 2019, we have been promoting a transformation of our culture, which we believe is fundamental to the implementation of our business strategy and our ambitions. Our ability to attract, develop and retain experienced and talented professionals is also dependent on this corporate culture transformation. If we fail to achieve our culture transformation goals and to attract, develop and retain talents, our reputation, performance and competitive position may be adversely impacted.

## **SUSTAINABILITY RISKS**

Natural disasters may cause severe damage to our operations and projects in the countries where we operate and may have a negative impact on our sales to countries affected by such disasters.

Natural disasters, such as windstorms, droughts, floods, earthquakes and tsunamis may adversely affect our operations, projects and people in the countries where we operate and may cause a contraction in sales to countries adversely affected due to, among other factors, power outages and the destruction of industrial facilities and infrastructure.

Climate change may pose both acute and chronic physical risks, including potential damage to our assets, operational interruptions, and supply chain disruptions. We continuously assess the exposure to increased incidence and intensity of atmospheric discharges, changes in rainfall patterns, higher temperatures, floods, droughts, water shortages and sea level rise on assets such as ports, railways, mining facilities, processing plants and surrounding communities. We also continuously evaluate the exposure of regions and communities where our future operations will be located. Due to the complexity and uncertainties of physical risk evaluation process, there may be additional risks that are not currently known or assessed, which could adversely impact our operations. In recent years, we have occasionally determined that force majeure events occurred because of severe weather on our mining and logistics activities.

Transitioning to a lower-carbon economy may entail extensive policy, legal, technology, and market changes to address mitigation and adaptation requirements related to climate change.

As a global mining company, we are exposed to various risks in the transition to a lower-carbon economy across our operations, supply chain, and downstream industries. These risks stem from our commitment to reducing greenhouse gas (GHG) emissions in the short, medium, and long term, which requires us to make significant investments and incur significant expenses, as well as our ability to adapt during the economic transition needed to limit global warming.

As part of global value chains, and with evolving policy actions around climate change, we face uncertainty and potential misalignment between national and regional governments and sectoral actions. We are exposed to significant financial burdens to comply with and adapt to new regulations and standards. Also, we have publicly shared multiple ESG initiatives and goals, which makes us subject to enhanced scrutiny from our investors, regulators and the public in general. A number of factors outside our control that may prevent us from achieving these goals. Our failure to make progress in these areas on a timely basis, or revisions of our initiatives and goals, could adversely affect our businesses, our access to capital and reputation.

We continuously monitor identified transition risks, as (i) the lack of incentives and technological transfer to decarbonize hard-to-abate sector in developing and emergent economies, (ii) carbon leakage due to economic protectionism and burdensome cost increase, (iii) reputational impact and climate litigation in case of non-achievement of commitments, and (iv) delays in the adoption of public policies related to the transition to a low-carbon economy, which could impact the demand for metals and minerals.

Disagreements with local communities could adversely impact our business and reputation.

Disputes with communities where we operate may arise from time to time. Incidents involving mines, industrial facilities and related infrastructure may impact the communities where we operate. In some instances, our operations and mineral reserves and resources are located on or near Indigenous or traditional territories. Some of our mining and other operations are located in areas where land title may be subject to disputes or uncertainties, or in areas claimed for other uses, such as agriculture. In alignment with our commitment to meaningful stakeholder engagement, we consult and negotiate with the groups as part of the process to obtain licenses required to operate, to mitigate impacts on our operations or to obtain consensual access to the lands. Disagreements or disputes with local communities and groups, including Indigenous Peoples, Quilombolas communities, and other local communities must be managed in order to avoid delays in obtaining licenses, increases in budget, violations of human rights, and other negative impacts, and failure or difficulties in effectively managing such issues may adversely impact our business and operations. See *Information on the Company—Regulatory Matters* and *Additional Information—Legal Proceedings*.

## STRATEGIC RISKS

Geopolitical tensions and military hostilities, including the ongoing military conflicts between Russia and Ukraine,

and in the Middle East, and the economic sanctions and/or disruptions to regional or global supply chains due to these conflicts may materially adversely impact our business.

Our business is subject to external risk factors related to our global operations and the global profile of our client portfolio and supply chains. U.S. and global markets are experiencing volatility and disruption following the escalation of geopolitical tensions, notably, in connection with the military conflict between Russia and Ukraine and in the Middle East.

The resulting economic sanctions imposed by the United States, the European Union, the UK and other countries as a direct consequence of the war between Russia and Ukraine may impact supply chains and lead to market disruptions. These factors may have impacts on our production and sales, result in additional costs and expenses, and eventually adversely impact our financial conditions or results of operations.

Any further escalation of the Russia-Ukraine conflict, Middle East conflicts, or any other new conflict, especially in countries where we operate, could lead to impacts which may adversely affect our business. These impacts might include disruption of international trade flows, extreme market pricing volatility (particular affecting the energy sector), and potential effects on regional and global shipping routes. Additionally, prices for shipping and maritime insurance could be affected, and we may face regulatory and contractual uncertainties.

Our business is exposed to the cyclicality of global economic activity and requires significant investments of capital.

As a mining company, we are a supplier of industrial raw materials. Industrial production is cyclical and volatile, which affects demand for minerals and metals. At the same time, investment in mining requires a substantial amount of funds to replenish reserves and resources, expand and maintain production capacity, build infrastructure, preserve the environment, prevent fatalities and occupational hazards and minimize social impacts. Sensitivity to industrial production, together with the need for significant long-term capital investments, are important sources of risk for our financial performance and growth prospects.

We may not be able to adjust production volume in a timely or cost-efficient manner in response to changes in demand. Lower utilization of capacity during periods of weak demand may expose us to higher unit production costs since a significant portion of our cost structure is fixed in the short-term due to the capital intensity of mining operations. In addition, efforts to reduce costs during periods of weak demand could be limited by labor regulations or previous labor or government agreements. Conversely, during periods of high demand, our ability to rapidly increase production capacity is limited, which could prevent us from meeting demand for our products. We may be unable to complete expansions and greenfield projects in time to take advantage of rising demand for iron ore, nickel or other products. When demand exceeds our production capacity, we may meet excess customer demand by purchasing iron ore fines, iron ore pellets or nickel from third parties processing and reselling it, which would increase our costs and narrow our operating margins. If we are unable to satisfy excess customer demand in this way, we may lose customers. In addition, operating close to full capacity may expose us to higher costs, including demurrage fees due to capacity restraints in our logistics systems.

Adverse economic developments in China could have a negative impact on our revenues, cash flow and profitability.

China has been the main driver of global demand for minerals and metals over recent decades. In 2023, Chinese demand represented 77% of global demand for seaborne iron ore, 62 % of global demand for nickel and 56 % of global demand for copper. The percentage of our net operating revenues attributable to sales to customers in China was 52 % in 2023. Therefore, any contraction of China's economic growth or change in its economic profile, or changes in the political or sanctions environment globally could result in lower demand for our products, leading to lower revenues, cash flow and profitability. Underperformance in the Chinese real estate and infrastructure sectors, the largest consumer of carbon steel in China, would also negatively impact our results. COVID-19-related and other pandemic control measures, such as shutdowns resulting from localized outbreaks, could potentially impact the industrial activity and supply chain.

#### Development of new battery technologies using less nickel may impact the demand of our nickel products.

Global demand for metal for batteries is subject to evolving battery chemistry technologies, which are affected by many factors, including cost, performance, safety, material availability, and consumer preferences, as well as governmental regulation. Sustained production and consumption of non-nickel battery chemistries from end-use demand markets could result in lower nickel demand, reduced prices, postponements of certain projects, and a decrease in production levels. Competitive products in the market have existed for years and with end-use customers, particularly electric vehicle original equipment manufacturer, increasingly adopting a broad and efficient portfolio of battery chemistries. New battery technologies could overtake current technologies, including nickel-based chemistries, having a negative impact in our nickel business.

Development of low carbon emission technologies that reduce or dismiss the usage of high-quality ores may increase the demand for low grade iron ore and could impact the value of our iron ore products.

Decarbonization requires reducing  $CO_2$  emissions. New technologies in iron and steel sector are being developed to reduce and deliver net zero emissions. Due to their characteristics, such technologies can demand a variety of iron ore grades according to each process. Technologies that can allow the competitive use of lower grade iron ores could reduce the relative value in use of our higher-grade portfolio and have a negative impact on the demand and premium of our iron ore products. We continue to monitor disruptive technologies and market trends to deliver appropriate supply answers.

Our business could be adversely affected by the performance of our counterparties, contractors, joint venture partners or joint ventures we do not control.

Customers, suppliers, contractors, financial institutions, joint venture partners and other third parties may fail to perform existing contracts and obligations, which may unfavorably impact our operations and financial results. The ability of these third parties to perform their obligations may be adversely affected in times of financial stress and economic downturn.

Important parts of our iron ore, pelletizing, nickel, copper, energy and other businesses are held through joint ventures. This may reduce our degree of control, as well as our ability to identify and manage risks. Our forecasts and plans for these joint ventures and consortia assume that our partners will observe their obligations to make capital contributions, purchase products and, in some cases, provide skilled and competent managerial personnel. If any of our partners fails to observe its commitments, the affected joint venture or consortium may not be able to operate in accordance with its business plans, or we may have to increase the level of our investment to implement these plans.

Some of our investments are controlled by partners or have separate and independent management. These investments may not fully comply with our standards, controls and procedures, including our health, safety, environment and human rights standards. Failure by any of our contractors, partners or joint ventures to adopt adequate standards, controls and procedures could lead to higher costs, reduced production or environmental and human rights related litigation, health and safety incidents or accidents, which could adversely affect our results and reputation.

#### **CYBER RISKS**

Cyber-attacks and other cyber threats may adversely affect our business and reputation.

We are exposed to a wide range of cybersecurity threats, including common industry attacks such as ransomware and digital fraud, as well as more sophisticated and coordinated efforts known as advanced persistent threats. These and other threats may result in the disclosure or theft of sensitive information, loss of data integrity, misappropriation of funds and disruptions to or interruption in our business operations and impact our ability to disclose financial results.

The sophistication of the threats continues to evolve and grow, including the risk associated with the use of emerging technologies, such as artificial intelligence, robotics, smart devices and remote working solutions.

We have been in the past and may be in the future the target of attempts to gain unauthorized access to information technology and operational technology by external and malicious threat agents. The improper conduct of our employees or others working on behalf of us who have access to our existing digital landscape and sensitive information could also adversely affect our business. Disruption of critical cybersecurity controls, whether caused by obsolescence, technical failures, negligence, accident, or cyber-attacks, may harm our reputation and have a material adverse effect on our operational performance, earnings and financial condition.

We are subject to laws and regulations relating to data protection and privacy of personal data, including, but not limited to the European Union's General Data Protection Regulation (GDPR) and Brazilian *Lei Geral de Proteção de Dados* (LGPD), as well as the Personal Information Protection Law (PIPL) of China. Any failure to comply with laws and regulations related to the protection of personal data may result in proceedings or actions against us, the imposition of fines or penalties or damage to our reputation, which could have an adverse effect on us and our business, reputation and results of operations. For information on our cybersecurity risk management, strategy and governance, see *Additional Information—Cybersecurity—Risk Management and —Strategy and —Governance.* 

## LEGAL, POLITICAL, ECONOMIC, SOCIAL AND OTHER REGULATORY RISKS

Legal proceedings and investigations could have a material adverse effect on our business.

We are involved in legal proceedings in which adverse parties have sought injunctions to suspend certain of our operations or claimed substantial amounts against us. Under Brazilian law, a broad range of conduct that could be considered to be in violation of Brazilian environmental, labor or tax laws can be considered criminal offenses. Accordingly, our executive officers, employees and, in certain cases, we and our subsidiaries could be subject to criminal investigations and criminal proceedings in connection with allegations of violation of environmental, labor, human rights or tax laws.

Defending ourselves in these legal proceedings may be costly and time consuming. Possible consequences of adverse results in some legal proceedings include suspension of operations, payment of significant amounts, triggering of creditor remedies and damage to our reputation, which could have a material adverse effect on our results of operations or financial condition. For more information, see *Additional Information—Legal Proceedings*.

In addition to the investigations and legal proceedings relating to the dam collapse in Brumadinho, as a shareholder of Samarco, we also face the consequences of the failure of the Fundão tailings dam in November 2015. We are involved in multiple legal proceedings and investigations relating to the collapse of the Fundão tailings dam. Tax authorities or other creditors of Samarco may attempt to recover from us amounts due by Samarco, if Samarco is unable to fulfill its obligations or is unable to pay its debt. Failure to contain the remaining tailings in Samarco's dams could cause additional environmental damages, additional impacts on our operations, and additional claims, fines and proceedings against Samarco and us. We have been funding Fundação Renova to support certain remediation measures undertaken by Samarco. If Samarco is unable to generate sufficient cash flows to fund the remediation measures required under these agreements, we will be required to contribute with the funding of these remediation measures. See *Overview—Business Overview—Responses to the Collapse of Samarco's Tailings Dam in Minas Gerais* and *Additional Information—Legal Proceedings*.

Our governance, internal controls and compliance processes may fail to prevent breaches of legal, regulatory accounting, ethical or governance standards.

We operate in a global environment, and our activities extend over multiple jurisdictions and complex regulatory frameworks, with increasing enforcement activities worldwide. We are required to comply with a wide range of laws and regulations in the countries where we operate or do business, including anti-corruption, international sanctions, anti-money laundering, data protection, privacy of personal data, and related laws and regulations. Our governance

and compliance processes, which include the review of internal control over financial reporting, may not timely identify or prevent future breaches of legal, regulatory, accounting, governance or ethical standards. We may be subject to breaches of our code of conduct, anti-corruption policies, human rights policies or other internal policies, or breaches of business conduct protocols and to instances of fraudulent behavior, corrupt practices and dishonesty by our employees, contractors or other agents. This risk is heightened by the fact that we have a large number of contracts with local and foreign suppliers, as well as by the geographic distribution of our operations and the wide variety of counterparties involved in our business. Our failure to comply with applicable laws and other standards could subject us to investigations by authorities, litigation, fines, loss of operating licenses, disgorgement of profits, involuntary dissolution and reputational harm.

We could be adversely affected by changes in government policies or by trends such as resource nationalism, including the imposition of new taxes or royalties on mining activities.

Mining is subject to government regulation, including taxes and royalties, which can have a significant financial impact on our operations. In the countries where we operate, including Brazil, we are exposed to varying probabilities of potential renegotiation, annulment, cancellation, or mandatory modification of existing contracts and licenses, changes in local laws, regulations, and policies, as well as audits and reassessments. We may also face risks relating to expropriation or nationalization of property, foreign exchange controls, and capital ownership requirements related to mining activities. We are also subject to new taxes or increases in existing taxes and royalty rates, reductions in tax exemptions and benefits, renegotiation of tax stabilization agreements or changes in the basis on which taxes are calculated in a manner that is unfavorable to us. Governments that have committed to provide a stable taxation or regulatory environment may alter those commitments or shorten their duration. We also face the risk of having to submit to the jurisdiction of a foreign court or arbitration panel or having to enforce a judgment against a sovereign nation within its own territory. See *Information on the Company—Regulatory Matters—Royalties and Other Taxes on Mining Activities*.

We are also required to meet domestic beneficiation requirements in certain countries, such as local processing rules, export taxes or restrictions or charges on unprocessed ores. The imposition of or increase in such requirements, taxes or charges can significantly increase the risk profile and costs of operations in those jurisdictions. We and the mining industry are subject to rising trends of resource nationalism in certain countries in which we operate that can result in constraints on our operations, increased taxation or even expropriations and nationalizations.

As a supplier of iron ore, nickel and other raw materials to the global integrated steel industry and to other metal-consuming sectors such as battery production and other specified, industrial end-uses we are subject to additional risk from the imposition of duties, tariffs, import and export controls and other trade barriers impacting our products and the products our customers produce. Global trade is subject to a growing trend of increased trade barriers, which could exacerbate commodities' price volatility and in turn result in instability in the prices of our products.

Changes in Brazilian fiscal policies and tax laws could have an adverse effect on our financial condition and results and on investments in our securities.

The Brazilian government has frequently implemented and may continue to implement changes in its fiscal policies, including, but not limited to tax rates, fees, sectoral charges and occasionally the collection of temporary contributions. Changes in tax laws and in the interpretation of tax laws by Brazilian tax authorities and courts may occur and may result in tax increases and revocation of tax exemptions. Brazilian legislators are currently debating a comprehensive tax reform, which may include the elimination or unification of certain taxes, the creation of new taxes, the increase of existing taxes and contribution rates, the revocation of income tax exemptions on the distribution of profits and dividends and changes relating to interest on net equity. The approval of these legislative proposals or changes in fiscal policies, tax laws and interpretations may impact our tax obligations and may have a material adverse effect on our financial condition and results, and on investments in our securities.

Political, economic and social conditions in the countries in which we have operations projects, customers or suppliers, could adversely impact our business.

Our financial performance may be negatively affected by regulatory, political, economic and social conditions in countries in which we have significant operations or projects. In many of these jurisdictions, we are exposed to various risks such as political instability, political movements for protectionism or for greater vertical integration of value chains, bribery, cyber-attacks, extortion, corruption, robbery, sabotage, kidnapping, civil strife, human rights violation, acts of war, guerilla activities, piracy in international shipping routes and terrorism. These issues may adversely affect the economic and other conditions under which we operate in ways that could have a materially negative effect on our business.

In Brazil, where a significant part of our operations is concentrated, the federal government's economic policies may have important effects on Brazilian companies, including us, and on market conditions and prices of securities of Brazilian companies. Our financial condition and results of operations may be adversely affected, for instance, by the following factors and the Brazilian federal government's response to these factors:

- exchange rate movements and volatility;
- inflation and high interest rates;
- financing of the current account deficit;
- liquidity of domestic capital and lending markets;
- tax policy;
- pension, tax and other reforms;
- political instability resulting from allegations of corruption involving political parties, elected officials or other public officials; and
- other political, diplomatic, social and economic developments in or affecting Brazil.

Historically, the country's political situation has influenced the performance of the Brazilian economy, and political crises have affected the confidence of investors and the general public, which resulted in economic deceleration, downgrading of credit ratings of the Brazilian government and Brazilian issuers, and heightened volatility in the securities issued abroad by Brazilian companies. Political instability may aggravate economic uncertainties in Brazil and increase volatility of securities of Brazilian issuers. Future economic, social and political developments in Brazil may impair our business, financial condition or results of operations, or cause the market value of our securities to decline.

# OTHER RISKS APPLICABLE TO OUR INVESTORS

The Brazilian Government has limited veto rights over certain company actions.

The Brazilian government owns 12 of our golden shares, granting it limited veto power over certain company actions, such as changes to our name, the location of our headquarters and our corporate purpose as it relates to mining activities. For a detailed description of the Brazilian government's veto powers, see *Additional Information—Bylaws—Common Shares and Golden Shares*.

We are exposed to significant influence of shareholders or group of shareholders.

Since 2020, we do not have a control group with voting rights that could permanently ensure the majority of votes at our general shareholders' meeting or the power to elect the majority of the members of our Board of Directors. Nonetheless, we are exposed to significant influence of some shareholders or groups of shareholders. The company could also be exposed to other forms of shareholder activism, with shareholder groups seeking to make us take actions that may not be consistent with our business strategy. This may require us to incur significant expenses and require significant time and attention from our management and Board of Directors, which could interfere with our ability to implement our business strategy and adversely affect our business and operating results.

Our investors may be located in jurisdictions outside Brazil and could seek to bring actions against us or our directors or officers in the courts of their home jurisdictions.

We are a Brazilian company, and the majority of our officers and directors are residents of Brazil. The vast majority of our assets and the assets of our officers and directors are likely to be located in jurisdictions other than the home jurisdictions of our foreign investors. It might not be possible for investors outside Brazil to effect service of process within their home jurisdictions on us or on our officers or directors who reside outside their home jurisdictions. In addition, a final conclusive foreign judgment will be enforceable in the courts of Brazil without a re-examination of the merits only if previously confirmed by the Brazilian Superior Court of Justice (Superior Tribunal de Justiça - STJ), and confirmation will only be granted if the foreign judgment: (i) fulfills all formalities required for its enforceability under the laws of the country where it was issued; (ii) was issued by a competent court after due service of process on the defendant, as required under applicable law; (iii) is not subject to appeal; (iv) does not conflict with a final and unappealable decision issued by a Brazilian court; (v) was authenticated by a Brazilian consulate in the country in which it was issued or is duly apostilled in accordance with the Convention for Abolishing the Requirement of Legalization for Foreign Public Documents and is accompanied by a sworn translation into Portuguese, unless this procedure was exempted by an international treaty entered into by Brazil; (vi) does not cover matters subject to the exclusive jurisdiction of the Brazilian courts; and (vii) is not contrary to Brazilian national sovereignty, public policy or good morals. Therefore, investors might not be able to recover against us or our directors and officers on judgments of the courts of their home jurisdictions predicated upon the laws of such jurisdictions.

# If ADR holders exchange ADSs for the underlying shares, they risk losing the ability to remit foreign currency abroad.

The custodian for the shares underlying our ADSs maintains a registration with the Central Bank of Brazil permitting the custodian to remit U.S. dollars outside Brazil for payments of dividends and other distributions relating to the shares underlying our ADSs or upon the disposition of the underlying shares. If an ADR holder exchanges its ADSs for the underlying shares, it will be entitled to rely on the custodian's registration for only five business days from the date of exchange. Thereafter, an ADR holder may not be able to obtain and remit foreign currency abroad upon the disposition of, or distributions relating to, the underlying shares unless it obtains its own registration under applicable regulation. For more information, see *Additional Information—Exchange Controls and Other Limitations Affecting Security Holders*. If an ADR holder attempts to obtain its own registration, it may incur expenses or suffer delays in the application process, which could delay the receipt of dividends or other distributions relating to the underlying shares or the return of capital in a timely manner.

The custodian's registration or any registration obtained could be affected by future legislative changes, and additional restrictions applicable to ADR holders, the disposition of the underlying shares or the repatriation of the proceeds from disposition and taxation of dividends could be imposed in the future.

ADR holders may not have all the rights of our shareholders and may be unable to exercise voting rights or preemptive rights relating to the shares underlying their ADSs.

ADR holders may not have the same rights that are attributed to our shareholders by Brazilian law or our bylaws, and the rights of ADR holders may be subject to certain limitations provided in the deposit agreement or by the securities intermediaries through which ADR holders hold their securities.

ADR holders do not have the rights of shareholders. They have only the contractual rights set forth for their benefit under the deposit agreements. ADR holders are not permitted to attend shareholders' meetings, and they may only vote by providing instructions to the depositary. In practice, the ability of a holder of ADRs to instruct the depositary as to voting will depend on the timing and procedures for providing instructions to the depositary either directly or through the holder's custodian and clearing system. With respect to ADSs for which instructions are not received, the depositary may, subject to certain limitations, grant a proxy to a person designated by us.

The ability of ADR holders to exercise preemptive rights is not assured, particularly if the applicable law in the holder's jurisdiction (for example, the Securities Act in the United States) requires that either a registration statement be effective or an exemption from registration be available with respect to those rights, as is in the case in the United States. We are not obligated to extend the offer of preemptive rights to holders of ADRs, to file a registration statement in the

United States, or to make any other similar filing in any other jurisdiction, relating to preemptive rights or to undertake steps that may be needed to make exemptions from registration available, and we cannot assure holders that we will file any registration statement or take such steps.

The legal protections for holders of our securities differ from one jurisdiction to another and may be inconsistent, unfamiliar or less effective than investors anticipate.

We are a global company with securities traded in several different markets and investors located in many different countries. The legal regime for the protection of investors varies around the world, sometimes in important ways, and investors in our securities should recognize that the protections and remedies available to them may be different from those to which they are accustomed in their home markets. We are subject to securities legislation in several countries, which have different rules, supervision and enforcement practices. The only corporate law applicable to our parent company is the law of Brazil, with its specific substantive rules and judicial procedures. We are subject to corporate governance rules in several jurisdictions where our securities are listed, but as a foreign private issuer, we are not required to follow many of the corporate governance rules that apply to U.S. domestic issuers with securities listed on the New York Stock Exchange, and we are not subject to the U.S. proxy rules.

# RISK MANAGEMENT

Our risk management is based on the Risk Management Policy and Standard, which defines the methodologies, guidelines, response strategy, governance, and responsibilities for addressing the identified present and emerging risks within the company. Our Risk Management Policy and Standard aims to:

- Promote a culture of risk management across our business.
- Support strategic planning and the sustainability of our business, optimizing capital allocation and enhancing asset management.
- Measure and monitor potential risks on a consolidated basis, considering diversification effects on our entire business.
- Evaluate the impact of new investments, acquisitions, and divestitures on our risk map.
- Map present and emerging risks to seek timely solutions that could mitigate possible negative impacts on our business objectives.

In 2023, we focused on ensuring the full adoption and maturity of our risk management methodology, as well as consolidating our risk management tools. Additionally, we implemented the concept of risk tolerance, establishing acceptable ranges of variation for our key risk indicators based on our strategy.

# **RISK GOVERNANCE STRUCTURE**

Our integrated risk governance practice is founded on the lines of defense model and based on globally recognized standards for risk management, including ISO 31000, ISO 55000, COSO-ERM, and the Risk-Based Process Safety (RBPS) system for operational safety. We periodically reassess our risk practices to ensure alignment with the strategic decisions, performance, and risk approach set by our Board of Directors.

Below, we list our main structures with a role in Risk Governance. For more information, see *Management and Employees—Management—Other Advisory Committees to the Board of Directors*.

**Audit and Risks Committee.** The Audit and Risks Committee has a major role advising the Board and monitors all matters related to risks. This includes ensuring the quality and integrity of our financial reports, maintaining compliance with legal, statutory, and regulatory requirements, verifying the adequacy of processes related to risk management, and overseeing the work of both our internal and independent auditors.

**Audit and Compliance Department.** The Audit and Compliance Department, which reports directly to the Board of Directors and is supervised by the Audit and Risks Committee, is composed of the Internal Audit, Corporate Integrity and Whistleblower Channel areas, the latter two being responsible for our Ethics & Compliance Program.

Our Ethics & Compliance Program has seven elements: (1) Governance to ensure autonomy and independence from others executive structures of the company; (2) Guidelines, based on the principles detailed in our Code of Conduct, Anti-Corruption normative documents, policies and procedures; (3) Communication & Training, to guide employees on how to face ethical dilemmas and make the best decisions in a responsible and ethical way; (4) Risks Analysis, to perform customized analyses and provide information to guide and support the decision-making of the business areas; (5) Monitoring & Control, to monitor our adherence to the Program's guidelines; (6) Whistleblower Channel to report cases of suspicion or ethical misconduct; and (7) Consequence Management to enable the application of disciplinary measures for confirmed misconduct inside the company.

The Whistleblower Channel is structured to guarantee confidentiality, protect whistleblower anonymity and the information for a fair investigation. The Whistleblower Channel offers all conditions for a report to be independently verified, and prohibits breaches of confidentiality, intimidation or retaliation against whistleblowers.

Any breaches of our Code of Conduct, policies and standards can be reported by anyone, including employees, contractors, suppliers, members of affected communities and other stakeholders, via our Whistleblower Channel. More information about Vale's Ethics & Compliance Program and its Whistleblower Channel, including the number of employees dismissed for misconduct, can be found in the Ethics & Compliance Annual Report, available on our website.

#### **MANAGEMENT OF SPECIFIC RISKS**

#### **Geotechnical Risks**

Geotechnical risk management is the structured approach we take to manage the risks of dams, slopes and ore piles collapses, with the potential to cause fatalities and impact the communities and the environment or interrupt our activities. Geotechnical risks are very significant to our business and are continuously monitored and duly integrated to our enterprise risk management. For more information, see *Overview—Business Overview—Business Strategy—Promote Sustainable Mining*.

# **Operational Risks**

Our approach to managing operational risks aims to systematically address potential failures and uncertainties in the production process. These risks can arise from within our operations or within a designated area for mining, processing, and transporting products, materials, and personnel. Operational risks often relate to the failure of physical integrity of assets used in production processes, which can lead to the unexpected release of hazardous materials or energy. This includes high severity incidents, known as Material Unwanted Events (MUEs).

For operational risks mapping, we apply different methodologies of Hazard Identification and Risk Analysis (HIRA), which were designed to map and analyze high-severity operational safety risks that required increased attention, identify and define performance criteria, establish assurance of appropriate critical controls, as well as mitigation plans. In the first phase, from 2019 to 2021, we assessed all our mines, processing plants, railways, and ports, and completed evaluations of high-risk tailings dams in 2022. This phase concentrated on scenarios that could impact human life and the environment. In the second phase, which started in 2022, we are reassessing these scenarios and including business interruption risks. This process is integrated into our production system and will be carried out every three to five years.

### Financial Risks

For a quantitative and qualitative disclosures about market risk, see note 20 to our consolidated financial statements.

# Market Risk

We are exposed to various market risk factors that can impact our cash flow. An assessment of the potential impact of the consolidated market risk exposure is performed periodically to support the decision-making process regarding the risk management strategy, which may incorporate financial instruments, including derivatives. The financial instrument portfolio is monitored on a monthly basis, enabling us to properly evaluate financial results and their impact on cash flow, and ensure correlation between the strategies implemented and the proposed objectives.

Considering the nature of our business and operations, the main market risk factors that we are exposed to are:

• Product prices and input costs. We are exposed to market risks associated with commodities price volatilities. We may enact risk mitigation programs in situations such as the following: (i) where there is a risk of financial distress; (ii) to support commercial activities and specific needs of our business segments; (iii) to ensure a minimum cash and/or value generation for certain businesses; and (iv) to protect from the increase of certain cost items, such as fuel oil used by chartered ships. These programs include predominantly forward transactions, futures contracts and options.

- Foreign exchange rates. Our cash flows are also exposed to the volatility of several currencies against the U.S. dollar and of interest rate on loans and financings. While part of our product prices is indexed to U.S. dollars, most of our investments and other disbursements, and a relevant portion of our costs are indexed to other currencies other than the U.S. dollar, principally the Brazilian *real* and the Canadian dollar. We also have debt instruments denominated in currencies other than U.S. dollars, mainly in Brazilian *reais*. We may use swaps and forward transactions to convert into U.S. dollars a portion of the cash outflows of these debt instruments, and of some other assets or liabilities denominated in currencies other than U.S. dollars.
- Interest rates. Our floating rate debt consists mainly of loans including export prepayments, commercial bank loans and multilateral organization loans. In general, the U.S. dollar floating rate debt is subject to changes to SOFR (Secured Overnight Financing Rate).

#### Credit Risks

We are exposed to credit risk arising from trade receivables, derivative transactions, guarantees, down payment for suppliers and cash investments. Our credit risk management process provides a framework for assessing and managing counterparties' credit risk and for maintaining our risk at an acceptable level.

We assign an internal credit rating and a credit limit to each counterparty using our own quantitative methodology for credit risk analysis, which is based on market prices, external credit ratings and financial information of the counterparty, as well as qualitative information regarding the counterparty's strategic position and history of commercial relations.

Based on the counterparty's credit risk, risk mitigation strategies may be used to manage our credit risk. The main credit risk mitigation strategies include non-recourse discount of receivables, insurance instruments, letters of credit, corporate and bank guarantees, mortgages, among others.

From a geographic standpoint, we have a diversified accounts receivable portfolio, with Asia, Europe and Brazil, the regions with the most significant exposure. According to each region, different guarantees can be used to enhance the credit quality of the receivables. We monitor the counterparty exposure in the portfolio periodically and we block additional commercial credit to customers in delinquency.

To manage the credit exposure arising from cash investments and derivative instruments, credit limits are approved to each counterparty to which we have credit exposure. We control the portfolio diversification and monitor different indicators of solvency and liquidity of our different counterparties that were approved for trading.

# **Production Planning Risks**

To mitigate production planning risks, our long-term planning monitors the lifecycle of mineral resources and geotechnical structures as well as timelines for development, licensing and implementation of new projects. Based on this, we work to prioritize engineering efforts of engineering and strengthen relationship with communities and environmental agencies in order to evolve with authorizations, environmental and social licenses to operate. We also invest in studies and research to support the sustainability of our operations.

# **Talent Management Risks**

To achieve our ambitions and remain competitive, we are actively pursuing a cultural transformation within our business. Our focus is on managing risks related to our people agenda, with priorities including attraction, development, retention, and succession planning for critical positions, all aimed at enhancing organizational performance. In addition, we believe that diversity and inclusion, with a focus on the latter, are strategic for the work environment we want. Implementing these measures will enhance our reputation as a reliable and sustainable company.

# Sustainability, including climate change and social and human rights risks

Climate Change

We assess both transition risks and physical risks related to climate change. Transition risks include regulatory changes at various levels, potential reputational issues related to our climate change performance, and disruptions from emerging technology. Physical risks involve operational impacts from extreme weather events intensified by climate change. We follow the recommendations of the Task Force on Climate-Related Financial Disclosures (TCFD).

For more information, please, see <a href="https://www.vale.com/esg/climate">https://www.vale.com/esg/climate</a>. Information on our website is not incorporated by reference in this annual report on Form 20-F.

# Social and Human Rights Risks

Social risks management involves the assessment of the socioeconomic characteristics of the communities with which we interact, how we fulfill our commitments to them, and how the potential impacts of our operations are perceived by these communities, including Indigenous Peoples and Traditional Communities. Human rights risk management involves the analysis of issues such as poor working conditions and modern slavery, child labour and sexual exploitation of children and adolescents, violations in labour relations, violations in communities and violation of human rights on a large scale related to our activities or value chain.

In 2023, we expanded and further enhanced our management of social and human rights risks. We began verifying social risks during our integrated management (VPS) assessments, including projects, based on the risks logged by our operational teams into the risk management system. We kept developing action plans and conducting inspections and due diligence, focusing on risks that could impact communities, their safety, ways of living, and human rights. Additionally, we perform human rights due diligence in our projects' operations and with our suppliers. The findings are incorporated into action plans, which we then monitor. We maintain a grievance mechanism and whistleblower channel to receive, register, and address demands from all stakeholders, through which risks can be brought forth and identified.

#### Cyber Risks

Cyber risk management is the approach taken to manage information security risks, such as data theft and leakage of information, technology assets unavailability and compromising data integrity. The increase on the threat landscape is a natural trend in our industry and the evolving risks in this space come from a variety of cyber threat actors like nation states, cyber criminals, hacktivists and insiders. We have experienced threats to the security of our information, but none of these had an impact on our business over the last three years.

We employ several measures to manage cyber risks in order to protect, detect and respond to cyber events including information security policies and standards, security protection technologies, detection and monitoring of threats, as well as testing of response and recovery procedures. To encourage vigilance among our employees we encourage a culture of cybersecurity awareness in the organization through a training program covering topics such as email phishing, information classification and other information security best practices. For more information on our measures to protect, detect and respond to cyber events, see *Additional Information—Cybersecurity*.

#### Legal, Political, Economic, Social and Other Regulatory Risks

#### Regulatory and Institutional Risks

Our Corporate Affairs team continuously assesses risks to identify institutional issues related to public policy formulation, territorial development, and regulatory and institutional environment enhancements. While our controls are standardized, we tailor our institutional approach to each identified risk.

Our main guidelines and controls, as outlined in our internal guidelines, include:

• Conducting and guiding all actions related to institutional and governmental relations in line with our Code of Conduct, Anti-Corruption Policy, Diversity and Inclusion Policy, and other pertinent regulations.

- Monitoring scenarios, trends and/or changes in regulatory issues and public policies that affect the business with our various technical areas.
- Engaging in constructive, transparent dialogues with institutional stakeholders on a technical level.
- Understanding and respecting the cultural, political, and socio-environmental contexts of each institutional stakeholder, and advising our other departments on any unique aspects.
- Preferring to conduct interactions with institutional stakeholders in a professional setting during business hours, and always involving more than one of our institutional representatives. If personal or social interactions occur, discussions of our professional affairs should be avoided.
- Respecting the boundaries set in our normative documents during the decision-making process when acting
  on our behalf.
- Ensuring that interactions with state and governmental institutions, matters, and stakeholders are recorded in a tool approved by us.

# Corruption Risk

Our Ethics & Compliance Program has specific anti-corruption rules, which are stated in the Code of Conduct, the Global Anti-Corruption Policy, and detailed in an internal Global Anti-Corruption Manual. Our Corporate Integrity team continuously assesses risks to identify the areas most exposed to the risk of corruption and customize the actions of our Ethics & Compliance Program to address the specific risk levels of each department. Our main anti-corruption rules are:

- Political contributions directly or indirectly on behalf of Vale are prohibited. This includes company donations or contributions to political parties, political candidates, and election campaigns.
- Facilitation payments are prohibited.
- Socioenvironmental and institutional external expenditures must be previously analyzed by Corporate Integrity through an internal tool and must have a contract with anti-corruption and accountability clauses.
- Gifts, travel and hospitality involving Government officials above a specific value must be previously approved by Corporate Integrity through an internal tool, and gifts in cash or equivalent are prohibited at Vale, regardless of the amount.
- All suppliers, entities, associations, and any other third parties that receive funds from us, before being
  registered, must go through due diligence, where a background check is performed, and the risk of corruption
  is defined. Anti-corruption clauses must be included in the contracts.
- The process of recruiting and selecting employees and leaders who are related to any public official must also be previously approved by Corporate Integrity.
- Any conflict of interest must be disclosed by our employees (with computer access) through a global campaign carried out from time to time.
- We provide regular training and communications on our global anti-corruption rules, as well as specialized training to employees who have substantive compliance related responsibilities.

#### 11. INFORMATION ON THE COMPANY

# LINES OF BUSINESS

Our principal lines of business consist of mining and related logistics. This section presents information about operations, production, sales and competition and is organized as follows:

# 1. **Iron Ore Solutions** 1.1 Iron ore and iron ore agglomerates

1.1.1 Iron ore properties Iron ore production 1.1.2

1.1.3 Individual property disclosure

> 1.1.3.1 Serra Norte 1.1.3.2 Serra Sul

1.1.4 Iron ore agglomerates operations

> Iron ore pellets operations 1.1.4.1 1.1.4.2 Iron ore pellets production

1.1.4.3 Iron ore briquette

operations

1.1.5 Iron ore strategy

Customers, sales and marketing 1.1.6

1.1.7 Competition

1.2 Logistics and energy assets to support Iron

Ore Solutions

operations 1.2.1 Railroads

1.2.2 Ports and maritime terminals

1.2.3 Energy

#### 2. **Energy Transition Metals**

2.1 Nickel

2.1.1 **Properties** 2.1.2

Production

Individual property disclosure 2.1.3 2.1.3.1 Sudbury

2.1.4 Nickel Strategy

Customers and sales 2.1.5

2.1.6 Competition

2.2 Copper

2.2.1 **Properties** 

2.2.2 Production

2.2.3 Individual property disclosure

2.2.3.1 Salobo

2.2.4 Copper Strategy

2.2.5 Customers and sales

2.2.6 Competition

2.3 PGMs and other precious metals

2.4 Cobalt

2.5 Logistics and energy assets to support Energy **Transition Metals operations** 

> 2.5.1 Ports

2.5.2 Energy

#### 3. **Other Investments**

3.1 Samarco Mineração S.A.

3.2 Others

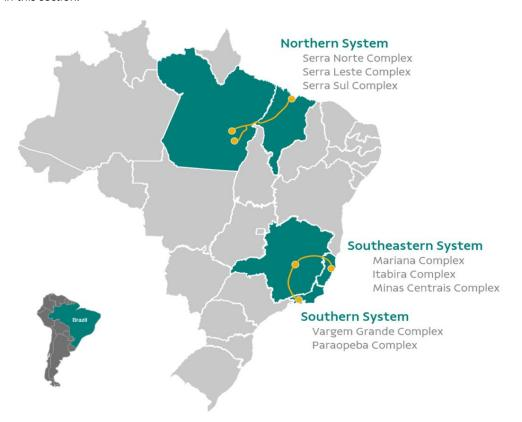
# 1. IRON ORE SOLUTIONS

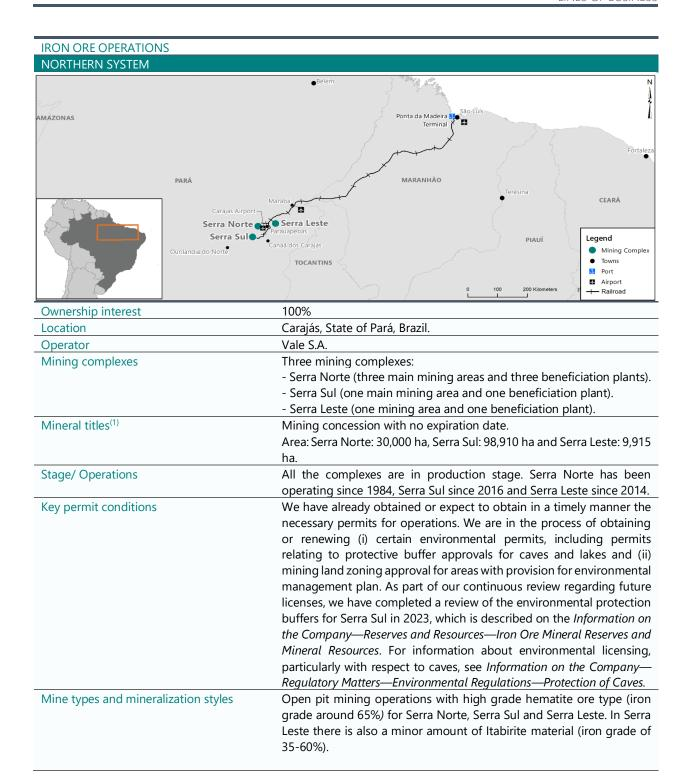
Our Iron Ore Solutions business includes iron ore mining and iron ore pellet production. Each of these operations is described below.

# 1.1 Iron ore and iron ore agglomerates

# 1.1.1 Iron ore properties

We conduct our iron ore business in Brazil primarily at the parent-company level. Our mines, all of which are open pit, and their related operations are mainly concentrated in three systems: the Southeastern, Southern and Northern Systems, each with its own transportation and shipping capabilities. A summary of our iron ore resources and reserves is provided under *Information on the Company—Reserves and Resources*. In addition to the properties described below, we have other exploration activities and non-operational properties, mostly in the surroundings of our operations described in this section.





#### Associated facilities and infrastructure

Processing plants: In Serra Norte, two of the beneficiation plants apply dry processing beneficiation process, consisting of crushing and screening, and the one of the plants applies both dry processing and wet beneficiation process in distinct lines. Wet beneficiation process consists simply of sizing operations, including screening, hydrocycloning, crushing and filtration. Output from this site consists of sinter feed, pellet feed and lump ore. Serra Leste and Serra Sul dry processing beneficiation process consists of crushing and screening. Serra Sul and Serra Leste produce only sinter feed.

Other facilities: Waste and tailings disposal structures in Serra Norte and Serra Leste and waste disposal structures in Serra Sul.

Logistics: Carajás railroad (EFC) transports the iron ore to the Ponta da Madeira maritime terminal in the Brazilian state of Maranhão. Serra Leste iron ore is transported by trucks from the mine site to EFC railroad. The Serra Sul ore is shipped via a 101-kilometer-long railroad spur to the EFC railroad.

*Energy:* Supplied through the national electricity grid. Produced directly by our power plants or acquired through power purchase agreements.

<sup>(1)</sup> Area with reserves and resources associated.



Ownership interest	100% of Itabira and Mariana;
	98.6% of Minas Centrais (China Baowu Steel Group Corporation
	Limited indirectly holds 1.4% of Minas Centrais through a 50%
	ownership of the Morro Agudo mine).
Location	Iron Quadrangle, State of Minas Gerais, Brazil.
Operator	Vale S.A.
Mining complexes	Three mining complexes:
	- Itabira (two mines, with three major beneficiation plants).
	- Minas Centrais (two mines, with two major beneficiation plants
	and one secondary plant).
	- Mariana (three mines, with three major beneficiation plants).
Mineral titles <sup>(1)</sup>	Mostly mining concessions with no expiration date.
	Area involved: Itabira: 8,404 ha, Minas Centrais: 5,447 ha and
	Mariana: 7,683 ha.

Stage/ Operations	All the complexes are in production stage. Itabira has been operating since 1957, Minas Centrais since 1994 and Mariana since 1976.
Key permit conditions	We have or expect to obtain in a timely manner the necessary permits for operations.  We are in the process of obtaining or renewing (i) certain environmental permits, including influence area study for caves and dams and (i) waste and tailings storage facilities permit.  For information about environmental licensing, particularly with respect to caves, see <i>Information on the Company—Regulatory Matters—Environmental Regulations—Protection of Caves</i> and <i>Information on the Company—Regulatory Matters—Brazilian Regulation of Mining Dams</i> .
Mine types and mineralization styles	Open pit mining operations with high ratios of itabirite ore relative to hematite ore type. Itabirite ore type has iron grade of 35-60%. Part of the ore is concentrated to achieve shipping grade and part is shipped and blended in Asia with the high-grade ore from our Northern System.
Associated facilities and infrastructure	Processing plants: We generally process the run of mine by means of standard crushing, classification and concentration steps, producing sinter feed, lump ore and pellet feed in the beneficiation plants located at the mining complexes.  Other facilities: Waste and tailings disposal structures in all complexes.  Logistics: EFVM railroad connects these mines to the Tubarão port.  Energy: Supplied through the national electricity grid. Produced directly by our power plants or acquired through power purchase agreements.

<sup>(1)</sup> Area with reserves and resources associated.



Mining complexes	Two mining complexes:  - Vargem Grande (five mines and five major beneficiation plants).  - Paraopeba (five mines and three major beneficiation plants).
Mineral titles <sup>(1)</sup>	Mostly mining concessions with no expiration date.  Area involved: Vargem Grande: 6,377 ha, Paraopeba: 6,388 ha.
Stage/ Operations	All the complexes are in production stage. Vargem Grande has been operating since 1942 and Paraopeba since 2003.
Key permit conditions	We have or expect to obtain in a timely manner the necessary permits for operations. We are in the process of obtaining or renewing (i) certain environmental permits, including influence area study for caves and dams and (ii) waste and tailings storage facilities permits. For information about environmental licensing, particularly with respect to caves, see Information on the Company—Regulatory Matters—Environmental Regulations—Protection of Caves and Information on the Company—Regulatory Matters—Brazilian Regulation of Mining Dams.
Mine types and mineralization styles	Open pit mining operations with high ratios of itabirite ore relative to hematite ore type. Itabirite ore type has iron grade of 35-60%. Part of the ore is concentrated to achieve shipping grade and part is shipped and blended in Asia with the high-grade ore from our Northern System.
Associated facilities and infrastructure	Processing plants: We generally process the run of mine by means of standard crushing, classification and concentration steps, producing sinter feed, lump ore and pellet feed in the beneficiation plants located at the mining complexes.  Other facilities: Waste and tailings disposal structures in all complexes.  Logistics: MRS transports our iron ore products from the mines to our Guaíba Island and Itaguaí maritime terminals in the Brazilian state of Rio de Janeiro. EFVM railroad connects certain mines to the Tubarão port in the state of Espírito Santo.  Energy: Supplied through the national electricity grid. Produced directly by our power plants or acquired through power purchase agreements.

<sup>(1)</sup> Area with reserves and resources associated.

# 1.1.2 Iron ore production

The following table sets forth information about our iron ore production.

		Productior De (millio	Process recovery 2023 <sup>(2)</sup> (%)		
Mine/Plant	Туре	2023 <sup>(1)</sup>	2022 <sup>(1)</sup>	2021 <sup>(1)</sup>	
Southeastern System					
Itabira	Open pit	31.2	27.3	28.7	55.7
Minas Centrais <sup>(3)</sup>	Open pit	24.7	20.8	19.3	67.5
Mariana	Open pit	26.5	21.8	72.3	

		Production for the year ended December 31, (million metric tons)			Process recovery 2023 <sup>(2)</sup> (%)
Mine/Plant	Туре	2023 <sup>(1)</sup>			
Southeastern System – total		82.3 72.7 69.8			66.1
Southern System					
Vargem Grande	Open pit	37.1	33.5	31.3	61.2
Paraopeba	Open pit	28.7	30.1	23.0	54.7
Southern System – total		65.8	63.6	54.3	59.7
Northern System					
Serra Norte	Open pit	91.7	96.3	109.3	99.9
Serra Leste	Open pit	6.3	6.0	5.9	100
Serra Sul	Open pit	75.0 69.3 73.7			100
Northern System - total		173.0	171.6	188.9	100
Total		321.2	307.9	313.0	80.8

<sup>(1)</sup> Production figures include third-party ore purchases, run of mine and feed for pelletizing plants.

# 1.1.3 Individual property disclosure

We consider Serra Norte and Serra Sul Complexes to be material properties, for purposes of Item 1300 of Regulation S-K (S-K 1300).

There have been no material changes in the reported reserves or resources or in the material assumptions and information since the last technical report summary filed for Serra Norte. With respect to the Serra Sul operations, there have been material changes in the reported reserves and resources and we are filling an updated technical report summary, as Exhibit 96.1 to this annual report.

### 1.1.3.1 Serra Norte

### Property Description

The Serra Norte mining complex is a production stage property, part of our Northern System, located in the municipality of Parauapebas, state of Pará, in the North region of Brazil. The property consists of five orebodies (N1, N2, N3, N4, and N5) and has the approximate coordinates 587,140E, 9,331,790N using the UTM SAD 69 (Universal Transverse Mercator – South American Datum 1969) coordinate system. Central mass point coordinates of the Serra Norte mines are presented below:

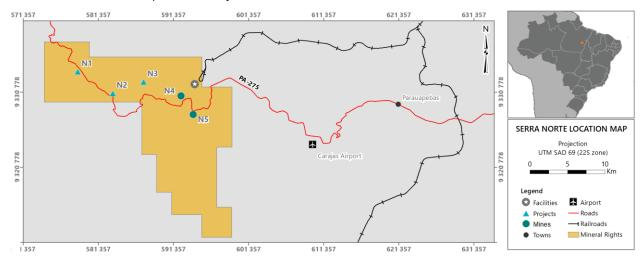
Serra Norte mines central coordinates UTM South American Datum (SAD69)

Mine	Status	UTM E	UTM N
N4	Operating	590,140	9,329,567
N5	Operating	596,410	9,328,668
N1	Non-operating	579,891	9,333,075
N2	Non-operating	583,351	9,330,472
N3	Non-operating	587,140	9,331,790

<sup>(2)</sup> Percentage of the run of mine recovered in the beneficiation process. Process recovery figures do not include third-party ore purchases.

<sup>(3)</sup> These figures correspond to 100% production and are not adjusted to reflect our 50% ownership of Morro Agudo mine.

The property can be accessed via regular flights between the Carajás village and the cities of Marabá, Belém, Belo Horizonte, and Brasilia, as well as paved highways PA-275, PA-150, and PA-70. There is also a railroad linking Carajás with the Ponta da Madeira port, in the city of São Luis.



#### Infrastructure

Various services are available approximately 50 km east of the complex in Parauapebas (population 213,576, estimated 2020). A greater range of general services is available at the state capital of Belem, located approximately 770 km to the northeast. Electric power is provided through Brazil's national electricity production and transmission system. Dewatering boreholes provide a source of water that is used for dust control, washing floors and equipment. An onsite treatment plant treats borehole water for potable use. Process makeup water is sourced from the Gelado and Pera dams. Infrastructure at the complex includes a tailings storage facility, three processing plants, ore stockpiles, waste rock dumps, maintenance workshops, an assay laboratory, administration offices, and a clinic. Personnel reside mainly in the urban center of Carajás and the city of Parauapebas.

#### Geology and Mineralization

The main Carajás iron ore deposits are associated with flat-topped elevated plateaus, defined along two main morphological alignments corresponding to Serra Norte and Serra Sul. These alignments form the flanks of the Carajás Syncline structure. The Serra Norte complex corresponds to the inverted flank of the Carajás Syncline. Mineralization occurs mainly as a product of supergenic enrichment, developed over jaspilites (BIF – Banded Iron Formation – interlayered with basalts), generating a high-grade ore composed of friable hematite, compact hematite, and manganiferous hematite. The main structural controls are faults and folds that favored the BIFs thickening of the levels of jaspilite, by duplication and the efficiency of supergenic processes through the tilting and fracturing of these rocks.

# **Exploration**

Exploration has occurred in the property since the late 1960s and includes geological mapping, drilling, ore control field sampling and geophysics. We continually invest in mineral exploration with the aim of expanding our mineral resources and mineral reserves and achieve an adequate level of confidence in the resource estimate that supports our mining plans.

# Mineral rights

We have a mining concession for Serra Norte operations, under Brazilian national mining agency (*Agência Nacional de Mineiração* – ANM) Mineral Right number 813.682/1969, that covers an area of 30,000.00 ha, with no expiration date. This mineral right is part of a group of permits referred to as "Grupamento Mineiro" (number 852.145/1976), which includes mining concessions from the Carajás region, such as mining concessions of operations of Serra Sul and Serra Leste.

#### Surface rights

Surface rights are independent of mineral rights in Brazil. Serra Norte is located entirely within the National Forest of Carajás, which belongs to the Federal Government. We have the required licenses and authorizations from the Brazilian Institute of Environment and Renewable Natural Resources (IBAMA) and the Chico Mendes Institute for Biodiversity Conservation (ICMBIO) to operate in this area. There are no associated payments related to surface rights.

# Current, planned, future mining plans

Mining at Serra Norte is by traditional open pit mining methods. Ore is hauled by off-road trucks to strategically positioned primary crushing facilities, and waste is hauled to waste dumps. Plant 1 has a mixed beneficiation process, 55% wet process and 45% dry processing while Plants 2 and 3 have a 100% dry processing. The current nominal production rates are 85.0 Mtpy for Plant 1, 40 Mtpy for Plant 2, and 20 Mtpy for Plant 3.

The current life of mine plan runs from 2023 through 2038. The mine plan involves opening new mining areas for extraction at the N1, N2, and N3 orebodies. Additionally, Plant 1 is undergoing a conversion to a 100% dry processing, which is expected to be completed between 2024 and 2025.

#### Asset details and modernization

Serra Norte mines have been operating since 1984 and being expanded laterally and in depth, with simultaneous mining of more mineral bodies. Consequently, the average haulage distance is increasing. Crushers were implemented for the run of mine (ROM) in the pits with conveyor belts, to reduce the haulage distance. We have plans to install new crushers with the same goal. In 2021, we began using 14 autonomous trucks, with plans to expand this fleet starting in 2026. Also, there are projects under study for the implementation of semi-mobile crushers with conveyor belts for the waste. In regions where is a needed vibration control in rock blasting, surface miners are used.

# Total property book value

The book value of the Serra Norte mining complex and its associated plant and equipment was US\$3,225 million as of December 31, 2023, not including shared infrastructure assets such as ports and railways.

# **Operator History**

The Carajás Complex has undergone exploration work since 1922. In July 1967, United States Steel began an exploration program in the region to search for manganese deposits, resulting in the first field surveys of the Serra Norte (N1, N2, N3, N4, and N5 locations) as well as the nearby Serra Sul. Exploration and evaluation activities continued, and in 1977 we acquired a shareholding in United States Steel (USS) and took over work on the project. Construction began in 1979, with operations at the N4E mine commencing in 1984. Production at the N4W mine began in 1994.

# Encumbrances and permitting requirements

We hold an environmental operating license for the property that was valid through March 27, 2021 and is currently being renewed. According to Brazilian legislation we can continue to operate during the renewal process, until there is a decision from the licensing agency (in this case, IBAMA).

#### Mineral resources

For a discussion of the changes from the previous fiscal year, see *Information on the Company—Reserves and Resources*. We do not consider this change to be material. All disclosure of mineral resources is exclusive of mineral reserves.

Serra Norte - Summary of Iron Ore Mineral Resources as of December 31, 2023 (1)(2)(5)								
Category	2023 <sup>(3)</sup>		202	2022 <sup>(3)</sup>		Metallurgical		
	Tonnage	Grade	Tonnage	Grade	Cut-off grade	recovery		
Measured	549.8	66.6	591.5	66.4				
Indicated	367.1	66.4	491.2	66.1	N/A <sup>(4)</sup>	100%		
Measured + Indicated	916.9	66.5	1,082.7	66.3				

Inferred	282.7	66.2	293.4	66.0	

- (1) The mineral resource prospects of economic extraction were determined based on a long-term price of US\$93/dmt for 62% iron grade.
- (2) Resources reported on an 100% basis, as operations are entirely owned by us.
- (3) Tonnage stated as metric million tons inclusive of 7.03% of moisture content and dry %Fe grade. The point of reference used is in situ tons.
- (4) The economic cut-off grade was not applied, as it is lower than the values estimated in the mineralized portion of the block model.
- (5) Numbers have been rounded.

#### Mineral reserves

For a discussion of the changes from the previous fiscal year, see *Information on the Company—Reserves and Resources*. We do not consider the current change as material.

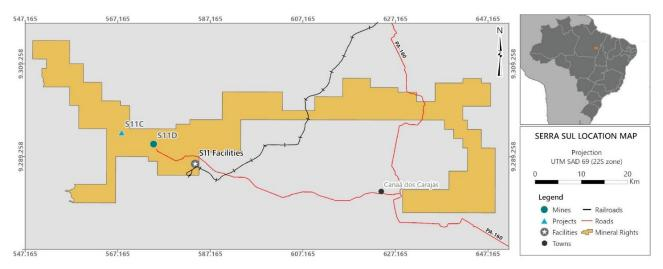
Serra Norte – Summary of Iron Mineral Reserves as of December 31, 2023 (1)(2)(5)							
Catagony	2023 <sup>(3)</sup>		2022 <sup>(3)</sup>		Cut off avaida	Metallurgical	
Category	Tonnage	Grade	Tonnage	Grade	Cut-off grade	recovery	
Proven	408.9	65.4	397.8	66.1			
Probable	1,137.6	64.8	1,101.8	65.7	N/A <sup>(4)</sup>	99.4%	
Total	1,546.5	64.9	1,499.6	65.8	1		

<sup>(1)</sup> The mineral reserve economic viability was determined based price curve with the long-term price being US\$74.5/dmt for 62% iron grade.

#### 1.1.3.2 Serra Sul

#### Property Description

Serra Sul mining complex is a production stage property, part of our Northern System, located in the municipality of Canaã dos Carajás, state of Pará, North region of Brazil at coordinates 574,671 E, 9,291,735 N using the SAD69. The property consists of orebody S11, subdivided on A, B, C, and D. Current production activities are in the S11D mine and the mineral reserves and mineral resources are defined only for the orebodies C and D. Access to the property is from Carajás airport towards Canaã dos Carajás via state roads PA-275 and PA-160, covering 83 km. Production ore is transported via railway of the southeast of Pará where it connects to the Carajás Railroad and the Ponta da Madeira port terminal in São Luís in the State of Maranhão.



#### Infrastructure

The nearest city to the mine complex is Canaã dos Carajás (population 38,100, estimated 2020). Electric power is provided to the mines through Brazil's national electricity production and transmission system. Water is sourced from permitted dewatering wells and water catchments across the site and is used for industrial and domestic purposes.

 $<sup>^{\</sup>left(2\right)}$  The reserves reported on an 100% basis, as operations are entirely owned by us.

<sup>(3)</sup> Tonnage stated as metric million tons inclusive of 7.06% of moisture content and dry %Fe grade. The point of reference used is in situ metric tons.

<sup>(4)</sup> The economic cut-off grade was not applied, as it is lower than the values estimated in the mineralized portion of the block-

<sup>(5)</sup> Numbers have been rounded.

Infrastructure at the complex includes the open pit mine, waste dumps, processing plant, a complete maintenance workshop facility, an assay and quality control laboratory, offices, and a clinic. As the plant is a 100% dry processing, a tailings storage facility is not necessary for Serra Sul. Personnel reside mainly in the urban center of Canaã dos Carajás.

# Geology and Mineralization

The main Carajás iron ore deposits are associated with flat-topped elevated plateaus, defined along two main morphological alignments corresponding to Serra Norte and Serra Sul. These alignments form the flanks of the Carajás Syncline structure. The Serra Sul complex corresponds to the normal flank domain of the Carajás Syncline. Mineralization at Serra Sul is mainly formed from alteration on supergenic enrichment over jaspilites (BIF – Banded Iron Formation – interlayered with basalts), generating a high-grade ore composed of friable hematite, compact hematite, and manganiferous hematite which occur in a sub-horizontal tabular layer. The main structural controls are folds and faults that are responsible for the BIF thickening of the levels of jaspilite, by duplication and the efficiency of supergenic processes through the tilting and fracturing of these rocks.

#### **Exploration**

Exploration has occurred in the property since the late 1960s and includes geological mapping, drilling, ore control field sampling and geophysics. We continually invest in mineral exploration with the aim of expanding our mineral resources and mineral reserves and achieve an adequate level of confidence in the resource estimate that supports our mining plans.

#### Mineral Rights

We have a mining concession for Serra Sul operations, under ANM Mineral Right number 813.684/1969, that covers an area of 98,910.42 ha. This mineral right is part of a group of permits referred to as "Grupamento Mineiro" (number 852.145/1976), which includes mining concessions from the Carajás region, such as mining concessions of operations of Serra Norte and Serra Leste. In 2021, we decided to relinquish all our mineral rights in Indigenous Lands in Brazil. For this purpose, we filed application for area reduction with respect to the mineral right number 813.684/1969, reducing its area from 100,000.00 ha to 98,910.42 ha. This area reduction will become effective upon publication of ANM approval in the Official Gazette.

# Surface Rights

Surface rights are independent of mineral rights in Brazil. We own the relevant properties or have easements to conduct our operations in Serra Sul.

#### *Current, planned, future mining plans*

Mining at Serra Sul is an operated open pit mining. There are four mobile crushing systems working in conjunction with conveyor belts that move along the benches as the mining face advances in favorable zones. Where belt systems are not feasible, the mine uses traditional truck-shovel methods for extraction of ore and waste. The mine and processing plant at Serra Sul has a nominal annual capacity of 90 Mtpy. We are currently working on projects to increase this capacity to 120 Mtpy. Additional mining areas are being assessed at Serra Sul to maintain and expand the complex's production capacity.

#### Asset details and modernization

The S11 mine has been operating since 2016 and since the project was conceived there was a premise of having a minimal environmental impact on virgin forest areas. The mine operates with the truckless concept with an IPCC system for waste and ore. The dump piles are also located outside the forest area and have a spreader system for waste disposal. A robust equipment and infrastructure replacement program ensures that equipment manufacturer recommendations for life of asset are followed, and key parts replaced or replaced when required. When the useful life of equipment is done, we plan and invest in upgraded equipment.

#### Total property book value

The book value of the Serra Sul mining complex and its associated plant and equipment was US\$4,742 million as of December 31, 2023, not including shared infrastructure assets such as ports and railways.

### Operator history

The geological surveys in Serra dos Carajás, where the North System is located, began in 1922, but the first citations on the occurrence of iron formations date back to 1933. In July 1967, United States Steel began an exploration program in the region to search for manganese deposits, resulting in the first field surveys of Serra Sul as well as the nearby Serra Norte. Exploration and evaluation activities continued, and in 1977 we acquired a shareholding United States Steel and took over work on the project. In 1979, the construction of the complex, integrating the mine, railroad, and port of the Carajás Iron Project (North System) began and after 6 years, the São Luís – Carajás railroad was completed. Iron ore production began in 1984 in Serra Norte complex while Serra Sul complex started the mine operation in 2016.

# Encumbrances and permitting requirements

We hold an operating license for mining, expansions, processing, and infrastructure. The operating license is valid through December 9, 2026.

#### Mineral resources

The database used to estimate the grades is composed of chemical assays of Fe, SiO2, P, Al2O3, Mn, LOI, TiO2, MgO, and CaO. These elements were assayed in different size distribution fractions and later grouped into four fractions: G1A (+ 19 mm), G1B (-19 + 8 mm), G2 (-8 + 0.15 mm) and G3 (-0.15 mm). The geological and block models were completed after an extensive revision of the entire database.

The geological model was completed entirely with implicit modeling, differentiating the lithological domains based on the chemical, granulometric, and/or mineralogical homogeneity with support of geophysical information.

Grade interpolation uses multivariate estimation methods by Ordinary Co-Kriging based on Intrinsic Correlation Models (ICM). The estimate is attributed to the lithological domains using the hard boundary principle. That is, blocks belonging to a domain can be estimated only with samples from the same domain. Blocks estimates were validated using industry standard validation techniques.

Classification of blocks was assigned according to Risk Index methodology which combines orebody continuity and estimation error. Subsequently, this automated classification was compared with regular geometric classification method to better assess the classification.

Mineral resources were confined within an optimized conceptual pit shell. The resulting pit extents were considered for reasonableness, such as any potential impact on planned mine infrastructure (processing facilities), adequateness of the current waste projected piles capacities. Pit inter-ramp slope angles varies according to lithology and range from 19-42°. All disclosure of mineral resources is exclusive of mineral reserves.

For a discussion of the changes from the previous fiscal year, see *Information on the Company—Reserves and Resources*. All disclosure of mineral resources is exclusive of mineral reserves.

Serra Sul – Summary of Iron Ore Mineral Resources as of December 31, 2023 (1)(2)(5)							
Catagoni	2023 <sup>(3)</sup> 2022 <sup>(3)</sup>		Cut off grade	Metallurgical			
Category	Tonnage	Grade	Tonnage	Grade	Cut-off grade	recovery	
Measured	542.5	66.1	479.9	66.0			
Indicated	407.0	64.8	388.0	64.6	NI/A(4)	1000/	
Measured + Indicated	949.6	65.5	867.8	65.4	N/A <sup>(4)</sup>	100%	
Inferred	123.7	64.6	123.5	64.3	1		

<sup>(1)</sup> The mineral resource prospects of economic extraction were determined based on a long-term price of US\$93/dmt for 62% iron grade.

<sup>(2)</sup> The resources reported on an 100% basis, as operations are entirely owned by us.

#### Mineral reserves

The Mineral Reserves is defined based on measured and indicated Mineral Resources and proper considerations were made for conversion into proven and probable Mineral Reserves.

The pit optimization to generate the economic pit shell was based on industry standard Lerch-Grossman algorithm. No economic cut-off grade was applied to the mineral reserve because the average grade of the resource is 60% Fe. Metallurgical recovery was set at 100% because there is no process for concentration at the Serra Sul Mine, thus all material is treated as ore.

Capital and operating cost estimates were prepared based on recent operating performance and the current operating budget for 2023. Price curves were consolidated by our Marketing team, which are based on a market price model using the price consensus of the bank analysts and includes considerations for client preferences, offer and demand of transoceanic iron ore, bonuses, and penalties for deleterious components according to the quality of the product shipped.

For a discussion of the material changes from the previous fiscal year, see *Information on the Company—Reserves and Resources*.

Serra Sul - Summary of Iron Ore Mineral Reserves as of December 31, 2023 (1)(2)(5)							
Catagon	2023 <sup>(3)</sup>		2022 <sup>(3)</sup>		Cut off amoda	Metallurgical	
Category	Tonnage	Grade	Tonnage	Grade	Cut-off grade	recovery	
Proven	1,506.6	65.7	1,807.6	66.1			
Probable	1,924.3	65.2	2,385.6	65.6	N/A <sup>(4)</sup>	100%	
Total	3,430.9	65.4	4,193.2	65.8			

<sup>(1)</sup> The mineral reserve economic viability was determined based price curve with the long-term price being US\$74.5/dmt for 62% iron grade.

# 1.1.4 Iron ore agglomerate operations

# 1.1.4.1 Iron ore pellet operations

We produce iron ore pellets in Brazil and Oman, directly and through joint ventures, as set forth in the table below. Our total estimated nominal capacity is 57.7 Mtpy, including the full capacity of our pelletizing plants in Oman, our joint ventures and Tubarão, but not including the capacity of plants owned by our joint venture Samarco.

<sup>(3)</sup> Tonnage stated as metric million tons inclusive of 6.61% of moisture content and dry %Fe grade. The point of reference used is in situ metric tons.

<sup>(4)</sup> The economic cut-off grade was not applied, as it is lower than the values estimated in the mineralized portion of the block model.

<sup>(5)</sup> Numbers have been rounded.

 $<sup>^{\</sup>left(2\right)}$  The reserves reported on an 100% basis, as operations are entirely owned by us.

<sup>(3)</sup> Tonnage stated as metric million tons inclusive of 6.79% of moisture content and dry %Fe grade. The point of reference used is in situ metric tons.

<sup>(4)</sup> The economic cut-off grade was not applied, as it is lower than the values estimated in the mineralized portion of the block model.

<sup>(5)</sup> Numbers have been rounded.

# RON ORE PELLETS OPERATIONS São Luis Brazil Fábrica Vargem Grande

	TUBARÃO	FÁBRICA	VARGEM GRANDE	SÃO LUIS					
Ownership interest <sup>(1)</sup>	<ul> <li>Vale Tubarão VIII (100% owned by Vale)</li> <li>Itabrasco (50.9% owned by Vale)</li> <li>Hispanobras (50.9% owned by Vale)</li> <li>Kobrasco (50% owned by Vale)</li> <li>Two Nibrasco plants (51% owned by Vale)</li> </ul>	100% owned by Vale	100% owned by Vale	100% owned by Vale					
Location	State of Espírito Santo, Brazil	State of Minas Gerais, Brazil	State of Minas Gerais, Brazil	State of Maranhão, Brazil					
Operator	Vale S.A.	Vale S.A.	Vale S.A.	Vale S.A.					
Capacity (Mtpy)	31.3 <sup>(2)</sup>	4.5	7.0	7.5					
Operations	One wholly owned pellet plant (Tubarão VIII) and five leased plants (Itabrasco, Hispanobras, Kobrasco and two Nibrasco plants). These plants receive iron ore primarily from our Southeastern System mines.	Part of the Southern System. Receives iron ore from the Paraopeba complex and purchases from third parties. Since February 2019, Fabrica operations are suspended.	Part of the Southern System. Receives iron ore from the Vargem Grande complex.	Part of the Northern System. Receives iron ore from the Carajás mines.					
Energy	Supplied through the national electricity grid. Produced directly by our power plants or acquired through power purchase agreements.	Supplied through the national electricity grid. Produced directly by our power plants or acquired through power purchase agreements.	Supplied through the national electricity grid. Produced directly by our power plants or acquired through power purchase agreements.	Supplied through the national electricity grid. Produced directly by our power plants or acquired through power purchase agreements.					

	TUBARÃO	FÁBRICA	VARGEM GRANDE	SÃO LUIS
Logistics	Production is shipped to	Production is mostly	Production is mostly	Production is shipped
	customers through our	transported by MRS	transported by MRS.	to customers through
	Tubarão maritime	and EFVM.		our Ponta da Madeira
	terminal.			maritime terminal.

<sup>(1)</sup> The operating lease for the Hispanobras pellet plant expires in December 2024, for the Itabrasco pellet plant in June 2025, for the Nibrasco pellet plant in December 2025, and for the Kobrasco pellet plants in August 2033.

#### OMAN



	VALE OMAN PELLETIZING COMPANY LLC (VOPC)
Ownership	100% stake
interest	
Location	Sohar, Oman
Operator	Vale S.A.
Capacity	9.0
(Mtpy)	
Operations	Our industrial complex comprises two pellet plants with total nominal capacity of 9.0 Mtpy. The pelletizing plant is integrated with our distribution center that has a nominal capacity of 40.0 Mtpy.
	The Oman plant is supplied by iron ore from the Iron Quadrangle state of Minas Gerais through
	the Tubarão port and by iron ore from Carajás through the Ponta da Madeira maritime terminal.

# 1.1.4.2 Iron ore pellets production

The following table sets forth information about our main iron ore pellet production.

	Production	Production for the year ended December 31,	
		(million metric tons)	
Operator	2023	2022	2021
Blast Furnace Pellets	19.4	16.7	18.6
Direct Reduction Pellets	17.1	15.4	13.1
Total <sup>(1)</sup>	36.5	32.1	31.7

<sup>(1)</sup> These figures correspond to 100% production from our pellet plants in Oman and in Tubarão and the four pellet plants we lease in Brazil and are not adjusted to reflect our ownership.

#### 1.1.4.3 Iron ore briquette operations

We are reshaping our agglomerates portfolio with a focus on low-carbon solutions for the steelmaking sector. In December 2023, we launched our first industrial briquette plant with a 6 Mtpy capacity in Tubarão. This plant will enable

<sup>&</sup>lt;sup>(2)</sup> Our environmental operating licenses for the Tubarão pellet plants provide for a capacity of 36.2 Mtpy.

us to expand our testing and run longer validation programs with our clients for blast furnace and direct reduction briquettes. Our goal is to deliver 100 Mtpy of agglomerate products (i.e., iron ore pellets and iron ore briquettes) by 2030.

# 1.1.5 Iron ore strategy

Our key priorities for Iron Ore Solutions are to recover production and operational flexibility, build sustainable solutions and optimize our product portfolio by increasing the supply of high-quality products:

# Recovering production and operational flexibility

Our goal is to achieve an overall production ranging from 340 to 360 Mtpy by 2026. In the Northern System, our plan is to increase high-quality volumes in with new low-cost assets, ramping up and opening new mining fronts and enhancing assets performance. In the Southeastern System, we are developing solutions to increase our pellet feed production, developing tailings filtration facilities and dry stacking.

Another key goal is to increase our flexibility by creating capacity buffers across the operations. We are pursuing it through initiatives that include: (i) expanding Northern System through opening new mining fronts and obtaining new licenses, such as Northern System 240 Mtpy and Serra Sul 120 projects as well as the opening of S11C mining front at Serra Sul, (ii) developing the Capanema project in Southeastern System, (iii) unlocking capacity in Vargem Grande complex and (iv) developing other projects.

#### Building sustainable solutions

We continue to invest in solutions to reduce our reliance on new dams and dam raisings. In 2023, we reached an approximate 77% share of dry processing production compared to 40% in 2014. Also in 2023, we concluded the increase in production of Northern System conversion of Plant 1 in Serra Norte to dry processing and the implementation of tailings filtration plants. Once we reach 360 Mtpy in capacity and complete the implementation of other related projects, including the production increase in the Capanema project start-up, and dry concentration facilities, we expect to have only approximately 15% of our production based on tailings disposal in dams build in a single step or raised by center line or downstream method.

In order to treat the tailings from wet processing, we are investing in tailings filtration systems to allow the reduction of disposal of tailings in dams and also to operate certain mines and plants without using tailings dams. We have announced an estimated investment of US\$2,214 million between 2018 and 2033 in some of our sites, including Vargem Grande Complex, Itabira Complex and Brucutu, to be operated with tailings filtration systems and dry stacking tailings disposal, which consists of filtering and stacking of partially dewatered tailings, reducing our reliance on tailings dams. In 2023, we invested US\$144 million in tailings filtration system and dry stacking tailings disposal, and we started the operation of the Itabira Complex (Cauê and Conceição) and Brucutu filtration plants, the second and third of four plants under construction in Minas Gerais.

In line with this goal, we acquired New Steel in January 2019, bringing in innovative technologies for the dry beneficiation of iron ore. The world's first industrial-scale dry magnetic fines concentration plant was approved to produce 1.5 Mtpy with the start-up expected for 2024 in the Vargem Grande complex.

We announced the development of a commercial quality sand for civil construction applications – a sustainable alternative for the construction industry. These efforts are the result of seven years of research and approximately R\$50 million in investments. In 2021, we announced the development of a commercial-grade sand for civil construction applications – a sustainable alternative for the industry. In 2023, we created Agera, a subsidiary to develop and expand our sustainable sand business. We process and commercialize the sand produced from tailings resulting from our iron ore operations in the state of Minas Gerais. This product, began production in 2021 after seven years of research, serves as a substitute for naturally extracted sand. Since its inception, approximately 1.9 million tons have been supplied to the civil construction sector and road paving projects.

Optimizing product portfolio by increasing the supply of higher-quality products and developing innovative solutions for the decarbonization of steel industry

In the iron ore business, we will continue to promote the Brazilian Blend Fines (BRBF), a standard product with silica (SiO<sub>2</sub>) content limited to 5% and lower alumina (1.5%), which offers strong performance in any kind of sintering operation. We produce BRBF by blending fines from Carajás ores and Southern and Southeastern ores, which are complementary ores for our blending strategy. BRBF is produced in our Teluk Rubiah Maritime Terminal in Malaysia and in fourteen ports in China. This process reduces the time needed to reach Asian markets and increases our distribution capillarity by allowing the use of smaller vessels. Our blending strategy also enables the use of iron ore with lower iron content from the Southern and Southeastern Systems, allowing more efficient mining plans and increasing the use of dry processing methods, which in turn reduce capital expenditures, extend the life of our mines, reduce use of dams, and reduce water consumption by our operations: a key flexibility to cope with the short-term challenges.

We continue to improve our portfolio to provide our customers with solutions and to adapt to potential market demands. Steel demand will grow steadily over the years based on emerging regions and current megatrends. Decarbonization will create market segmentation with increased appetite for high quality products that can deliver lower CO<sub>2</sub> emissions. Our strategy aims to accelerate the implementation of breakthrough Iron Ore Solutions to attend more stringent demand of steelmakers. As development progresses, an optimized portfolio focused on improving quality and gradually recovering capacity will be achieved. Our goal is to increase the production of agglomerated products – briquettes and pellets – securing the supply of high-grade products to the market. The iron ore briquettes are part of our Iron Ore Solutions portfolio, result of a breakthrough technology developed in-house over 18 years of research and patented by us. Our iron ore briquettes are low temperature, low CO<sub>2</sub> agglomerated alternative to lump, pellets and sinter. They can provide a reduction of up to 10% of greenhouse gases emissions in the steel industry production chain, while the low temperature (approximately 250°C) required in its production process allows for up to 80% less CO<sub>2</sub> emissions when compared to traditional agglomeration routes (approximately 1300°C). The briquette had its performance proven by several industrial trials conducted since 2019 in different clients, delivering excellent results. It also connects with circular economy, as the binder production can use sand from our mining tailings as a raw material.

# 1.1.6 Customers, sales and marketing

Iron ore demand is primarily driven by steel production. China, as the world's largest steel producer, significantly influences this demand. There are several types of tradeable iron ore products such as lump, fines, iron ore concentrates, pellets and briquettes. Each product differs in iron content, impurities levels, moisture and physical properties.

We supply all of our iron ore and iron ore pellets to the steel industry. Prevailing and expected levels of demand for steel products affect demand for our iron ore and iron ore pellets. Demand for steel products is influenced by many factors, such as global manufacturing production, civil construction and infrastructure spending. For further information about demand and prices, see *Operating and Financial Review and Prospects—Overview—Major Factors Affecting Prices*.

In 2023, China accounted for 62% of our iron ore and iron ore pellet shipments, and Asia as a whole accounted for 77%, Brazil accounted for 12%, Europe accounted for 5% followed by the Middle East with 2% and others with 4%. Our ten largest customers collectively purchased 143.5 million metric tons of iron ore and iron ore pellets from us, representing 47.7% of our 2023 iron ore and iron ore pellet sales volumes and 47% of our total iron ore and iron ore pellet revenues. The revenue from a single customer from the Iron Ore Solutions segment amounted to US\$4,239 million, individually representing 10% of our total revenue for the year ended December 31, 2023. No other customer represented more than 10% of our total revenue in 2023. In 2022 and 2021, no customer individually represented 10% or more of our revenue.

Of our 2023 pellet production, 53% was blast furnace pellets and 47% was direct reduction pellets. Blast furnace and direct reduction are different technologies employed by steel mills to produce steel, each using different types of pellets. In 2023, the Brazilian markets and the Asian market (mainly China and Japan) were the primary markets for our blast furnace pellets, while the Middle East and North America were the primary markets for our direct reduction pellets.

We invest in customer service in order to improve our competitiveness. We work with our customers to understand

their objectives and to provide them with Iron Ore Solutions to meet specific customer needs. Using our expertise in mining, agglomeration and iron-making processes, we search for technical solutions that will balance the best use of our world-class mining assets and the satisfaction of our customers. We believe that our ability to provide customers with a total Iron Ore Solutions and the quality of our products are both very important advantages helping us improve our competitiveness in relation to competitors that may be more conveniently located geographically. In addition to offering technical assistance to our customers, we have offices in St. Prex (Switzerland), Tokyo (Japan), Singapore, Dubai (UAE), Shanghai, Beijing and Qingdao (China), which support global sales by Vale International. These offices also allow us to stay in close contact with our customers, monitor their requirements and our contract performance, and ensure that our customers receive timely deliveries.

We sell iron ore and iron ore pellets under different arrangements, including long-term contracts with customers and on a spot basis through tenders and trading platforms. Our pricing is generally linked to market price indexes and uses a variety of mechanisms, including current spot prices and average prices over specified periods. In cases where the products are priced before the final price is determinable at delivery, we recognize the sale based on a provisional price with a subsequent adjustment reflecting the final price.

In 2023, we hedged part of our total exposure of 2023 and 2024 to bunker oil prices relating to our shipping requirements connected to our FOB and CFR international and domestic sales.

# 1.1.7 Competition

The global iron ore and iron ore pellet markets are highly competitive. The main factors affecting competition are price, quality and range of products offered, reliability, operating costs and shipping costs.

**Asia.** Our main competitors in the Asian market are located in Australia and include subsidiaries and affiliates of BHP Group Limited (BHP), Rio Tinto Ltd (Rio Tinto) and Fortescue Metals Group Ltd.

- We are competitive in the Asian market for two main reasons. (1) First, steel companies generally seek to obtain the types (or blends) of iron ore and iron ore pellets that can produce the intended final product in the most economic and efficient manner. Our iron ore has low impurity levels and other properties that generally lead to lower processing costs. For example, in addition to its high-grade, the alumina content of our iron ore is very low compared to Australian ores, reducing consumption of coke and increasing productivity in blast furnaces, which is particularly important during periods of high demand and environmental restrictions. When market demand is strong, our quality differential generally becomes more valuable to customers. (2) Second, steel companies often develop sales relationships based on a reliable supply of a specific mix of iron ore and iron ore pellets. Our ownership and operation of logistics facilities in the Northern and Southeastern Systems help us ensure that our products are delivered on time and at a relatively low cost.
- We rely on long-term contracts of affreightment to secure transport capacity and enhance our ability to offer our products in the Asian market at competitive prices on a CFR basis, despite higher freight costs compared to Australian producers.
- To support our commercial strategy for our iron ore business, we operate two distribution centers, one in Malaysia and one in Oman and we have long-term agreements with seventeen ports in China, which also serve as distribution centers
- In 2015, we launched the Brazilian blend fines (BRBF), a product resulting from blending fines from Carajás, which contain a higher concentration of iron and a lower concentration of silica in the ore, with fines from the Southern and Southeastern Systems, which contain a lower concentration of iron in the ore. In August 2018, Metal Bulletin launched a new index, the 62% Fe low-alumina index, which is based on our BRBF. During 2023, the 62% Fe low-alumina index traded with a premium of US\$1.8 per dmt over the 62% Fe index. The resulting blend offers strong performance in any kind of sintering operation. It is produced in our Teluk Rubiah Maritime Terminal in Malaysia and in the seventeen distribution centers in China, which reduces the time to reach Asian markets and increases our distribution capillarity.

**Europe.** Our main competitors in the European market are Luossavaara Kiirunavaara AB (LKAB), ArcelorMittal Mines Canada Inc., Iron Ore Company of Canada, a subsidiary of Rio Tinto, Kumba Iron Ore Limited and Société Nationale

Industrielle et Minière. We are competitive in the European market for the same reasons as in Asia, and due to the proximity of our port facilities to European customers.

**Brazil.** The Brazilian iron ore market is also competitive and includes several small iron ore producers. Some steel companies, including Gerdau S.A., Companhia Siderúrgica Nacional, Vallourec Tubos do Brasil S.A., Usiminas and Arcelor-Mittal, also have iron ore mining operations. Although pricing is relevant, quality and reliability are important competitive factors as well. We believe that our integrated transportation systems, high quality ore and technical services make us a strong competitor in the Brazilian market. With respect to pellets, our major competitors are LKAB, Iron Ore Company of Canada, Ferrexpo Plc, Arcelor-Mittal Mines Canada, Samarco and Bahrain Steel.

# 1.2 Logistics and energy assets to support Iron Ore Solutions operations

#### 1.2.1 Railroads

**Vitória a Minas railroad** (*Estrada de Ferro Vitória a Minas - EFVM*). EFVM railroad links our Southeastern System mines in the Iron Quadrangle region in the Brazilian state of Minas Gerais to the Tubarão port, in Vitória, in the Brazilian state of Espírito Santo.

- We operate this 905-kilometer railroad under a concession agreement, which was recently renewed and will
  expire in 2057.
- The EFVM railroad consists of two lines of track extending for 584 kilometers to permit continuous railroad travel in opposite directions, and single-track branches of 304 kilometers. Industrial manufacturers are in this area and major agricultural regions are also accessible to it.
- VLI S.A. (VLI) has rights to purchase railroad transportation capacity on our EFVM railroad.
- In 2023, the EFVM railroad transported 85.5 thousand metric tons of iron ore and 20 thousand metric tons of other cargo. The EFVM railroad also carried 742 thousand passengers in 2023. In 2023, we had a fleet of 312 locomotives and 12,134 wagons at EFVM, which were operated by us and third parties.

**Carajás railroad (Estrada de Ferro Carajás - EFC).** EFC railroad links our Northern System mines in the Carajás region in the Brazilian state of Pará to the Ponta da Madeira maritime terminal, in São Luis, in the Brazilian state of Maranhão.

- We operate the EFC railroad under a concession agreement, which was recently renewed and will expire in 2057. EFC extends for 892 kilometers from our Carajás mines to our Ponta da Madeira maritime terminal complex facilities. Its main cargo is iron ore, principally carried for us.
- VLI has rights to purchase railroad transportation capacity on our EFC railroad.
- In 2023, the EFC railroad transported 171,200 thousand metric tons of iron ore and 16,684 thousand metric tons of other cargo. EFC also carried 399 thousand passengers in 2023. EFC supports the largest train, in terms of capacity, in Latin America, which measures approximately 3.4 kilometers, weighs approximately 41.5 thousand gross metric tons when loaded and has 330 cars. In 2023, EFC had a fleet of 298 locomotives and 20,941 wagons, which were operated by us and third parties.

We are currently discussing with the Brazilian Ministry of Transportation the general conditions for optimizing the investment plans of EFC and EFVM concession contracts, both of which are currently being fulfilled by us in accordance with the terms that were agreed and communicated to the market in 2020.

The principal items of cargo of the EFVM and EFC railroads are:

- Iron ore and iron ore pellets and manganese ore, carried for us and customers;
- Steel, coal, pig iron, limestone and other raw materials carried for customers with steel mills located along the railroad:
- Agricultural products, such as soybeans, soybean meal and fertilizers; and
- Other general cargo, such as pulp, fuel and chemical products.

We charge market prices for customer freight, including iron ore pellets originating from joint ventures and other enterprises in which we do not have a 100% equity interest. Market prices vary based on the distance traveled, the type of product transported and other criteria, subject to price caps set forth in the relevant concession agreements and are regulated by the Brazilian transportation regulatory agency (*Agência Nacional de Transportes Terrestres* – ANTT).

#### 1.2.2 Ports and maritime terminals

#### Brazil

We operate ports and maritime terminals principally to complete the delivery of our iron ore and iron ore pellets to bulk carrier vessels serving the seaborne market. For more information, see *Information on the Company—Iron Ore Solutions—Iron Ore and Iron Ore Agglomerates—Iron Ore and —Iron Ore Agglomerates Operations*. We also use our ports and terminals to handle customers' cargo.

**Tubarão and Praia Mole Ports.** The Tubarão port, which covers an area of 18 square kilometers, is in the Brazilian state of Espírito Santo and contains the iron ore maritime terminal and the general cargo terminals (*Terminal de Granéis Líquidos* and the *Terminal de Produtos Diversos*).

- The iron ore maritime terminal has two piers. From this terminal in the Tubarão port, we export mostly iron
  ore produced from our Southeastern System. The iron ore maritime terminal has a storage yard with a capacity
  of 2.9 million metric tons. In 2023, 69,161 million metric tons of iron ore and iron ore pellets were shipped
  through the terminal for us.
- Pier I can accommodate two vessels at a time, one of up to 170,000 deadweight tonnage (DWT) on the southern side and one of up to 210,000 DWT on the northern side. In Pier I there are two ship loaders, which can load up to 13,500 metric tons per hour each.
- Pier II can accommodate one vessel of up to 405,000 DWT at a time, limited to 23 meters draft. In Pier II there are two ship loaders that work alternately and can each load up to 16,000 metric tons per hour continuously.
- The *Terminal de Produtos Diversos* handled 6,165 million metric tons of grains and fertilizers in 2023. VLI has the right to purchase capacity of the *Terminal de Produtos Diversos*, upon agreement with us on volume.
- The *Terminal de Granéis Líquidos* handled 0.76 million metric tons of fuel in 2023. VLI has the right to purchase capacity of the *Terminal de Granéis Líquidos*, upon agreement with us on volume.
- The Praia Mole port is also located in the Brazilian state of Espírito Santo. The Praia Mole terminal is principally a coal terminal and handled 10,5 million metric tons of coal and other related cargo in 2023. VLI has the right to purchase capacity of the Praia Mole terminal, upon agreement with us on volume.

Ponta da Madeira maritime terminal. Our Ponta da Madeira maritime terminal is in the Brazilian state of Maranhão.

- Pier I can accommodate vessels of up to 420,000 DWT and has a maximum loading rate of 16,000 metric tons per hour. Pier III, which has two berths and three ship loaders, can accommodate vessels of up to 210,000 DWT at the south berth and 180,000 DWT at the north berth (or two vessels of 180,000 DWT simultaneously), subject to tide conditions, and has a maximum loading rate of 8,000 metric tons per hour in each shiploader.
- Pier IV (south berth) is able to accommodate vessels of up to 420,000 DWT and have two ship loaders that work alternately with a maximum loading rate of 16,000 metric tons per hour.
- In 2018, we received from the Brazilian tax authorities, the customs authorization for the operations of Pier IV (north berth). Cargo shipped through our Ponta da Madeira maritime terminal consists of the Northern System production of iron ore and pellets. Pier IV (north berth) can accommodate vessels of up to 420,000 DWT and have two ship loaders that work alternately with a maximum loading rate of 16,000 metric tons per hour.
- In 2023, 166.1 million metric tons of iron ore and pellets were shipped through the terminal. The Ponta da Madeira maritime terminal has a storage yard with a static capacity of 7.2 million metric tons.

**Itaguaí maritime terminal** - *Cia. Portuária Baía de Sepetiba* (CPBS). From this terminal we mostly export iron ore from our Southern system. CPBS is a wholly owned subsidiary that operates the Itaguaí terminal, at the Itaguaí Port, in Sepetiba in the Brazilian state of Rio de Janeiro, which is leased from *Companhia Docas do Rio de Janeiro* (CDRJ) until 2026, with a proposal for an extension for more 25 years, currently under analysis by the Ministry of Ports and Airports,

federal regulatory agency and Port Authority. Itaguaí port terminal has a pier with one berth that allows the loading of ships up to 17.8 meters of draft and approximately 200,000 DWT of capacity. In 2023, the terminal loaded 14.8 million metric tons of iron ore.

**Guaíba Island maritime terminal.** From this terminal we export mostly iron ore from our Southern system. We operate a maritime terminal on Guaíba Island in the Sepetiba Bay, in the Brazilian state of Rio de Janeiro. The iron ore terminal has a pier with two berths that allows the loading of ships of up to 350,000 DWT. In 2023, the terminal loaded 29.9 million metric tons of iron ore.

**Oman.** Vale Oman Distribution Center LLC is part of the Oman Industrial Complex and operates a blending and distribution center in Liwa, Sultanate of Oman. The maritime terminal has a large deep-water jetty, a 600-meter long platform connected to the shore by means of a 700-meter long trestle and is integrated with a storage yard that has throughput capacity to handle 40 Mtpy of iron ore and iron ore pellets per year. The loading nominal capacity is 10,000 metric tons per hour and the nominal unloading capacity is 9,000 metric tons per hour.

**Malaysia.** Teluk Rubiah Maritime Terminal is in the Malaysian state of Perak and has a pier with two berths that allows the unloading of vessels of approximately 400,000 DWT and the loading of vessels up to 220,000 DWT of capacity. In 2023, the terminal unloaded 17.0 million metric tons of iron ore and loaded 17.1 million metric tons of iron ore.

### Shipping – Maritime shipping of iron ore and pellets

In 2023, we shipped approximately 263 million metric tons of iron ore and pellets in transactions in which we were responsible for transportation. We ship a large amount of our iron ore products through long-term contracts of affreightment with owners of very large ore carriers (VLOCs). The vessels employed under these contracts of affreightment reduce energy consumption and greenhouse gas emissions by carrying a large amount of cargo in a single voyage, reducing our carbon footprint and offering lower shipping costs. The majority of these vessels are efficient and modern Valemax (400,000 DWT) and Guaibamax (325,000 DWT) vessels, which carried approximately 138 million metric tons of iron ore products in 2023. These vessels also help us mitigate most of the volatility of the capesize spot market.

Considering the IMO regulation that limits global Sulphur emissions to 0.5%, which became effective in January 2020, we negotiated the fitting of scrubbers on the majority of the vessels employed under long-term contracts of affreightment. These scrubbers allow such vessels to continue bunkering high-sulphur fuel oil, while complying with the new regulation. Since 2021, 97% of the vessels employed under our long-term contracts of affreightment are scrubber-fitted.

In 2023, we launched a tender for the construction of the next generation of Guaibamax VLOCs. These vessels will represent the latest state of the art design and will be equipped with several energy saving devices, such as rotor sails, advanced hull coatings and shaft generators, and will be dual fuel, capable of running on heavy fuel oil and methanol, with the ability to convert to LNG and/or ammonia in the future.

# 1.2.3 Energy

We have developed our energy assets based on the current and projected energy needs of our operations, with the goal of reducing our energy costs, minimizing the risk of energy shortages and meeting our consumption needs through renewable sources.

Energy management and efficient supply are priorities for us, given the uncertainties associated with changes in the regulatory environment and the risk of rising electricity prices. In 2023, our installed capacity in Brazil was 2.6 GW, sourced mostly from directly or indirectly owned power plants. We use the electricity produced by these plants for our internal consumption needs.

We have a 50% direct stake at the hydroelectric plant of Candonga (140 MW), located in the Southeastern region. We also have an 8.8% direct stake at the hydroelectric plant of Machadinho (1,140 MW), located in the Southern region and a 30% direct stake at the hydroelectric plant of Estreito (1,087 MW), located in the Northern region.

Through our 55% participation in Aliança Geração de Energia S.A. (Aliança Energia), we also have indirect stakes in the hydroelectric power plants of Igarapava (210 MW), Porto Estrela (112 MW), Funil (180 MW), Candonga (140 MW), Aimorés (330 MW), Capim Branco I (240 MW), Capim Branco II (210 MW), located in the Southeastern Region. Additionally, we have indirect stakes in the wind complexes of Santo Inácio (99 MW), under operation since 2017 and Gravier (71 MW), which started operations in 2022, both located in the Brazilian state of Ceará, and in Acauã (109 MW), located in the state of Rio Grande do Norte, which is in ramp-up phase, scheduled for completion by July 2024. Similar to the hydropower plants, part of the electricity generated by the wind projects supplies our operations through power purchase agreements with Aliança Energia. We also have a joint venture with Cemiq Geração e Transmissão S.A. in Aliança Norte Energia S.A. (Aliança Norte). Aliança Norte has 9% stake in Norte Energia S.A. (Norte Energia), a company established to develop and operate the Belo Monte hydroelectric plant in the Brazilian state of Pará, which began its operations in April 2016 and completed the start-up of its 24 turbines in 2019. In July 2023, there was a corporate restructuring of Aliança Norte. We previously held a direct 51% stake (and Cemig 49%), and now we hold 1% directly and 50% indirectly, transferring 50% to Salobo Metais S.A. (25%) and Mineração Onça Puma S.A. (25%), both companies within the Energy Transition Metals' structure. Our indirect stake participation in the Belo Monte project allow us, Salobo Metais S.A. and Mineração Onça Puma S.A. the right to purchase a total amount of 9% of the electricity generated by the plant, which has already been contracted through a long-term power purchase agreement with Norte Energia.

In July 2023, we concluded the ramp up phase of the Sol do Cerrado solar project, which contemplates a total installed capacity of 766 megawatts peak (MWp) in the municipality of Jaíba, in the state of Minas Gerais, Brazil. Our 100% solar generation also optimizes the generation profile of our portfolio, which is mostly based on hydro generation.

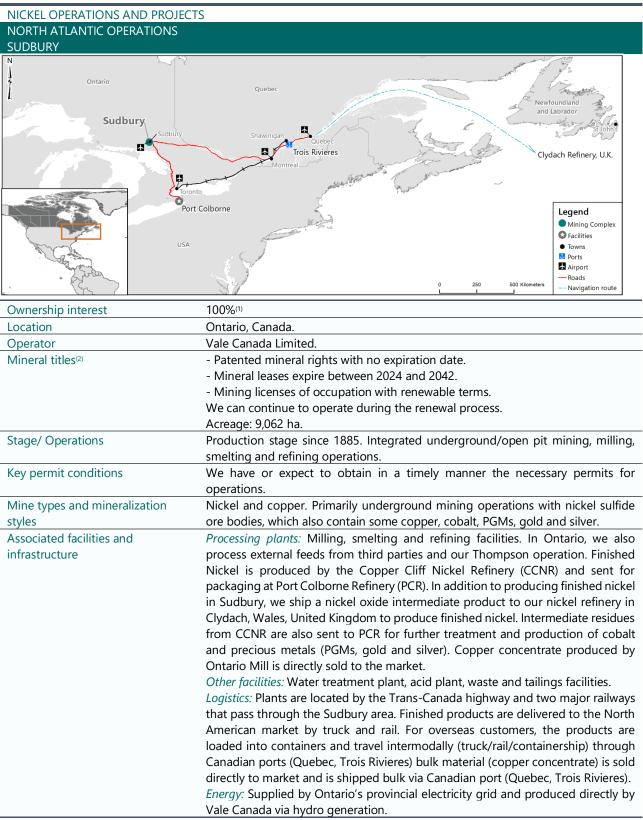
# 2. ENERGY TRANSITION METALS

# 2.1 Nickel

# 2.1.1 Properties

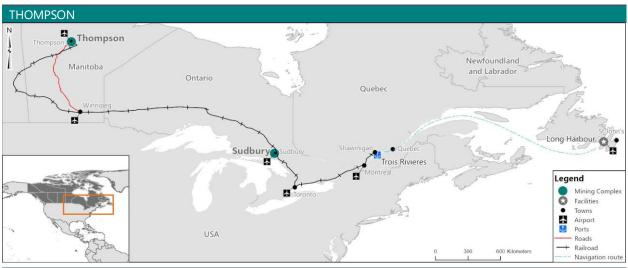
We conduct our integrated nickel operations primarily through three regional production systems: (i) the North Atlantic which includes Canada and the United Kingdom, (ii) the Asia-Pacific which includes Indonesia and Japan and (iii) the South Atlantic region in Brazil. Our North Atlantic region also produces copper as a co-product, as well as cobalt and precious metals as by-products. Our nickel operations are described in the tables below.





<sup>(1)</sup> After the completion of the transaction related to the sale of minority interests in VBM, ownership interest will change. See Overview—Business Overview—Significant Changes in Our Business.

<sup>(2)</sup> Area with reserves and resources associated.

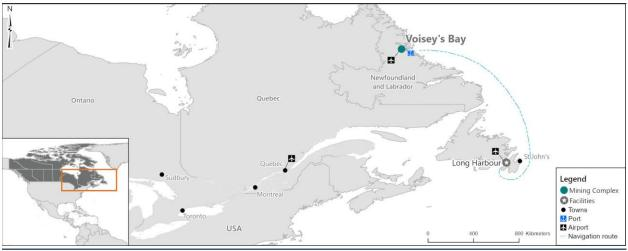


141	VI 10
Ownership interest	100%(1)
Location	Thompson, Manitoba, Canada.
Operator	Vale Canada Limited.
Mineral titles <sup>(2)</sup>	- Mining Claim Leases (MCL) are in good standing and expire between 2021 and 2025.
	- Transition Agreement with the government of Manitoba will
	renew MCLs to Mineral Leases, with renewable terms of 21
	years. We can continue to operate during the renewal process.
	Total acreage of MCL's and Mineral Leases: 1,793 ha.
Stage/ Operations	Production stage since 1961. Integrated underground mining and milling operations.
Key permit conditions	We have or expect to obtain in a timely manner the necessary permits for operations.
Mine types and mineralization styles	Nickel. Primarily underground mining operations with nickel sulfide ore bodies, which also contain copper, PGMs and cobalt.
Associated facilities and infrastructure	Following the closure of Thompson Smelter and Refinery, since the second half of 2018, nickel concentrate is shipped from Thompson to be processed at Sudbury integrated operations and/or Long-Harbour refinery, depending on the demand.
	Other facilities: Waste and tailings disposal structures.  Logistics: From Thompson, the nickel concentrate can be trucked or railed to Winnipeg (Manitoba) or directly railed to Sudbury (Ontario) or Trois-Rivieres, (Quebec). From Trois-
	Rivieres, the concentrate is stored at the port and loaded aboard a ship for Long Harbour Refinery (Newfoundland & Labrador).
	<i>Energy:</i> Hydro-electric power supplied by Manitoba's provincial utility company.

<sup>(1)</sup> After the completion of the transaction related to the sale of minority interests in VBM, ownership interest will change. See Overview—Business Overview—Significant Changes in Our Business.

# VOISEY'S BAY AND LONG HARBOUR

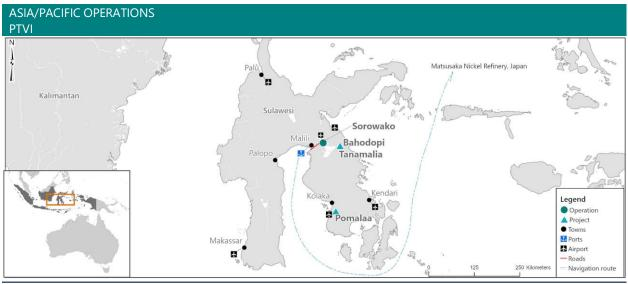
<sup>(2)</sup> Area with resources associated.



Ownership interest	100% <sup>(1)</sup>
Location	Newfoundland and Labrador, Canada.
Operator	Vale Newfoundland & Labrador Limited which is wholly owned by Vale Canada Limited.
Mineral titles <sup>(2)</sup>	Mining lease expiring in 2027 with a right of further renewals for 10-year periods.  Acreage: 1,599 ha.
Stage/ Operations	Production stage since 2005. Integrated mining and milling operation at Voisey's Bay producing nickel and copper concentrates. further integrated with Long Harbour Refinery (in operation since 2014).
Key permit conditions	We have or expect to obtain in a timely manner the necessary permits for operations.
Mine types and mineralization styles	Nickel and copper. Open pit and underground mining operations with nickel-copper sulfide ore bodies, which also contain cobalt.
Associated facilities and infrastructure	Processing plant: Nickel concentrate from Voisey's Bay (Labrador) is refined at Long Harbour (Newfoundland) to produce finished nickel rounds, as well as associated copper and cobalt products. Since the second half of 2021, Long Harbour also started processing additional feed from Thompson, Manitoba. Copper concentrate produced by Voisey's Bay (Labrador) is directly sold to the market.  Other facilities: Waste and tailings disposal structures.  Logistics: The copper and nickel concentrate from Voisey's Bay are transported to the port by haulage trucks and then shipped by dry bulk vessels to either overseas markets (copper) or to our Long Harbour facilities (nickel) for further processing. Thompson concentrate is sent to Long Harbour by rail and ship.  Energy: Power at Voisey's Bay is 100% supplied through Valeowned diesel generators. Power at the Long Harbour refinery is supplied by the Newfoundland and Labrador provincial utility company.

<sup>(1)</sup> After the completion of the transaction related to the sale of minority interests in VBM, ownership interest will change. See *Overview—Business Overview—Significant Changes in Our Business*.

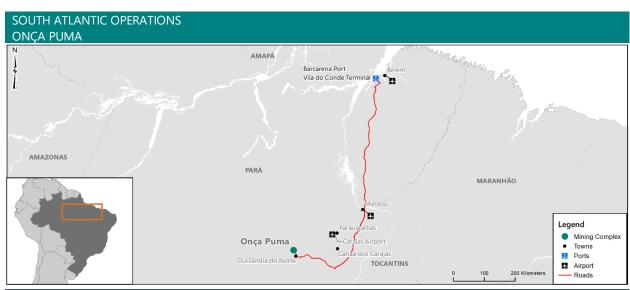
<sup>(2)</sup> Area with reserves and resources associated.



Ownership interest	Owned by PT Vale Indonesia Tbk (PTVI). We indirectly hold 44.33% of PTVI, Sumitomo Metal Mining (Sumitomo) holds 15.0%, PT Mineral Industri Indonesia (Persero) (MIND ID) holds 20% and the public holds 20.64%). <sup>(1)</sup>	
Location	Sulawesi Province, Indonesia.	
Operator	PTVI.	
Mineral titles <sup>(2)</sup>	Contract of Work expires in 2025, with right to two consecutive ten-year extensions.  Acreage: 118,017ha.	
Stage/ Operations	Comprised of the Sorowako operation and the Pomalaa, Bahodopi and Tanamalia projects.  Sorowako is at production stage since 1978 and engages in mining and value-added smelting activities in the production of nickel matte.  Bahodopi and Pomalaa projects are in the construction phase and Tanamalia project is at exploration stage. The first two have completed the FEL3 technical study and the last one has the FEL1 technical study in progress.	
Key permit conditions	We have or expect to obtain in a timely manner the necessary permits for operations.	
Mine types and mineralization styles	Nickel laterite deposits (which also contains cobalt as an associated mineral) mined or designed to be mined using the open pit mine method.	

# Associated facilities and infrastructure *Processing plant:* PTVI mines nickel laterite ore and produces nickel matte, which is shipped primarily to our nickel refinery in Japan. Pursuant to life of mine off take agreements, PTVI sells part of its production to Vale Canada (currently, 80%) and part of Sumitomo (currently 20%). Vale Canada annual share of the offtake of PTVI may change based on the total production of PTVI. Other facilities: Waste disposal structures and hydroelectric power facilities. Logistics: PTVI nickel matte product is trucked approximately 55 km to the river port at Malili and then loaded onto barges. Energy: Produced primarily by PTVI's low-cost hydroelectric power plants on the Larona River (there are currently three facilities). PTVI has thermal generating facilities to supplement its hydroelectric power supply with a source of energy that is not subject to hydrological factors. Processing and Logistics Facilities for the projects: The projects consider the sale of the run of mine, which means we are not considering the inclusion of a processing plant or transport logistics.

<sup>(1)</sup> After the completion of the transactions related to the sale of minority interests in VBM and the sale of minority interests in PTVI, ownership interest may change. For more information see *Overview—Business Overview—Significant Changes in Our Business*.
(2) Area of the contract of work (COW).



Ownership interest	100% <sup>(1)</sup>
Location	Pará, Brazil.
Operator	Mineração Onça Puma S.A.
Mineral titles <sup>(2)</sup>	Mining concession with no expiration date, applications for mining concession and exploration permit with final exploration report.  Acreage: 35,186 ha.
Stage/ Operations	Production stage since 2010. Two main open pits (Onça and Puma), satellite deposits (Puma W, Guepardo and Mundial), and a smelting operation producing a high-quality ferronickel for application within the stainless-steel industry.

Key permit conditions	We have or expect to obtain in a timely manner the necessary permits for operations. For more information on licensing, see Additional Information—Legal Proceedings—Legal Proceedings Seeking Suspension of Certain Operations in the State of Pará.
Mine types and mineralization styles	Nickel laterite deposit, open pit mining.
Associated facilities and infrastructure	Processing plant: The operation produces ferronickel via a rotary kiln electric furnace process. We are currently operating a single line with one electric furnace and two lines of calcine and rotary kilns, with nominal capacity estimated at 27,000 metric tons per year. We have approved the construction of the second furnace.  Other facilities: Waste and tailings disposal structures.  Logistics: The ferro nickel is transported by truck to the Vila do Conde maritime terminal in the Brazilian state of Pará and exported in ocean containers.  Energy: Supplied through the national electricity grid. Produced directly by our power plants or acquired through power purchase agreements.

<sup>(1)</sup> After the completion of the transaction related to the sale of minority interests in VBM, ownership interest will change. See *Overview—Business Overview—Significant Changes in Our Business*.

# NICKEL REFINERIES



Long Harbour, Port Colborne and Copper Cliff are described as part of Canadian operations summary above.

	CLYDACH	MATSUSAKA
Ownership	100% (1)	We own 87.2% of the shares, and Sumitomo
interest		owns the remaining shares.
Location	Clydach, Wales (U.K.).	Matsusaka, Japan.
Operator	Vale Europe Limited.	Vale Japan Limited.
Capacity	Standalone nickel refinery (producer of finished nickel), with nominal capacity of 40,000 metric tons per year.	Standalone nickel refinery (producer of intermediate and finished nickel), with a nominal capacity of 60,000 metric tons per year for intermediate nickel products (for finished nickel product capacity the estimated capacity is 30,000 mt).

<sup>(2)</sup> Area with reserves and resources associated.

	CLYDACH	MATSUSAKA
Operations	Processes a nickel intermediate product,	Produces intermediate products for further
	nickel oxide, supplied from our Sudbury and	processing in our refineries in the UK, and
	Matsusaka operations to produce finished	Canada, and finished nickel products using
	nickel in the form of powders and pellets.	nickel matte sourced from PTVI.
Energy	Supplied through the national electricity	Supplied through the national electricity grid.
	grid.	Acquired from regional utility companies.
Logistics	Transported to final customer in the UK and	Products trucked over public roads to customers
	continental Europe by truck. Products for	in Japan. For overseas customers, the product is
	overseas customers are trucked to the ports	loaded into containers at the plant and shipped
	of Southampton and Liverpool and shipped	from the ports of Yokkaichi and Nagoya.
	by ocean container.	

<sup>(1)</sup> After the completion of the transactions related to the sale of minority interests in VBM and the sale of minority interests in PTVI, ownership interest will change. See Overview—Business Overview—Significant Changes in Our Business.

### 2.1.2 Production

The following table sets forth our annual mine production by operating mine and the average percentage grades of nickel and copper. Please, note that: (i) the mine production at Sorowako Mine represents the product from the PTVI's screening station delivered to the processing plant and does not include nickel losses due to drying and smelting; (ii) for our Sudbury, Thompson and Voisey's Bay operations, the production and average grades represent the run of mine delivered from those operations to respective mills and do not include adjustments due to beneficiation, smelting or refining; (iii) for our Onça Puma operation in Brazil the production and average grade represents the run of mine not accounting for losses due to processing.

	202	2023 <sup>(1)</sup>					2021 <sup>(1)</sup>			
	Dunalization	Gra	ade	Dunalization	Gr	ade	Dun alvertion	Gra	ade	
	Production	uction Cu 1		Production	Cu	Ni	Production	Cu	Ni	
Sudbury, Ontario										
Copper Cliff	985	1.3	1.1	748	1.3	1.2	468	1.6	1.2	
Creighton	406	2.2	2.9	433	2.2	2.6	330	2.8	2.6	
Garson	650	1.0	1.0	616	1.2	1.3	410	1.1	1.4	
Coleman	863	2.5	1.4	875	2.6	1.5	664	3.3	1.4	
Totten	518	1.9	1.3	414	1.9	1.6	256	1.6	1.2	
Ontario - total	3,422	1.8	1.4	3,086	1.9	1.5	2,128	2.2	1.5	
Manitoba										
Thompson	682	0.1	1.9	608	0.1	1.6	646	-	1.8	
Voisey's Bay										
Ovoid+Discovery Hill	1,360	0.5	8.0	1,575	0.7	1.3	2,061	1.0	2.0	
Reid Brook+Eastern Deeps	400	0.8	1.9	89	0.7	1.7	-	-	-	
Indonesia										
Sorowako <sup>(2)</sup>	5,762	0	1.2	4,565	0	1.3	4,149	-	1.8	
Brazil	·									
Onça Puma	1,247	0	1.8	1,726	0	1.9	2,016	-	2.1	

<sup>(1)</sup> Production is stated in thousands of metric tons. Grade is % of copper or nickel, respectively.

<sup>(2)</sup> These figures correspond to 100% production and are not adjusted to reflect our ownership. We own a 44.33% interest in PTVI.

The following table provides information about our nickel production, including nickel refined through our facilities and intermediates designated for sale. The numbers below are reported on a contained nickel basis.

Mine	Туре	year	Finished production by ore source for the year ended December 31, (thousand metric tons contained nickel)							
		2023	2022	2021						
Sudbury	Underground	38.2	38.9	32.2						
Thompson	Underground	7.9	9.9	5.9						
Voisey's Bay <sup>(1)</sup>	Open pit/Underground	13.5	24.4	38.1						
Sorowako <sup>(2)</sup>	Open cast	64.1	63.9	65.4						
Onça Puma	Open pit	17.0	23.6	19.1						
External <sup>(3)</sup>	<del>_</del>	24.2	18.3	6.0						
Total <sup>(4)</sup>		164.9	179.0	166.7						

<sup>(1)</sup> Includes finished nickel produced at Long Harbour.

## 2.1.3 Individual property disclosure

We consider Sudbury to be a material property, for purposes of S-K 1300. There have been no material changes in the reported reserves or resources or in the material assumptions and information since the last technical report summary filed.

# 2.1.3.1 Sudbury

## **Property Description**

The Sudbury property is in the Greater City of Sudbury, which is approximately 330 km North–Northeast of the city of Toronto in the Province of Ontario, as illustrated below. Our Sudbury operations consist of:

- Production stage underground mines (Coleman, Copper Cliff, Creighton, Garson, Totten), a non-operating mine (Stobie), in addition to exploration stage and non-producing deposits (e.g., Victor and Copper Cliff Pit);
- Processing and refining capabilities are a combination of facilities in Sudbury (Clarabelle Mill, Copper Cliff Smelter and Nickel Refinery), Port Colborne Nickel Refinery, which is located in in Port Colborne, Ontario, about 160 km from Toronto, Ontario.

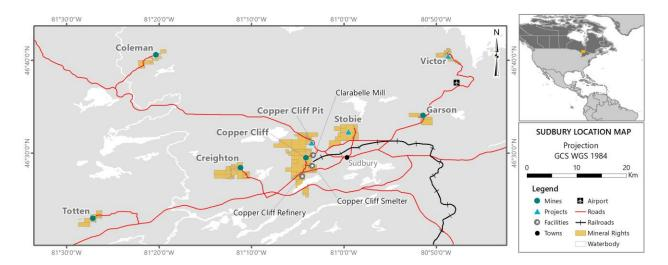
The following table shows the locations of the central mass point of the Sudbury operations in WGS 1984 datum.

Mine	Latitude (north)	Longitude (west)
Coleman	46°40′37.0	81°20′21.2
Copper Cliff	46°29′29.0	81°04′05.0
Creighton	46°28′23.7	81°04′05.0
Garson	46°34′02.9	80°51′26.4
Copper Cliff Pit	46°31′05.4	81°03′30.2
Stobie	46°32′15.3	80°59′31.1
Totten	46°22′55.2	81°27′09.8
Victor	46°40′26.8	80°48′44.2

<sup>(2)</sup> These figures have not been adjusted to reflect our ownership. We own a 44.33% interest in PTVI.

<sup>(3)</sup> Finished nickel processed at our facilities using feeds purchased from unrelated parties.

<sup>(4)</sup> These figures do not include tolling of feeds for unrelated parties.



#### Infrastructure

The Sudbury operations currently have all infrastructure in place to support mining and processing activities.

Our operations in Sudbury have a 120-year history of mining in the region, and we possess a highly skilled and trained workforce as well as sophisticated local goods and service providers to support our mining operations. Multiple transportation routes access the Sudbury area inclusive of air, rail and vehicle transport. Access to the various mine and deposit sites is through a system of numbered municipal roads and roads operated by us.

Electrical power for the Sudbury operations is primarily sourced from grid supply approximately 70%, considering that a portion of the demand is met by our hydroelectric power facilities. In Sudbury, all incoming grid-connected power and hydroelectric generation is distributed to mines and processing plants through our electrical distribution network, consisting of 69 kV distribution power lines, substations, transformers, breakers, disconnects and other electrical equipment. This distribution system is owned, operated, and maintained by us. We consume 100% of our self-generated hydro generation. The hydroelectric facilities have a nameplate capacity of 55 MWh.

Process water for Clarabelle Mill is sourced from water recycled from the tailings complex. Mines depend on the Vermilion River water intake which is owned and operated by us. The intake pumps raw water from the river to Creighton where it is treated at the Vermilion water treatment plant. After treatment, water is supplied to mines in the Sudbury area, Clarabelle Mill, Copper Cliff Smelter, and Copper Cliff Refinery.

#### Geology and Mineralization

Deposits within the Sudbury Igneous Complex (SIC) are examples of nickel–copper mineralization related to magnetism following a meteorite impact. The SIC is exposed as an elliptical ring with a northeast-trending long axis of approximately 72 km and a short axis of approximately 27 km. Sudbury deposits host three principal styles of mineralization: Contact-style, Offset-style, Footwall style. However, the three mineralization environments can be quite variable, transitional, and many exhibit characteristics fitting more than one mineralization environment description.

#### **Exploration**

The first exploration activities date back to 1856 when nickel was first discovered. Over the years different exploration activities have been carried out, including geological mapping, drilling, ore control field sampling and geophysics. We continually invest in mineral exploration with the aim of expanding our mineral resources and mineral reserves and to achieve an adequate level of confidence in the resource estimate that supports our mining plans.

#### Mineral Rights

Our landholdings in the area include mining claims, mining leases, patented claims, and mining licenses of occupation. The total Mineral Rights area of the Ontario licenses containing the mineral resource and mineral reserve estimate (MRMR) footprint is determined by vertically projecting mineral envelopes to surface and itemizing by license surface area. The total Mineral Rights area contains 172 licenses totaling approximately 9,062 ha. We hold Mineral Rights licenses in Ontario as follows: 168 licenses are registered patents, two licenses are 21-year mining leases, one license is a mining license of occupation, and one license is an unpatented mining claim. Each of these license types are subject to terms, applicable fees and/or penalties as defined by their current expiry dates, and/or if said expiry dates are properly renewed or breached as per definition in the Provincial Mining Act of Ontario. We also have mineral rights outside of the defined MRMR footprint held under various license titles listed above. These licenses and their mineral rights are kept in good standing with exploration expenditures or where applicable cash in lieu of expenditures.

## Surface rights

We hold sufficient surface rights for the current life of mine. In the Sudbury district, we are the registered owner of mining rights and surface rights or a combination of both shown as fee simple lands and mining leased lands.

#### Current, planned, future mining plans

Mines are owner-operated and use conventional equipment. The current extraction methods used in underground mining are conventional bulk stopping and narrow vein cut-and-fill mining methods, depending on the mine and geological setting. As part of the long-term strategy and continuous pursuit to add value to the company, by bringing operational reliability, expanding mineral resources and reserves portfolio and development of additional future production capacity we continually invest in mineral exploration.

#### Asset details and modernization

Over the years, current and previous owners have invested capital to modernize the property, and we now have equipped some of our mines with a wireless network underground (LTE and Wi-Fi), tele-remote mobile equipment and battery electric vehicles. Our underground mines also rely on a robust micro seismic network, as part of our seismic management plan. As part of our innovation program, we are also testing continuous development with deployment of a mechanical rock excavation machine in Sudbury. Our mobile and fixed assets follow a strategic maintenance program for repair, refurbishment and replacement. Our underground development drifts are also part of a ground control monitoring program, for timely rehabilitation and/or enhancement of ground support when needed.

#### Total property book value

The book value of the property and its associated plant and equipment was US\$6,410 million as of December 31, 2023, which does not include goodwill for Energy Transition Metals operations.

# Operator history

The Sudbury, Ontario operations have over 120 years of active mining history, and exploration activities that date back to 1856 when nickel was first discovered. Various company names are documented in Ontario's history such as the Canadian Copper Company of Cleveland, Mond Nickel company, International Nickel Company, Ltd. (joint venture by the Canadian Copper Company, Orford Copper Company and American Nickel Works. Nickel refinery at Clydach, Wales constructed by the Mond Nickel Company) and the British American Nickel Corporation. In 1975, Inco became the formal name of the International Nickel Company of Canada, Limited and in 2006 CVRD obtained ownership of Inco. CVRD rebranded itself to Vale and CVRD—Inco changed its name to Vale Inco and in 2010, Vale Inco changed its name to Vale Canada Limited.

### Encumbrances and permitting requirements

There are no known encumbrances on the property, considering the part of the property with reserves or resources associated.

### Reserves and resources

The mineral resources and reserves in Ontario are shown as of year ending 2023. For each table, the price, timeframe and point of reference used, when estimating mineral resources and reserves are highlighted.

### Mineral resource estimate

For a discussion of the changes from the previous fiscal year, see *Information on the Company—Reserves and Resources*. We do not consider the current change as material. All disclosure of mineral resources is exclusive of mineral reserves.

Sudbury - Summary of Nickel, Cobalt, Copper, PGMs and Gold Mineral Resources as of December 31 (1)	Sudbury -	- Summary	of Nickel Coba	lt Copper PGMs ar	nd Gold Mineral	Resources as of De	ecember 31 (1)(2)(3)
--	-----------	-----------	----------------	-------------------	-----------------	--------------------	----------------------

		Juan	rary 50	iiiiiiiiiiiiiiiiiiiiiiiiiiiiiiiiiiiiii	of Mickel	, cobart,	, copper	, i divis and	GOIG IVIII	iciai ites	our ces c	15 OI DC	ciriber.	71		
Catagony				2023						2	022				Cut-off	Metallurgical
Category	Tonnage	Ni	Со	Cu	Pt	Pd	Au	Tonnage	Ni	Со	Cu	Pt	Pd	Au	grade <sup>(4)</sup>	recovery <sup>(4)</sup>
Measured	7.5	1.13	0.03	2.29	1.85	2.39	0.97	5.5	1.13	0.03	2.33	1.92	2.39	0.90		
Indicated	32.2	1.43	0.04	2.44	1.00	1.25	0.39	38.2	1.30	0.03	2.14	0.90	1.11	0.35	26–236 US\$/t	Ni: 65-90% Cu: 85-90%
Measured + Indicated	39.7	1.37	0.04	2.41	1.16	1.47	0.49	43.7	1.28	0.03	2.16	1.03	1.27	0.42	3.5% CuEq	Co: 20-35% Pt: 70-80% Pd: 80-90% Au: 60-75%
Inferred	8.6	1.9	0.04	2.3	1.2	1.3	0.4	18.2	1.3	0.04	1.4	0.9	1.0	0.3		

<sup>(1)</sup> The mineral resource reasonable prospects of economic extraction were determined using the following price ranges: nickel US\$13,376-20,000/t, copper US\$4,365-9,500/t, cobalt US\$11,023-52,911/t, platinum US\$1,124-1,290/oz, palladium US\$225-1,400/oz, gold US\$700-1,450/oz, depending on the deposit. For each deposit, mineral resource prospect of economic extraction was determined based on a commodity price assumption established at the time of mine design. The commodity price assumption for each deposit continues to provide a reasonable basis for establishing the prospects of economic extraction for mineral resources estimated at this deposit as of December 31, 2023.

<sup>(2)</sup> Resources are reported on a 100% basis, as operations are entirely owned by us. After the completion of the transaction related to the sale of minority interests in VBM, ownership interest will change. See Overview—Business Overview—Significant Changes in Our Business.

<sup>(3)</sup> Tonnage is in millions of dry metric tons. Cu, Ni, Co grades are in (%), Pt, Pd and Au grades are in g/t. Point of reference of the estimate is in situ.

<sup>(4)</sup> Cut-off grade and metallurgical recovery by element are shown as ranges due to inherent variability in the mineral deposits requirements and timing of the associated estimate. A CuEq cut-off is used only at the Victor copper deposits.

<sup>(5)</sup> Numbers have been rounded.

### Mineral reserves estimate

For a discussion of the changes from the previous fiscal year, see *Information on the Company—Reserves and Resources*. We do not consider the current change as material.

	Sudbury - Summary of Nickel, Cobalt, Copper, PGMs and Gold Mineral Reserves as of December 31 (1)(2)(3)(6)															
Catanan			2	023						2	022				Cut-off	Metallurgical
Category	Tonnage	Ni	Со	Cu	Pt	Pd	Au <sup>(5)</sup>	Tonnage	Ni	Со	Cu	Pt	Pd	Au <sup>(5)</sup>	grade <sup>(4)</sup>	recovery <sup>(4)</sup>
Proven	19.1	1.47	0.04	1.73	1.05	1.04	0.45	18.1	1.55	0.04	1.87	1.15	1.14	0.47		Ni: 65-90% Cu: 80-90%
Probable	56.0	1.40	0.04	1.24	0.77	1.00	0.27	54.3	1.44	0.04	1.32	0.84	1.11	0.29	8.7–236 US\$/ton	Co: 20-35% Pt: 65-75%
Total	75.1	1.42	0.04	1.37	0.84	1.01	0.32	72.4	1.47	0.04	1.46	0.92	1.11	0.34	234, (011	Pd: 75-90% Au: 50-75%

<sup>(1)</sup> The mineral reserve economic viability was determined based on a commodity price curve with long-term price of per metric ton of US\$18,050 nickel, US\$8,275 copper, US\$46,925 cobalt. US\$1,225/oz platinum US\$1,125/oz palladium and gold US\$1,625/oz.

<sup>(2)</sup> Reserves are reported on an 100% basis, as operations are entirely owned by us. After the completion of the transaction related to the sale of minority interests in VBM, ownership interest will change. See Overview—Business Overview—Significant Changes in Our Business.

<sup>(3)</sup> Tonnage is in millions of dry metric tons. Ni, Cu, Co grades are in (%), Pt, Pd and Au grades are in g/t. The point of reference is the point of delivery to the process plant.

<sup>(4)</sup> Cut-off, metallurgical recovery, pricing data is shown as ranges, due to the variability in specific orebody requirements and timing of the associated estimate.

<sup>(5)</sup> Figures shown do not deduct the streaming amounts. For a description of our streaming arrangement with Wheaton, see Section 2.3 PGM's and other Precious Metals.

<sup>(6)</sup> Numbers have been rounded.

## 2.1.4 Nickel Strategy

A key aspect of our strategy for the nickel business is retaining our product leadership position supplying nickel for the global renewable energy transition, while striving to be a sustainable operator and a global benchmark for health and safety in the industry and in the communities neighboring our operations. We are focused on transforming the business, continuing to review asset utilization, optimizing our operations and concentrating our efforts to increase productivity and improve returns, while preserving capacity for growth. We are one of the world's largest nickel producers, with large-scale, long-life and low-carbon assets. Leveraging our substantial resource base and diversified mining operations, we produce nickel products from nickel sulfide and laterite sources utilizing advanced technology. Our commercial footprint is global, with a focus on providing top-tier customer service.

Our nickel products are tailored to meet the needs of customers across different industries and geographies, including those requiring high-purity nickel as well as the rapidly evolving electric vehicle battery supply chain. In 2023, 36.1% of our global nickel production came from our Canadian operations, which benefits from the use of renewable energy, and a stable jurisdiction with strong ESG standards and credentials.

Our operations in the North Atlantic position us well to supply into the electric vehicle market, in line with our low-carbon agenda. We have agreements to sell our low-carbon Class I nickel to several North American and European producers in the electric vehicle supply chain. In the medium term, we are targeting to direct 30-40% of our Class I nickel production to the electric vehicle battery market. We are also exploring other partnerships on a regular basis.

The plating rounds and nickel melt rounds from our Long Harbour processing plant, a leading-edge hydrometallurgical facility on Canada's East Coast, are one of the least carbon-intensive nickel products on the market. With a carbon footprint of  $4.0t\ CO_2$  e per tonne, these Class I nickel products position us well for supplying to the electric vehicle industry.

In 2022, we made significant advancements on two replacement projects in Canada: Voisey's Bay Underground and phase 1 of the brownfield expansion of Copper Cliff Mine. Both projects have high nickel content and a significant amount of base-metal/precious metal by-products. For our operation in Onça Puma in Brazil we obtained approval for the construction of the 2nd furnace, and the option to develop, through joint ventures, the Pomalaa and Bahodopi projects in Indonesia, which have reached groundbreaking.

In 2023, we made significant advancements on the Voisey's Bay Underground replacement project in Canada and Cooper Cliff Mine replacement project which commenced hoisting in September of 2022 and is continuing its production ramp up. Both projects have high nickel content and a significant amount of base-metal/precious metal byproducts.

#### 2.1.5 Customers and sales

Our nickel customers are broadly distributed on a global basis. In 2023, 24% of our refined nickel sales were delivered to customers in Asia, 25% in Europe, 48% in North America and 3% in other markets. We have short-term fixed-volume contracts with customers for most of our expected annual nickel sales. These contracts generally provide stable demand for a significant portion of our annual production. We also have multiple long-term agreements to sell our Class I nickel, including into the North Atlantic electric vehicle market.

Nickel is an exchange-traded metal, currently listed on the London Metal Exchange (LME) and Shanghai Futures Exchange (SHFE), and most nickel products are priced according to a discount or premium to the LME price, depending primarily on the nickel product's physical and technical characteristics. Our finished nickel products represent what is known in the industry as "primary" nickel, meaning nickel produced principally from nickel ores (as opposed to "secondary" nickel, which is recovered from recycled nickel-containing material). Finished primary nickel products are distinguishable in terms of the following characteristics, which determine the product price level and the suitability for various end-use applications:

- nickel content and purity level: (i) intermediates have various levels of nickel content, (ii) nickel pig iron has 1.5-15% nickel, (iii) ferro-nickel has 15-40% nickel, (iv) refined nickel with less than 99.8% nickel, including products such as Tonimet™ nickel, (v) standard LME-grade nickel has a minimum of 99.8% nickel, and (vi) high-purity nickel has a minimum of 99.9% nickel and does not contain specific elemental impurities;
- shape (such as discrete or filamentary powders, pellets, discs, squares and strips);
- size (from micron powder particles to large full-sized cathodes); and
- packaging (such as bulk, 2-ton bags, 250 kg drums, 10 kg bags).

In 2023, the principal first-use applications for primary nickel were:

- stainless steel (64% of global nickel consumption);
- non-ferrous alloys, alloy steels and foundry applications (13% of global nickel consumption);
- nickel plating (6% of global nickel consumption);
- battery precursors (15% of global nickel consumption); and
- others (2% of global nickel consumption).

In 2023, 93% of our refined nickel sales were made into non-stainless-steel applications, compared to the industry average for nickel producers of 36%. This brings more diversification and sales volume stability to our nickel revenues. As a result of our focus on higher-value segments, our average realized nickel prices for refined nickel have typically exceeded LME cash nickel prices.

We offer sales and technical support to our customers on a global basis through an established marketing network headquartered at our head office in Toronto (Canada). We have a well-established global marketing network for finished nickel with sales and technical support distributed around the world with presence in Singapore and Toronto (Canada) and have sales managers located in St. Prex (Switzerland), New Jersey (United States) and at several locations throughout Asia. For information about demand and prices, see *Operating and Financial Review and Prospects—Overview—Major Factors Affecting Prices*.

#### 2.1.6 Competition

The global nickel market is highly competitive. Our key competitive strengths include our long-life mines, sophisticated exploration and processing technologies, and a diversified portfolio of products. Our global marketing reach, diverse product mix, and customer technical support direct our products into applications and geographic regions that offer the highest margins for our products.

Our nickel production represented 5% of global consumption for primary nickel in 2023. In addition to us, the largest mine-to-market integrated suppliers in the nickel industry (each with its own integrated facilities, including nickel mining, processing, refining and marketing operations) are Tsingshan Group, Jiangsu Delong Nickel, Jinchuan Nonferrous Metals Corporation, Nornickel and Eramet. Together with us, these companies accounted for about 45% of global refined primary nickel production in 2023.

The quality of nickel products determines its market suitability. Upper Class I products, which have higher nickel content and lower levels of deleterious elements, are more suitable for high-end nickel applications, such as the growing electric vehicle market (batteries) and utilization in specialty industries (e.g., aircraft and spacecraft) and draw a higher premium. Lower Class I products have slightly higher levels of impurities compared to Upper Class I products and are suitable for more general nickel applications, such as foundry alloys and generally receive a lower premium compared to Upper Class I products. Class II products, which have lower nickel content and higher levels of deleterious elements, are mostly used in the making of stainless steel. Intermediate products do not represent finished nickel production and are generally sold at a discount given that they still need to be processed before being sold to end customers.

Much of the world nickel production is composed of Class II nickel products (59% of the global market in 2023), which include nickel pig iron (NPI) and ferro nickel (with nickel content under 99%). Most of our products are high quality nickel products, which makes us the supplier of choice for specialty nickel applications. In 2023, 56% of our nickel

products were Upper Class I, 12% were Lower Class I, 22% were Class II and 10% were Intermediates.

While stainless steel production is a major driver of global nickel demand, stainless steel producers can obtain nickel with a wide range of nickel content, including secondary nickel (scrap). The choice between primary and secondary nickel is largely based on their relative prices and availability. See *Operating and Financial Review and Prospects—Overview—Major Factors Affecting Prices—Nickel*.

Competition in the nickel market is based primarily on quality and reliability of supply and price. We believe our operations are competitive in the nickel market because of the high quality of our nickel products.

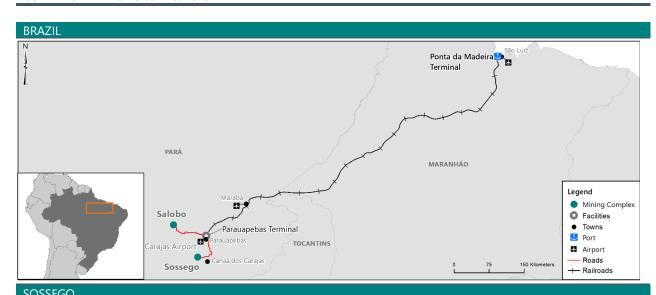
# 2.2 Copper

# 2.2.1 Properties

We conduct our copper operations primarily through our wholly owned subsidiary Salobo Metais S.A. in Brazil, and through our subsidiary Vale Canada Limited in Canada. Copper concentrate produced by the South Atlantic contains gold and, in the case of Salobo operation, silver. Our copper operations are described in the tables below.



# **COPPER OPERATIONS & PROJECTS**



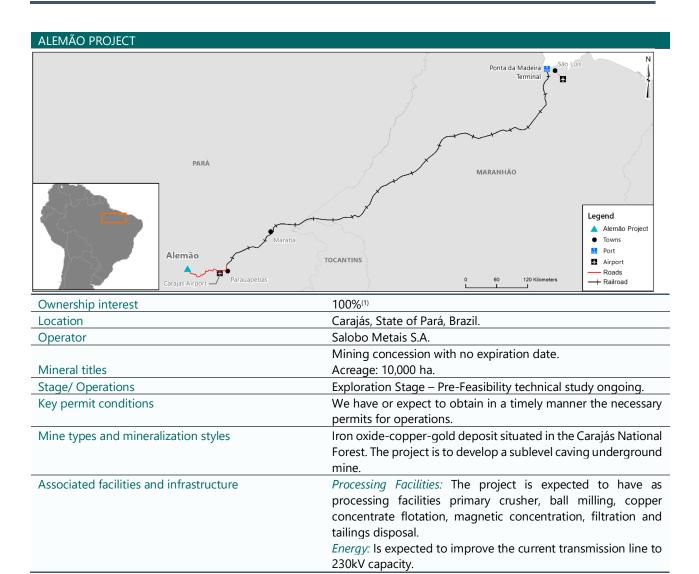
SOSSEGO	
Ownership interest	100%(1)
Location	Carajás, State of Pará, Brazil.
Operator	Salobo Metais S.A.
Mineral titles	Mining concession and application for mining concession with
	no expiration date.
	Acreage: 121,597 ha.
Stage/ Operations	Production stage since 2004. Four main open pits (Sossego,
	Sequerinho, Pista and Mata II) and a processing facility to
	concentrate the ore, and satellites deposits (118, Cristalino
	Bacaba, Barão Norte and Visconde).
Key permit conditions	We have or expect to obtain in a timely manner the necessary
	permits for operations.
	We are in the process of obtaining or renewing (i) waste and
	tailings storage facilities permits and (ii) social licenses related
	to projects.
	For information about environmental licensing, see
	Information on the Company—Regulatory Matters—Brazilian
	Regulation of Mining Dams and Additional Information—Legal
	proceedings—Legal Proceedings Seeking Suspension of Certain
National Association and Continuous Continuo	Operations in the State of Pará.
Mine types and mineralization styles	Iron oxide-copper-gold (IOCG) deposit, with copper as main
	element of economic interest and mined using the open pit
	method.

Associated facilities and infrastructure  Processing Facilities: The run of mine is processed at Sossego processing facilities with four main components: crushing, grinding, flotation and concentrate dewatering.  Other facilities: Waste and tailings disposal structures.  Logistics: We truck the concentrate to a storage terminal in Parauapebas and then transport it via EFC railroad to the Itaqui Port in São Luís, state of Maranhão. In Itaqui Port, we lease a storage terminal until 2023, with a proposal for an extension for another 20 years, currently under analysis by competent authorities.  Energy: Supplied through the national electricity grid. Produced directly by us or acquired through power purchase agreements.		
	Associated facilities and infrastructure	processing facilities with four main components: crushing, grinding, flotation and concentrate dewatering.  Other facilities: Waste and tailings disposal structures.  Logistics: We truck the concentrate to a storage terminal in Parauapebas and then transport it via EFC railroad to the Itaqui Port in São Luís, state of Maranhão. In Itaqui Port, we lease a storage terminal until 2023, with a proposal for an extension for another 20 years, currently under analysis by competent authorities.  Energy: Supplied through the national electricity grid. Produced directly by us or acquired through power purchase

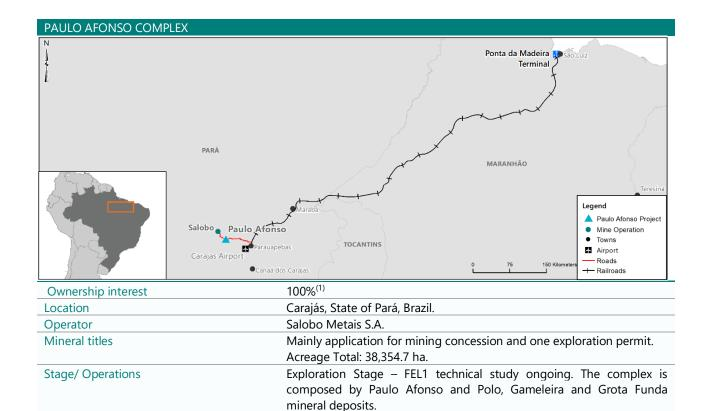
<sup>(1)</sup> After the completion of the transaction related to the sale of minority interests in VBM, ownership interest will change. See *Overview—Business Overview—Significant Changes in Our Business*.

SALOBO	
Ownership interest	100%(1)
Location	Carajás, State of Pará, Brazil.
Operator	Salobo Metais S.A.
Mineral titles	Mining concession with no expiration date.  Acreage: 9,181 ha.
Stage/ Operations	Production Stage since 2012. Integrated open pit mining and milling operations.
Key permit conditions	We have or expect to obtain in a timely manner the necessary permits for operations.
Mine types and mineralization styles	Iron oxide-copper–gold (IOCG) deposit, with copper and gold as main elements of economic interest and mined using open pit method.
Associated facilities and infrastructure	Processing Facilities: The run of mine is processed by means of standard primary and secondary crushing, conveying, roller press grinding, ball milling, copper concentrate flotation, tailings disposal, concentrate thickening, filtration and load out.  Other facilities: Waste and tailings disposal structures.
	Logistics: We truck the concentrate to a storage terminal in Parauapebas and then transport it via the EFC railroad to the Itaqui Port in São Luís, state of Maranhão. In Itaqui Port, we lease a storage terminal until 2023, with a proposal for an extension for another 20 years, currently under analysis by competent authorities.
	<i>Energy</i> : Supplied through the national electricity grid. Acquired through power purchase agreements.

<sup>(1)</sup> After the completion of the transaction related to the sale of minority interests in VBM, ownership interest will change. See *Overview—Business Overview—Significant Changes in Our Business*.



<sup>(1)</sup> After the completion of the transaction related to the sale of minority interests in VBM, ownership interest will change. See *Overview—Business Overview—Significant Changes in Our Business*.



(1) After the completion of the transaction related to the sale of minority interests in VBM, ownership interest will change. See Overview—Busine	?55
Overview—Significant Changes in Our Business.	

already available in the region.

mine.

Key permit conditions

Mine types and mineralization styles

Associated facilities and infrastructure

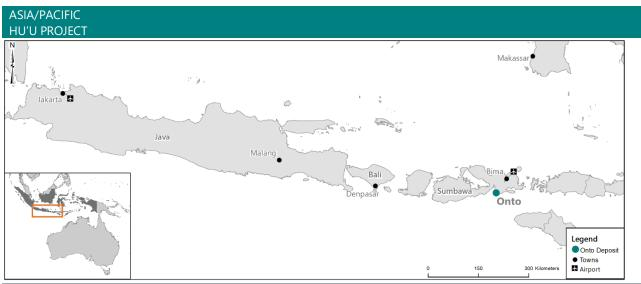
Part of the project is situated in the Carajás National Forest. We have or

expect to obtain in a timely manner the necessary permits for operations. Iron oxide-copper-gold deposit. The project is to develop an open pit

*Processing and Logistics Facilities:* This greenfield project is currently under a scoping study level for its processing facilities. The region already

*Energy:* The project foresees the extension of power transmission lines

has a solid ore railroad infrastructure that we use.



Ownership interest	80% owned by Vale <sup>(1)(2)(3)</sup> ; 20% owned by PT Antam Tbk
Location	Dompu and Bima Regencies of Province of Nusa Tenggara Barat (NTB)
	Sumbawa Island, Indonesia.
Operator	Sumbawa Timur Mining (STM).
Mineral titles <sup>(4)</sup>	Contract of Work covering approximately 19,260 ha is valid with the
	Government of Indonesia, comprising all the stages of a mining project.
	The exploration stage (feasibility study) based on Government's
	regulations can be extended annually until the feasibility study report is
	complete and approved. Following approval, the operation-production
	stage will start, and will be valid for 30 years, renewable subject to the
	Government's approval.
	Acreage: 19,260 ha.
Stage/ Operations	Exploration stage – Pre-Feasibility technical study ongoing.
Key permit conditions	We have or expect to obtain in a timely manner the necessary permits for
	operations.
Mine types and mineralization styles	The Onto copper-gold deposit is a large porphyry copper-gold deposit
	that also has some characteristics of high sulphidation epithermal
	deposits. The project is to develop an underground mine.
Associated facilities and infrastructure	Logistics: This project is a greenfield project, therefore the actual logistics
	of transporting ore as well as processing are still under study.
	<i>Infrastructure</i> : The existing infrastructure is under development due to the
	project's greenfield location.

<sup>(1)</sup> Owned by us through our wholly owned subsidiary Eastern Star Resources Pty Ltd.

# CANADA

See Information on the Company—Energy Transition Metals—Nickel—Properties

<sup>&</sup>lt;sup>(2)</sup>After the completion of the transactions related to the sale of minority interests in VBM ownership interest will change. See *Overview—Business Overview—Significant Changes in Our Business*.

<sup>(3)</sup> By the 20th or the 25th year post production (specific timing depends on the mining method adopted by STM), we are mandated to have divested some of our ownership interest to PT Antam Tbk or other Indonesian participants, as applicable, reducing our ownership interest to a maximum of 49%.

(4) Area of the contract of work.

#### 2.2.2 Production

The following table sets forth our annual mine production in our Salobo and Sossego mines and the average percentage grades of copper. The production and average grade represent run of mine production and do not include losses due to processing. For the annual mine production of copper as a co-product in our nickel operations, see *Information on the Company—Energy Transition Metals—Nickel—Production*.

	2023	2023 <sup>(1)</sup>		o(1)	2021 <sup>(1)</sup>		
	Production	Grade	Production	Grade	Production	Grade	
Brazil							
Sossego	6,873	0.7	10,552	0.6	16,164	0.7	
Salobo	49,034	0.6	38,203	0.6	39,418	0.6	
Total	55,907	0.6	48,755	0.6	55,582	0.7	

<sup>(1)</sup> Production is stated in thousands of metric tons. Grade is % of copper.

The following table sets forth information on our copper production.

Mine	Туре	Finished production by ore source for the year ended December 31, (thousand metric tons)				
		2023	2022	2021		
Brazil						
Sossego	Open pit	66.8	43.2	81.8		
Salobo	Open pit	180.4	127.8	144.6		
Canada (as co-product of nickel operations)						
Sudbury	Underground	57.9	59.2	46.2		
Voisey's Bay	Open pit/Underground	9.6	10.8	20.2		
Thompson	Underground	4.7	5.3	0.4		
External <sup>(1)</sup>	_	7.2	6.8	3.6		
Total		326.6	253.1	296.8		

<sup>(1)</sup> We process copper at our facilities using feed purchased from unrelated parties.

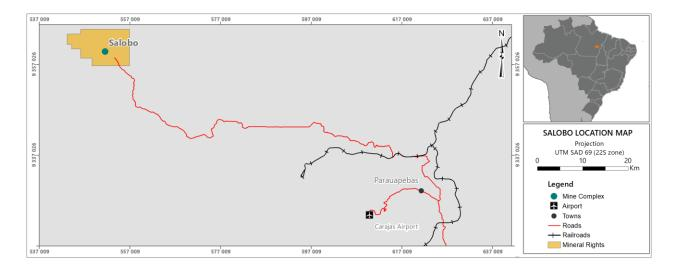
### 2.2.3 Individual property disclosure

We consider Salobo to be a material property, for purposes of S-K 1300. There have been no material changes in the reported reserves or resources or in the material assumptions and information since the last technical report summary filed for Salobo operations.

#### 2.2.3.1 Salobo

### Property description

Salobo operations constitute a production stage property situated in the Carajás Mining District, Pará State, Brazil, 90 km northwest of the city of Parauapebas. Geographic coordinates for the Salobo Operations are 5°47′27″S latitude and 50°32′5″ W longitude, using the Geographic \_SAD 69 coordinate system. Salobo operations are owned by Salobo Metais S.A., our wholly owned subsidiary.



#### Infrastructure

Salobo operations are connected via an all-weather road network to the cities of Parauapebas (90 km) and Marabá (240 km). There is a commercial airport at Carajás. Railroads link Carajás with the port city of São Luis.

The required water permits are adequate and current.

The Carajás district has a long history of mining operations. Personnel with experience in mining activities are available throughout the district. The workforce resides in Carajás, Parauapebas, and surrounding settlements.

Salobo is in the Northwest of the Carajás region within Tapirapé–Aquiri national forest. In the mine area the topography is steep, varying between 190–520 m in elevation. The area is heavily forested and dominated by relative dense trees with substantial underbrush. The Carajás district is within the eastern Amazon humid tropical rainforest and has distinct wet and dry seasons. Mining operations are conducted year-round.

# Geology and Mineralization

The Salobo deposit is an example of an iron oxide-copper-gold (IOCG) deposit and is hosted in the Carajás Mining District within Carajás Province, a sigmoidal-shaped, west–northwest–east–southeast-trending late Archean basin.

The mineralization consists of mineralogical assemblages of magnetite-chalcopyrite-bornite and magnetite-bornite-chalcocite in a number of styles as disseminations, stringers, stockworks, massive accumulations, fracture fillings, or veins.

The deposit extends over an area of approximately 4 km along strike (west–northwest), is 100–600 m wide, and has been recognized to depths of 750 m below the surface.

### **Exploration**

Exploration has occurred on the property since 1974 and includes geological mapping, drilling, and airborne geophysical surveys, metallurgical test work, environmental and baseline studies, mining studies, and permitting activities. We continually invest in mineral exploration with the aim of expanding our mineral resources and mineral reserves and achieving an adequate level of confidence in the resource estimate that supports our mining plans.

### Mineral Rights

We have a mining concession for Salobo operations, concession 807.426/1974, granted for copper ore, gold and silver by ANM on July 16, 1987, covering 9,180.60 ha.

#### Surface rights

Salobo is located entirely within the Tapirapé–Aquiri National Forest, which belongs to the Federal Government. There are no third-party properties adjacent to the mining complex. There are no associated payments related to surface rights.

#### Current, planned, future mining plans

Mining is carried out as an open pit truck-shovel operation with a planned mine life of approximately 26 years, ending in 2045. The process plant will continue to operate by reclaiming stockpiled material until 2053.

With the Salobo 3 expansion, the base case mine production schedule involves the movement of 126 Mtpy to feed an expanded processing capacity of 36 Mtpy, by processing a portion of the ore that would have been stockpiled in the previous 24 Mtpy production plan.

The process plant is designed to operate 365 days per year. The plant produces a copper concentrate that is transported by road to a rail offloading facility for rail transport to the seaport of São Luis.

The existing processing plants, Line 1 and Line 2 (Salobo I and II), each have a nominal 12 Mt capacity and we expect to complete their recovery plan by the first half of 2024. We are currently ramping-up the third line (Salobo III) that has a nominal 12 Mt circuit, to increase the process capacity to a total of 36 Mtpy.

#### Asset details and modernization

Salobo mine has been operating since 2012, with an open pit method, using shovels for ore and waste production, together with hydraulic shovels, wheel loaders, a fleet of off-road haul trucks and auxiliary equipment to maintain the access to production areas and slope drainage. A robust replacement program ensures that this equipment follows a manufacturer recommendation for life of asset and when the useful life of equipment is ending, we plan and invest in a fleet upgrade.

### Total property book value

The book value of the Salobo operations and its associated plant and equipment was US\$2,898 million, as of December 31, 2023, which does not include the shared infrastructure assets such as ports and railways.

#### Operator history

All exploration and development were conducted by us. Copper mineralization was discovered in the Igarapé Salobo region in 1974. Detailed exploration commenced in 1977. A scoping study was completed in 1981, and pilot studies ran from 1985 to 1987, culminating in the grant of a mining concession. A prefeasibility study was concluded in 1988, an initial feasibility study was conducted in 1998, updates to the feasibility study were undertaken in 2001 and 2002, and a final study was completed in 2004. The Salobo Operations commenced pre-stripping in 2009, and the first concentrate was produced in 2012. The factory improved its facilities twice. The first improvement was in 2014 with the addition of a second production line. The second improvement occurred in 2023, focusing on increasing the output via addition of the third production line.

### Encumbrances and permitting requirements

There are no material encumbrances for Salobo Operations.

#### Mineral resources

For a discussion of the changes from the previous fiscal year, see *Information on the Company—Reserves and Resources*. We do not consider the current change as material. All disclosure of mineral resources is exclusive of mineral reserves.

Salobo - Summary of Copper Mineral Resources as of December 31, (1)(2)(5)											
Catagoni	2023 <sup>(3)</sup>				2022		Cut-off	Metallurgical			
Category	Tonnage	Cu	Au	Tonnage	Cu	Au	grade	Recovery <sup>(4)</sup>			
Measured	22.4	0.35	0.17	37.7	0.37	0.15					
Indicated	529.1	0.47	0.24	492.1	0.47	0.24	0.25	Cu: 85.3%			
Measured + Indicated	551.5	0.47	0.23	529.8	0.46	0.23	%CuEq	Au: 66.4%			
Inferred	272.1	0.5	0.3	216.1	0.6	0.3					

<sup>(1)</sup> The mineral resource prospects of economic extraction were determined using the following price assumptions per metric ton: for copper US\$7,750/metric ton and for gold US\$1,525/oz.

#### Mineral reserves

For a discussion of the changes from the previous fiscal year, see *Information on the Company - Reserves and Resources*. We do not consider the current change as material.

	Salobo - Summary of Copper Mineral Reserves as of December 31, (1)(2)(3)(6)(7)												
Catagon	2023 2022							Metallurgical					
Category	Tonnage	Cu	Au (4)	Tonnage	Cu	Au (4)	grade	Recovery <sup>(5)</sup>					
Proven	289.1	0.65	0.38	251.8	0.69	0.40		6 06 604					
Probable	799.8	0.60	0.34	860.6	0.60	0.34	0.25% CuEq	Cu: 86.6%					
Total	1,088.9	0.62	0.35	1,112.4	0.62	0.35		Au: 67.7%					

<sup>(1)</sup> The mineral reserve economic viability was determined based on a commodity price curve with long-term price of per metric ton of US\$8,275/metric ton for copper, gold US\$1,625/oz.

### 2.2.4 Copper strategy

Copper has a solid long-term growth profile, driven by industrialization, construction, and electrical grid infrastructure expansion. Governments around the world have set ambitious decarbonization targets that, along with the dropping of renewable energy costs and green economy and stimulus investments, will be crucial for more intensive use of copper in renewable energy and electric vehicle-related infrastructure projects. We have significant opportunities to expand our copper business through organic growth. We have a strong portfolio of copper assets, and we intend to develop a multiyear copper expansion plan, especially with Salobo III, to support our strategic objective of up to 420 thousand tons per year of production capacity by 2026. In addition to these projects, we have other opportunities to grow in the future, such as the Alemão project, or even leveraging the knowledge and logistics that already exist in the Carajás region, while also evaluating opportunities to increase copper production in Canada and Indonesia. In Indonesia, we are advancing studies to develop the Hu'u project, a world-class deposit, which could further expand our copper business. We are also engaged in greenfield exploration for copper in some of the world's most prolific belts, looking for tier-one assets for future development.

#### 2.2.5 Customers and sales

From our South Atlantic operations, we sell most of our copper concentrates from Sossego and Salobo under medium- and long-term contracts to copper smelters in Europe and Asia. From our North Atlantic operations, we sell copper concentrates and copper matte produced in Sudbury domestically and to smelters in Europe and Asia under

<sup>(2)</sup> Resources are reported on an 100% basis, as operations are entirely owned by us. After the completion of the transaction related to the sale of minority interests in VBM, ownership interest will change. See *Overview—Business Overview—Significant Changes in our Business*.

<sup>(3)</sup> Tonnage is in millions of dry metric tons and Cu grades are in (%), Au grades in g/t. The point of reference for the estimate is in situ metric tons.

<sup>(4)</sup> The metallurgical recovery is shown as a range, due to the variability in specific orebody requirements and timing of the associated estimate.

<sup>(5)</sup> Numbers have been rounded.

<sup>(2)</sup> The reserves are reported on an 100% basis, as operations are entirely owned by us. After the completion of the transaction related to the sale of minority interests in VBM, ownership interest will change. See Overview—Business Overview—Significant Changes in our Business.

<sup>(3)</sup> Tonnage is in millions of dry metric tons and Cu grades are in (%), Au grades are in q/t. Point of reference is the point of delivery to the process plant.

<sup>(4)</sup> Figures shown do not deduct the streaming amounts. For a description of our streaming arrangement with Wheaton, see Section 2.3 PGM's and other Precious Metals.

<sup>(5)</sup> The metallurgical recovery is shown as a range, due to the variability in specific orebody requirements and timing of the associated estimate.

<sup>(6)</sup> Estimated consolidated copper ore reserves include 237.4 million dry metric tons of stockpile.

<sup>(7)</sup> Numbers have been rounded.

long-term contracts, as well as copper concentrates from Voisey's Bay under medium term contracts. Also, from our North Atlantic operations, we sell copper cathodes from Sudbury and Long Harbour under short-term contracts.

# 2.2.6 Competition

The global refined copper market is highly competitive. Producers are integrated mining companies and custom smelters, covering all regions of the world, while consumers are principally wire rod and copper alloy producers. Competition occurs mainly on a regional level and is based primarily on production costs, quality, reliability of supply and logistics costs. The world's largest copper cathode producers are Jiangxi Copper Company, Tongling Non-Ferrous Metals Group Co., Corporación Nacional del Cobre de Chile (Codelco), Aurubis, Freeport McMoRan and Jinchuan, each operating at the parent company level or through subsidiaries. Our participation in the global refined copper cathodes market is marginal as we position ourselves more competitively in the copper concentrate market.

Copper concentrate and copper matte are intermediate products in the copper production chain. Both the concentrate and matte markets are competitive, having numerous producers but fewer participants and smaller volumes than in the copper cathode market due to the high levels of integration by the major copper producers.

In the copper concentrate market, mining occurs on a global basis with a predominant share from South America, while consumers are custom smelters located mainly in Europe and Asia. Competition in the custom copper concentrate market occurs mainly on a global level and is based on production costs, quality, logistics costs and reliability of supply. The largest competitors in the copper concentrate market are BHP Group, Glencore, Freeport McMoRan, Anglo American, Zijin Mining, Codelco, First Quantum Minerals, Rio Tinto and Southern Copper; each operating at the parent company level or through subsidiaries. Our market share in 2023 was about 1.7% of the total copper concentrate market.

# 2.3 PGMs and other precious metals

As by-products of our Sudbury nickel operations in Canada, we recover PGMs, as well as gold and silver. We operate a processing facility in Port Colborne, Ontario, which produces PGMs, gold and silver intermediate products using feed from our Sudbury operation. PGM concentrates, gold and silver intermediates from our Port Colborne operation are being sold to third parties.

Our copper concentrates from our Salobo and Sossego mines in Carajás, in the Brazilian state of Pará, contain gold and Salobo also contains silver. We realize the value of both gold and silver in the sale of these products. Notably, the production volume of silver from Salobo represents 53% of our total silver production.

We have sold to Wheaton Precious Metals Corp. (Wheaton) an aggregate of (i) 75% of the by-product gold contained in concentrate from our Salobo copper mine, in Brazil, for the life of mine, and (ii) 70% of the by-product gold from our Sudbury nickel mines, in Canada, for 20 years. These sales were made in three different streaming transactions, in February 2013, March 2015 and August 2016. In connection with these streaming transactions:

- We received upfront payments of (i) US\$1.9 billion in 2013, (ii) US\$900 million in 2015 and (iii) US\$800 million in 2016. We also received 10 million warrants exercisable into Wheaton shares, which we sold in February 2020 for US\$2.5 per warrant, totaling US\$25 million.
- We receive ongoing payments of the lesser of US\$400 per ounce (subject to a 1% annual inflation adjustment
  under the Salobo contract starting January 1, 2019) and the prevailing market price, for each ounce of gold
  that we deliver under the agreement.
- As per the Salobo gold by-product stream purchase agreement, we were entitled to receive an additional cash
  payment if we expanded our capacity to process Salobo copper ores to more than 28 Mtpy before 2036. In
  March 2023, we agreed with Wheaton to amend this agreement to adjust the additional cash payment terms.
  - As per the amended agreement, the additional cash payment will be phased, with Wheaton making an
    initial payment once actual throughput is demonstrated to be above 32 Mtpy and a second payment once
    if actual throughput is demonstrated to be above 35 Mtpy by January 1, 2031. The total cumulative

payments will range from US\$283 million to US\$552 million, dependent on our timing for each of the production increases.

- Vale Base Metals concluded successfully the 32 Mtpy processing test at Salobo Complex, receiving in December 2023 a payment of US\$370 million.
- In addition, Wheaton will be required to make annual payments of between U\$\$5.1 million to U\$\$8.5 million for a 10-year period following payment of the expansion additional cash payments if the Salobo mine maintains a high-grade mine plan. The following table presents information on the contained volume of precious metals and platinum group metals as a by-product of our production of nickel and copper concentrates.

Mina		By-product finished production by ore source for the year ended December 31,					
Mine	Туре	(thousand troy ounces of contained metal)					
		2023	2022	2021			
Sudbury <sup>(1)</sup>							
Platinum	Underground	125	102	78			
Palladium	Underground	149	127	98			
Gold <sup>(2)</sup>	Underground	45	44	27			
Salobo							
Gold contained in copper concentrate <sup>(2)</sup>	Open pit	319	215	274			
Sossego							
Gold contained in copper concentrate	Open pit	46	30	63			

<sup>(1)</sup> These numbers also include ore source from Manitoba, external source, and minor amounts from Voisey 's Bay.

#### 2.4 Cobalt

We recover significant quantities of cobalt as a by-product of our nickel operations. In 2023, we produced 673 metric tons of refined cobalt metal (in the form of cobalt rounds) at our Port Colborne refinery, 1,232 metric tons of cobalt rounds at our Long Harbour refinery. We sell cobalt on a global basis. The cobalt metal and the Long Harbour cobalt rounds are electro refined at our Port Colborne refinery and have very high purity levels (99.8%), meeting the LME contract specification. Cobalt metal is used in the production of various alloys, particularly for aerospace applications, and in the manufacturing of cobalt-based chemicals primarily for use in rechargeable batteries.

In June 2018, we sold to Wheaton and Cobalt 27 Capital Corp. (Cobalt 27) a combined 75% of the cobalt produced as a by-product at our Voisey's Bay mine from January 1, 2021, which includes the ramp down of production from the existing mine and the life of mine production from our underground mine expansion project. In consideration, we received US\$690 million in cash from Wheaton and Cobalt 27 upon closing of the transaction on June 28, 2018, and will receive additional payments of 18-22% of cobalt prices upon delivery. In February 2021, the stream originally sold to Cobalt 27 was assigned to Anglo Pacific Group. We remain exposed to approximately 40% of future cobalt production from Voisey's Bay, through our retained interest in 25% of cobalt production and the additional payments upon delivery.

The following table sets forth information on our cobalt production.

Mine	Туре	source for the y	ished productio year ended Dece ined metric tons)	-
		2023	2022	2021
Sudbury	Underground	365	367	304
Thompson	Underground	94	143	35
Voisey's Bay <sup>(1)</sup>	Open pit/Underground	637	1,169	1,770

<sup>(2)</sup> Figures represent 100% of Salobo and Sudbury contained volume of gold as a by-product of our production of nickel and copper concentrates and do not deduct the portion of the gold sold to Wheaton.

Others <sup>(2)</sup>	-	862	755	414
Total		1,959	2,434	2,523

<sup>(1)</sup> Figures represent 100% of cobalt production, and do not deduct the portion of cobalt stream sold to Cobalt27, Wheaton and Anglo Pacific Group.
(2) These figures do not include tolling of feeds for unrelated parties. Includes cobalt processed at our facilities using feeds purchased from unrelated parties and PTVI ore source 324 metric tons in 2021, 521 metric tons in 2022, and 538 metric tons in 2023.

# 2.5 Logistics and energy assets to support Energy Transition Metals operations

#### 2.5.1 Ports

**Canada.** Vale Newfoundland & Labrador Limited operates a port as part of our mining operation at Voisey's Bay, Labrador and a port as part of our processing operation at Long Harbour, Newfoundland. The port at Voisey's Bay is used for shipping nickel and copper concentrates and re-supply. The port at Long Harbour is used to receive nickel concentrate from Voisey's Bay along with goods and materials required for the Long Harbour operation.

Indonesia. PTVI owns and operates two ports in Indonesia to support its nickel mining activities.

- The Balantang Special Port is located in Balantang Village, South Sulawesi, and has two types of piers, two barge slips for barges with capacity of up to 5,000 DWT each for dry bulk cargo, and a general cargo wharf for vessels of up to 2,000 DWT.
- The Tanjung Mangkasa Special Port is in Lampia Village, South Sulawesi, with mooring buoys that can accommodate fuel tankers with capacity of up to 20,000 DWT, and a jetty terminal that can accommodate fuel tanker vessels with capacity of up to 5,000 DWT.

### 2.5.2 Energy

**Canada.** In 2023, our wholly owned and operated hydroelectric power plants in Sudbury generated approximately 20% of the electricity requirements of our Sudbury operations. The power plants consist of five separate generation stations High Falls I and II, Big Eddy, Wabageshik and Nairn with an installed generator nameplate capacity of 55 MW. The output of the plants is limited by water availability, as well as by constraints imposed by a water management plan regulated by the provincial government of Ontario. Over the course of 2023, average demand for electrical energy was 185 MWh to all surface plants and mines in the Sudbury area. In 2023, diesel generation provided 100% of the electric requirements of our Voisey's Bay operations. We have six diesel generators onsite, with output ranging from 12 to 14 MW, in order to meet seasonal demands.

**Indonesia.** Energy costs are a significant component of our nickel production costs for the processing of lateritic ore at our PTVI operations in Indonesia. A major portion of PTVI's electric furnace power requirements is supplied at a low cost by its three hydroelectric power plants on the Larona River: (i) the Larona plant, which has an average generating capacity of 165 MW, (ii) the Balambano plant, which has an average capacity of 110 MW and (iii) the Karebbe plant, with 90 MW of average generating capacity. These plants help reduce production costs by substituting hydrocarbons for power generation with hydroelectric power, reducing CO2 emissions by replacing non-renewable power generation, and enable us to increase our current nickel production capacity.

#### 3. OTHER INVESTMENTS

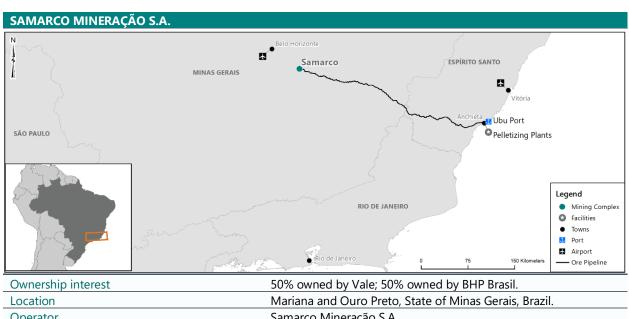
# 3.1 Samarco Mineração S.A.

We have a 50% equity interest in Samarco, and BHP Billiton Brasil Ltda. (BHP Brasil) owns the remaining 50%. Samarco owns an integrated system comprised of two different complexes, three beneficiation plants, three pipelines, four pellet plants and a port. The mines and the beneficiation plants are in the state of Minas Gerais and the pellet plants and port are located in the state of Espírito Santo. From Minas Gerais to Espírito Santo, the production flows through the three pipelines which extend for approximately 400 Km. Samarco's mining and pelletizing operations have been gradually resuming since December 2020.

In 2015, the Fundão tailings dam owned by Samarco collapsed. For additional information, see *Overview—Business Overview—Responses to the Collapse of Samarco's Tailings Dam in Minas Gerais*. From 2015 through December 2020, Samarco's operations were suspended. In December 2020, Samarco commenced the gradual resumption of its operations, with the integrated restart of iron ore extraction and beneficiation at the Germano complex, located in Mariana, state of Minas Gerais, and pelletizing at the Ubu complex, located in Anchieta, state of Espírito Santo. In December 2020, Samarco's operations resumed with approximately 8 Mtpy pellet production capacity, with the use of one of three concentrators to beneficiate iron ore at the Germano complex and one of four pellet plants in the Ubu complex, representing approximately 26% of Samarco's productive capacity. The integrated restart of operations occurred following extensive commissioning tests after the five-year halt. Samarco is currently using new processes for tailings disposal, reflecting its commitment to a sustainable restart and operational safety.

Through the implementation of the filtration process, Samarco is now able to substantially dewater sand tailings, which represent approximately 80% of total tailings volume, and safely stack these filtered sand tailings in piles. The remaining 20% of tailings are being deposited in Alegria Sul pit, a bedrock self-contained structure, which is safer than a tailings dam. Additionally, Samarco decommissioned Germano pit in 2023 and is progressing in the decommissioning of Germano dam, following the required safety standards. Samarco operates a 24/7 Monitoring and Inspection Center in real time to monitor the stability and safety of its geotechnical structures. Furthermore, Samarco is implementing the GISTM in all of its tailing's facilities.

The carrying value for our investment in Samarco has been reduced to zero since 2015. In April 2021, Samarco filed a request for judicial reorganization (JR) with the Minas Gerais Court to restructure its debt. Samarco's financial debt was owed to (i) international holders of debt securities, (ii) certain financial creditors through export prepayment agreements, and (iii) its shareholders, BHP Brasil and us. Most of the debt claims of BHP Brasil and us were related to funds provided to Samarco after the collapse of the Fundão dam. These funds were provided for operational maintenance, contributions to Fundação Renova, and resuming Samarco's operations. In January 2024, Samarco successfully restructured its financial debt under the judicial reorganization process, as per the JR Plan. This restructuring included reducing Samarco's debt to financial creditors from approximately US\$4.8 billion (or R\$24 billion) to a revised amount of (US\$3.7 billion or R\$19 billion), by canceling and exchanging the existing debt for new senior debt bonds maturing in 2031. The JR Plan also included a bridge loan to Samarco provided by shareholders, BHP Brasil and us, in the total amount of R\$1.2 billion. This bridge loan was subsequently cancelled and converted into new senior debt bonds due in 2031. The shareholders also converted approximately R\$15.5 billion of their claims into Samarco's share capital. The remaining shareholder claims totaling R\$19.2 billion, were converted into a subordinate instrument to the new notes, denominated in Brazilian Reais, non-interest bearing, with maturity not earlier than June 30, 2036.



Ownership interest	50% owned by Vale; 50% owned by BHP Brasil.
Location	Mariana and Ouro Preto, State of Minas Gerais, Brazil.
Operator	Samarco Mineração S.A.
Mining complexes	Integrated system comprised of two different complexes, three beneficiation plants, three pipelines, four pump stations, two valves station, four pellet plants and a port.
Mining title <sup>(1)</sup>	Mining concession with no expiration date. Acreage: 1,174.3 ha.
Stage/ Operations	Continued operations from 1977 to 2015. Operations were suspended in November 2015, following the collapse of the Fundão dam. Gradually resuming operations since December 2020.
Key permit conditions	We understand that Samarco has the necessary permits for its current operations.
Mine types and mineralization styles	Itabirite ore types extracted using an open-pit mining method.
Associated facilities and infrastructure	Mine: Long distance conveyor belt systems and trucks transport the ore blending to beneficiation plants.  Processing plant: The three beneficiation plants, located at site, process the run of mine by means of standard crushing, milling, concentration steps, producing pellet feed.  Logistics: The mines supply the pellet plants using pipelines
	extending approximately 400 kilometers. These pipelines transport the iron ore from beneficiation plants to the pelletizing plants in the state of Espírito Santo.  Port: The production is embarked on a self-owned port in the state of Espírito Santo.
	Energy: Supplied through the national electricity grid. Acquired from regional utility companies or produced directly by Samarco.

<sup>(1)</sup> Area with reserves and resources associated.

In 2023, Samarco produced 9.1 Mt of iron ore pellets, compared to 8.1 Mt in 2022 and 7.7 Mt in 2021. The production figures for Samarco, in which we have a 50% interest, have not been adjusted to reflect our ownership interest.

All mineral resource and mineral reserve information for Samarco's mining property has been estimated by a qualified person engaged by Samarco. We are reporting this mineral reserve and resource information given our indirect economic interest in Samarco's property, as required under Item 1303(b)(3) of Subpart 1300 of Regulation S-K. However, for the reasons described above, our ability to receive cash flows from Samarco is limited by the current outstanding restructured debt of Samarco (new senior debt bonds maturing in 2031) and the carrying value for our investment in Samarco has been reduced to zero since 2015.

		Samarco Iron Ore Mineral Reserves as of December 31, 2023 (1)(2)(3)(4)							
		(Tonnage in metric million tons inclusive moisture and wet %Fe grade)							
	Proven –	2023	Probable	- 2023	Total –	2023	Total –	2022	
	Tonnage	Tonnage Grade		Grade	Tonnage	Grade	Tonnage	Grade	
Samarco	52	40.8	377	43.0	429	42.7	437	42.8	

<sup>(1)</sup> The mineral reserve economic viability was determined based an average long-term price of US\$126.68/t pellets and fines - FOB Ubu Port (100% Blast Furnace).

<sup>(4)</sup> Numbers have been rounded.

	Samarco Iron Ore Mineral Resources as of December 31, 2023 (1)(2)(3)(4)											
				(Tonnage	in metric milli	on tons inc	clusive moistu	ire and wet	%Fe grade)			
		Measured and							Measur	ed and		
	Measured	d - 2023	Indicated	d - 2023	Indicated - 2023 Inferred - 2023			l - 2023	Indicate	d - 2022	Inferred	- 2022
	Tonnage	Grade	Tonnage	Grade	Tonnage	Grade	Tonnage	Grade	Tonnage	Grade	Tonnage	Grade
Samarco	1,207	38.3	753	36.8	1,960	37.7	210	37.4	1,960	37.7	210	37.4

<sup>(1)</sup> The mineral resources prospects of economic extraction were determined based an average long-term price of US\$130.18/t pellets and fines - FOB Ubu Port (100% Blast Furnace).

Samarco mineral reserves decreased by 2%, due to mine depletion, consisting of 16 Mt (not adjusted to reflect our 50% equity interest).

<sup>(2)</sup> Adjusted to reflect our 50% equity interest.

<sup>(3)</sup> The point of reference is in-situ material. The moisture content is 6.5% and the average product recovery (tonnage basis) is 47%.

<sup>(2)</sup> Mineral resources are reported exclusive of those mineral resources converted to mineral reserves and have been adjusted to reflect our 50% equity interest.

<sup>(3)</sup> The point of reference is in-situ material. The moisture content is 6.5% and the average product recovery (tonnage basis) is 41%.

<sup>(4)</sup> Numbers have been rounded.

#### 3.2 Other Investments

Below is a list of our main other investments:

**VLI.** VLI provides integrated logistics solutions through 7,940 kilometers of railroads in Brazil (FCA and *FNS*), eight inland terminals with a total storage capacity of 795,000 metric tons and three maritime terminals and ports operations. We hold a 29.6% stake in VLI and are currently party to a shareholders' agreement with FI-FGTS, Mitsui, Brookfield and BNDESPar, which hold the remaining equity interests in VLI. In 2023, VLI transported a total of 43.8 billion ntk of general cargo, including 32.3 billion ntk from FCA and FNS and 11.5 billion ntk through operational agreements with Vale S.A. VLI's main assets are:

- Ferrovia Centro-Atlântica S.A. (FCA): Central-east regional railway network of the Brazilian national railway system, held under a 30-year renewable concession, which expires in 2026. The central east network has 7,220 kilometers of track, extending into the states of Sergipe, Bahia, Espírito Santo, Minas Gerais, Rio de Janeiro, Goiás and the Federal District of Brazil;
- Ferrovia Norte-Sul S.A. (FNS): A 30-year renewable sub concession for the commercial operation of a 720-kilometer stretch of the North-South railroad in Brazil, between the cities Açailandia, in the Brazilian state of Maranhão, and Porto Nacional, in the Brazilian state of Tocantins. This railway is connected to EFC railroad, and creates a new corridor for the transportation of general cargo, mainly for the export of soybeans and corn produced in the center-northern region of Brazil;
- TIPLAM: Located in Santos, on the coast of São Paulo, TIPLAM has been in operation since 1969 and has 762 thousand tons of storage capacity. It has 4 ports berths, 7 warehouses and 2 yards;
- Right to purchase capacity of our EFVM and EFC railroads for general cargo; and
- Right to purchase capacity of our Tubarão and Praia Mole terminals for general cargo.

MRS Logística S.A. (MRS). The MRS railroad, in which we hold a 48.5% direct and indirect equity interest, is 1,643 kilometers long and links the Brazilian states of Rio de Janeiro, São Paulo and Minas Gerais. The MRS railroad transports our iron ore products from the Southern System mines to our maritime terminals. In 2023, it transported a daily average of 328,600 metric tons of iron ore and 212,400 metric tons of other cargo.

# INTERNAL CONTROLS

Our mineral resources and mineral reserves estimates are reported in accordance with Item 1303(b)(3) of Subpart 1300 of Regulation S-K (S-K 1300).

We have an established risk management process that is integrated with our Executive Risk Committee. For additional information, see *Overview—Risk Management—Risk Governance Structure*. As part of our risk management process, we identify risks affecting uncertainty of mineral reserves and mineral resources disclosure, with standardized risk ratings and proposed mitigation activities.

We work based on a line of defense structure for governance of our estimation and reporting of mineral reserves and resources, with the purpose of promoting transparency, consistency, professional competence, and the reliability of all information prepared for internal purposes and public reporting.

Our internal guidelines define the responsibility for the governance and reporting of mineral resource and reserves, clarify concepts and bring technical guidance from the broader view to all business units. These internal guidelines are periodically reviewed and revised to ensure alignment with industry practice.

Our internal controls protocols for exploration data, as they relate to mineral resource and reserve estimation, contain:

- Written procedures and guidelines to support exploration work and approaches.
- Quality control checks on collar and downhole survey data to identify errors or significant deviations.
- Geological logs are checked and verified in a peer review, and a physical sign-off attests to the validation protocol.
- Maintenance of a chain-of-custody, ensuring the traceability and integrity of the samples at all handling stages
  from collection, transportation, sample preparation and analysis to long-term pulp and coarse reject storage.
- Regular inspection of analytical and sample preparation facilities by appropriately experienced Vale personnel.
- Appropriate types of quality control samples (standards, duplicates, and blanks) are inserted into the sample stream at appropriate frequencies to assess analytical data quality and representativity.
- Data is regularly verified to ensure that outlier sample mix-ups, contamination, or laboratory biases during the sample preparation and analysis steps are correctly identified, mitigated or remediated. An appropriate number of samples are analyzed at a different laboratory.
- Bulk density determinations are checked by alternate methods.
- Quality Control and Quality Assurance (QA/QC) data validation and verification procedures are in place to support database upload which ensure the accuracy and integrity of the data being entered into the Project database(s). These are typically performed using software data-checking routines. Changes to database entries are required to be documented. Data files are subject to regular backups.
- The geological model, interpretation (includes reconciliation insights) and 3D modelling of the mineralized zones are subject to a peer review process aiming to identify any flaws or alternative interpretations that might not have been considered by the main modeler.

We have the following internal control protocols in place to guide mineral resource and mineral reserve estimation:

- Written procedures and guidelines are used to guide estimation methods and approaches.
- Peer reviews are undertaken on mineral reserve and resource estimations to ensure consistency with industry practices including reviews of geological model, block models, and mineral resource and reserve estimates.
- Annual mineral reserve and resource technical statements estimates are prepared following our layered responsibility system. For more information see *Overview—Risk Management*.
- External mineral resource and mineral reserve audits are undertaken for applicable cases in accordance with our guidelines.

We have an internal study process to progress our project studies that fulfill S-K 1300 reporting requirements from initial assessments, pre-feasibility, feasibility reporting. This staged approach provides for project review and allows for assessment and risk evaluations, including the ones related to mineral resource and mineral reserve estimates, economic assumptions and the engineering requirements for mining and extraction.

We conduct reviews of and updates to property risk registers as part of the mineral resource and mineral reserve estimation processes. Areas of uncertainty that may materially impact mineral resource and reserve estimates and are monitored for material changes for impact to estimations may include but are not limited to:

- Changes to long-term metal price, market and exchange rate assumptions.
- Changes in local interpretation of lithological, structural and mineralization geometry and continuity.
- Changes to estimation input parameters and estimation techniques in the resource modeling process.
- Changes to metallurgical recovery assumptions affecting concentrate grade, variability and quality.
- Changes in processing that result in higher deleterious elements that result in penalties or result in unsalable concentrate.
- Changes to the input assumptions used to derive the potentially mineable shapes applicable to the assumed underground and open pit mining methods used to constrain the estimates.
- Changes to mining selectivity and production rate assumptions.
- Changes to the forecast dilution and mining recovery assumptions.
- Changes to the cut-off values applied to the estimates.
- Variations in geotechnical (including seismicity), structures, rock mass strength, stress regime), hydrogeological, hydrothermal, geothermal factors, and mining method assumptions.
- Changes to environmental, permitting and social license assumptions.
- Long-term consumables price assumptions.

Other factors that can affect the reserve estimates include changes to:

- Mineral resource input parameters.
- Constraining underground or pit designs.
- Cut-off grade, Grade descriptor assumptions.
- Geotechnical (including seismicity), geothermal/hydrothermal and hydrogeological factors.
- Mining recovery assumptions based on similar types of mining methods; Metallurgical recovery are determined through testing of a significant number of drill core samples.
- Ability to control unplanned dilution.
- Ability to access the site, retain mineral, surface rights and water rights titles.
- Ability to maintain environmental and other regulatory permits and maintain the social license to operate.

# PRESENTATION OF INFORMATION CONCERNING MINERAL RESERVES

The estimates of proven and probable mineral reserves at our mines and projects and the estimates of mine life included in this annual report have been prepared by our staff of experienced geologists and engineers, unless otherwise stated, and in accordance with the technical definitions established by the SEC under S-K 1300.

We periodically revise our reserve estimates when we have new geological data, economic assumptions or mining plans. During 2023, we performed an analysis of our mineral reserve estimates for certain projects and operations, which is presented in this report. Mineral Reserve estimates for each operation assume that we either have or expect to obtain all the necessary rights and permits to mine, extract and process mineral reserves at each mine. For some of our operations, the projected exhaustion date includes stockpile reclamation. Where we own less than 100% of the operation, mineral reserve estimates have been adjusted to reflect our proportional ownership interest. Certain numbers in the tables, discussions and notes have been rounded. For a description of risks relating to mineral reserves and mineral resources estimates, see *Overview—Risk Factors*.

The projected exhaustion date of our mines or complexes are continuously reviewed based on several factors and studies, including geological exploration, socio-environmental factors, mineral processing, economic assumptions, market demand, mining constraints, tailings or waste disposal constraints and production capacity, in each case supported by proven and probable mineral reserves. Investments in mineral exploration and the review of technical studies are part of our long-term strategy and continuous pursuit to add value to the company, by bringing operational reliability and expanding mineral reserves portfolio.

The economic viability of our mineral reserves was tested based on commodity price assumptions valid as of December 31, 2023.

# PRESENTATION OF INFORMATION CONCERNING MINERAL RESOURCES

Estimation was performed by our staff of experienced geologists and engineers, unless otherwise stated. All mineralogical information, exploration drilling and background information were provided to the estimators by the geological staff at the mines or by exploration staff.

The mineral resource confidence categories were initially assigned based on a combination of factors, including geological understanding and confidence, drill hole support, grade estimation confidence relative to planned production rates, and identified risk factors. The initial assignments were reviewed to assess the impacts of factors such as metallurgical recoveries, geomechanical studies, mine design work, and representative mineability and recovery reconciliation analysis. Where mining has occurred or is currently active, the mined-out volumes were overprinted upon the mineral resource model to account for mining depletion.

For each mineral resource estimate, at least an initial assessment was undertaken that assessed likely infrastructure, mining, and process plant requirements; mining methods; process recoveries and throughputs; environmental, permitting, and social considerations relating to the proposed mining and processing methods, and proposed waste disposal, and technical and economic considerations in support of an assessment of reasonable prospects of economic extraction. The assumptions made in the estimation our mineral resources may differ from those made in the estimation of our mineral reserves, because (i) the extraction of mineral resources occurs over a longer period of time, compared to the extraction of reserves, and (ii) different timing for mineral resource estimation and the economic analysis for purposes of reserve estimation or review. As of December 31, 2023, all the assumptions, including commodity price and resource mine designs, considered for our resource estimation continue to provide a reasonable basis for establishing the prospects of economic extraction of mineral resources.

We periodically revise our mineral resource estimates when we have new geological data, economic assumptions or mining plans. During 2023, we performed an analysis of our mineral resource for certain projects and operations, which is presented in this report. Mineral resource estimates for each operation assume that we either have or expect to obtain all the necessary rights and permits to mine, extract and process mineral resources at each mine. Where we own less than 100% of the operation, resource estimates have been adjusted to reflect our proportional ownership interest. All mineral resources presented are exclusive of mineral reserves. Certain numbers in the tables, discussions and notes have been rounded. For a description of risks relating to resource and reserve estimates, see *Overview—Risk Factors*. Our mineral resource estimates are based on certain assumptions about prices as shown in the tables below.

# IRON ORE MINERAL RESERVES AND MINERAL RESOURCES

We classify our iron ore mineral reserves as proven to the extent that they satisfy the requirements of the definition of proven mineral reserves under S-K 1300 and that we have obtained the environmental licenses for the corresponding pit operation or have at least a reasonable expectation of obtaining on a timely basis any additional licenses necessary to conduct the operations.

We periodically review the economic viability of our iron ore mineral reserves considering changes in the iron ore industry.

Iron Ore Mineral reserves at December 31, (13)										
(Tonnage in metric million tons inclusive moisture and dry %Fe grade)										
	Proven – 2023 <sup>(1)(2)</sup> Tonnage Grade		Probable –	2023(1)(2)	Total – 2023 <sup>(1)(2)</sup>		Total – 2022 <sup>(1)</sup>			
_			Tonnage	Grade	Tonnage	Grade	Tonnage	Grade		
Southeastern System (3)										
Itabira <sup>(4)</sup>	255.6	48.4	545.8	44.3	801.4	45.6	844.6	45.7		
Minas Centrais (5)	335.0	42.1	894.2	50.1	1,229.1	47.9	1,295.6	47.6		
Mariana <sup>(6)</sup>	197.2	56.1	239.7	57.4	436.9	56.8	451.4	56.8		
Southeastern System - total	787.7	47.7	1,679.7	49.2	2,467.4	48.7	2,591.6	48.6		
Southern System (7)										
Vargem Grande (8)	562.4	46.6	2,373.3	45.3	2,935.6	45.5	2,972.4	45.4		
Paraopeba <sup>(9)</sup>	100.7	55.7	213.4	57.9	314.1	57.2	325.0	57.5		
Southern System - total	663.1	48.0	2,586.6	46.3	3,249.8	46.7	3,297.4	46.6		
Northern System (10)										
Serra Norte (11)	408.9	65.4	1,137.6	64.8	1,546.5	64.9	1,499.6	65.8		
Serra Sul (12)	1,506.6	65.7	1,924.3	65.2	3,430.9	65.4	4,193.2	65.8		
Serra Leste	80.0	64.5	147.1	64.5	227.2	64.5	249.7	64.7		
Northern System - total	1,995.5	65.6	3,209.0	65.0	5,204.5	65.2	5,942.5	65.8		
Total	3,446.3	58.1	7,475.3	55.0	10,921.6	56.0	11,831.5	56.7		

<sup>(1)</sup> Iron Ore Reserve estimates stated as metric million tons inclusive moisture and dry %Fe grade; following moisture contents: 1.21% Itabira; 4.27% Minas Centrais; 7.41% Mariana; 5.90% Vargem Grande; 7.02% Paraopeba; 7.06% Serra Norte; 6.79% Serra Sul; 5.60% Serra Leste. Our Iron Ore mineral reserve estimates are of in-situ material, except for 44.9 Mt tons of stockpile included in the Mariana Complex.

We periodically revise our mineral resource and mineral reserve estimates based on new geological data, study developments, economic assumptions, mining plans, new technology developments and regulatory updates, among other factors. Future changes in these aspects may impact our future mineral reserves. Variations in iron ore reserves from 2022 to 2023 reflect mainly depletion resulting from mine production for operating mines (corresponding to approximately 331 Mt), downgrades resulting from mine designs review and environmental constraints.

The main changes are summarized below:

- In the Northern System, our mineral reserves decreased 12%, to 5.2 Bt in 2023 from 5.9 Bt in 2022. The changes on the three complexes were due to mine depletion, consisting of approximately 182 Mt, mining recovery assumptions changes, mine designs and environmental constrains.
- We concluded a review study on the environmental protection buffer aimed at safeguarding some maximum relevance caves, Violão and Amendoim lakes, their respective hydrological contribution area. Therefore, we expanded our environmental constraints for pit generation, increasing the protection buffer, which resulted in a decrease in mineral reserves at Serra Sul by 418 million tons (-10%). We have reasonable expectation that the permit will be granted, however, the final impact on the mineral reserve and mineral resource will depend on the size of the buffer area approved by Brazilian federal environmental agencies (for risk details, see Serra Sul TRS). Additionally, the mineral reserve at Serra Sul was further reduced by 75 million tons (-2%) due to mine depletion and by 269 million tons (-6%) due to changes in mining recovery assumptions and mine design

<sup>(2)</sup> The mineral reserve economic viability was determined based price curve with the long-term price being US\$74.5/dmt for 62% iron grade.

<sup>(3)</sup> Average product recovery (tonnage basis) of the iron ore reserves are: 56.1% for Itabira, 72.6% for Minas Centrais and 94.3% for Mariana.

<sup>(4)</sup> The Itabira integrated operation includes Conceição and Minas do Meio mines.

<sup>(5)</sup> Minas Centrais complex comprises the reserves for Brucutu and Morro Agudo mines and Apolo project. The mineral reserve for the Minas Centrais complex has been adjusted to reflect our 98.6% ownership interest.

<sup>&</sup>lt;sup>(6)</sup> Mariana complex includes Alegria, Fábrica Nova and Fazendão mines and Capanema project.

<sup>&</sup>lt;sup>(7)</sup> Average product recovery (tonnage basis) of the iron ore reserves are: 56.1% for Vargem Grande and 81.7% for Paraopeba.

<sup>(8)</sup> Vargem Grande complex includes Sapecado, Galinheiro, Tamanduá, Horizontes and Abóboras mines.

<sup>(9)</sup> Paraopeba complex includes João Pereira and Segredo, Mar Azul and Capão Xavier mines.

<sup>(10)</sup> Average product recovery (tonnage basis) of the iron ore reserves are: 99.4% for Serra Norte, 100% for Serra Leste and 100% for Serra Sul.

<sup>(11)</sup> Serra Norte complex includes N3, N4W, N4E and N5 mines and N1 and N2 projects.

<sup>&</sup>lt;sup>(12)</sup> Serra Sul complex includes S11D and S11C orebodies.

<sup>(13)</sup> Numbers have been rounded.

- reviews. Despite these reductions, the expected exhaustion date for the Serra Sul Complex has not significantly changed after adjusting the production plan, with the impact deferred to the final years of production.
- In the Serra Norte Complex, our mineral reserves increased 3%, to 1.55 Bt in 2023 compared to 1.50Bt in 2022. This increase was due to a 149 Mt addition (corresponding 10% of the total mineral reserve) related to mine design reviews and mining recovery assumptions changes, that were partially offset by a 102 Mt mine depletion, corresponding to 7% of the total mineral reserve, due to mine depletion. There have been no material changes in the reported mineral reserve or mineral resource or in the material assumptions and information since the last technical report summary filed for Serra Norte Complex.
- In the Serra Leste Complex, our mineral reserves decreased 9%, to 248 Mt in 2023 compared to 227 Mt in 2022. The decrease in our mineral reserve is due to mining recovery assumptions changes, mine design and mine depletion.
- In the Southeastern System, our mineral reserves decreased 5%, to 2.5 Bt in 2023 compared to 2.6 Bt in 2022. The mineral reserves of Itabira Complex decreased by 43 Mt, corresponding to approximately 7% of the total mineral reserves, due to mine depletion. The mineral reserves of Minas Centrais Complex decreased by 67 Mt, corresponding to approximately 11% of mineral reserves, out of which 28 Mt due to mine depletion and 38 Mt as a result of mine design reviews at Brucutu mine. The mineral reserves of Mariana Complex decreased by 15 Mt mainly due to mine depletion.
- In the Southern System, our mineral reserves decreased 1%, to 3.25 Bt in 2023 compared to 3.30 Bt in 2022. The mineral reserves of Vargem Grande Complex decreased by 37 Mt, corresponding to approximately 27% of mineral reserves, mainly due to mine depletion. The mineral reserves of Paraopeba Complex decreased by 11 Mt mainly due to mine depletion.

		(To			esources as consins inclusive m			le)				
	Measured - 2023 <sup>(1)(2)</sup>		Indicated - 2023 <sup>(1)(2)</sup>		Measured and Indicated - 2023 <sup>(1)(2)</sup>		Inferred - 2023 <sup>(1)(2)</sup>		Measured and Indicated - 2022 <sup>(1)</sup>		Inferred - 2022 <sup>(1)</sup>	
	Tonnage	Grade	Tonnage	Grade	Tonnage	Grade	Tonnage	Grade	Tonnage	Grade	Tonnage	Grade
Southeastern System Itabira <sup>(3)</sup>	176.6	53.0	303.9	45.5	480.4	48.2	258.0	41.9	479.5	48.2	257.7	41.9
Minas Centrais (4)	547.5	42.1	1,158.3	41.5	1,705.8	41.7	1,138.7	42.3	774.6	45.0	875.1	43.1
Mariana <sup>(5)</sup>	2,257.4	41.7	1,924.3	40.3	4,181.7	41.1	2,155.5	39.1	4,578.8	41.0	2,271.0	39.0
Southeastern System – total	2,981.5	42.5	3,386.5	41.2	6,368.0	41.8	3,552.2	40.3	5,832.9	42.1	3,403.8	40.3
Southern System												
Vargem Grande (6)	1,415.7	41.0	1,881.5	39.1	3,297.1	40.0	2,152.8	37.7	3,304.4	40.0	2,153.1	37.7
Paraopeba <sup>(7)</sup>	1,106.1	45.4	1,449.3	40.8	2,555.5	42.8	1,967.0	38.5	2,558.9	42.8	1,967.6	38.5
Southern System - total	2,521.8	43.0	3,330.8	39.9	5,852.6	41.2	4,119.8	38.0	5,863.3	41.2	4,120.7	38.1
Northern System												
Serra Norte (8)	549.8	66.6	367.1	66.4	916.9	66.5	282.7	66.2	1,082.7	66.3	293.4	66.0
Serra Sul (S11) (9)	542.5	66.1	407.0	64.8	949.6	65.5	123.7	64.6	867.8	65.4	123.5	64.3
Serra Leste (SL1)	279.0	52.4	214.3	48.9	493.3	50.9	96.5	46.3	492.3	49.9	56.7	49.5
Northern System - total	1,371.4	63.5	988.4	61.9	2,359.8	62.9	502.9	62.0	2,442.8	62.6	473.6	63.6
Total	6,874.6	46.8	7,705.7	43.3	14,580.3	45.0	8,174.9	40.5	14,139.0	45.3	7,998.1	40.5

<sup>(1)</sup> Mineral resources are reported exclusive of those mineral resources converted to mineral reserves. Iron Ore mineral resources estimates stated as metric million tons inclusive moisture and dry %Fe grade; following moisture contents: 1.6% Itabira; 4.01% Minas Centrais; 3.0% Mariana; 2.38% Vargem Grande; 3.9% Paraopeba; 7.03% Serra Norte; 6.61% Serra Sul and 4.95% Serra Leste. Our Iron Ore mineral resources estimates are of in-situ material.

<sup>(2)</sup> The mineral resources prospects of economic extraction were determined based on a long-term price of US\$93/dmt for 62% iron grade.

<sup>(3)</sup> The Itabira integrated operation includes Conceição and Minas do Meio mines.

<sup>(4)</sup> Minas Centrais integrated operation includes Brucutu and Morro Agudo mines and the Apolo project. Figure have been adjusted to reflect our 98.7% ownership interest in the Minas Centrais complex.

<sup>(5)</sup> Mariana integrated operation includes Alegria, Fábrica Nova and Fazendão mines and Capanema project.

<sup>(6)</sup> Vargem Grande integrated operation includes Sapecado, Galinheiro, Tamanduá, Capitão do Mato and Abóboras mines.

<sup>(7)</sup> Paraopeba integrated operation includes João Pereira and Segredo, Mar Azul and Capão Xavier mines.

<sup>(8)</sup> Serra Norte integrated operation includes N3, N4W, N4E and N5 mines and N1, N2 projects.

<sup>(9)</sup> Serra Sul integrated operation includes S11D and S11C orebodies.

<sup>(10)</sup> Numbers have been rounded.

The mineral resource at Serra Sul Complex increased by 82 million tons (corresponding 8% of the exclusive mineral resource) due to partial incorporation of downgraded material in mineral reserve mine design reviews.

The mineral resource at Serra Norte Complex increased by 176 million tons (corresponding 13% of the exclusive mineral resource) due to resource model review after new drilling data incorporation.

The mineral resource at Minas Centrais increased by 1.2 billion tons, or a 72% increase. This increase primarily stems from a review of the geological model at the Brucutu mine following investment in mineral exploration through infill and deep drilling.

The mineral resource at Mariana Complex decreased by 0.5 billion tons, a 7% reduction. The primary reason for this change was the partial mineral rights lease at the Alegria mine to Samarco. This transfer is part of negotiations aimed at optimizing the use of materials along the border pits of the mineral rights of both companies. In the future, once the lease concludes, the materials not used could be reintegrated into the Mariana Complex's mineral resource.

		Iron Ore integrated operations							
	Туре	Operating since	Projected exhaustion date – 2023 <sup>(1)</sup>	Projected exhaustion date – 2022 <sup>(2)</sup>	Vale interest (%)				
Southeastern System									
Itabira	Open pit	1957	2041	2041	100				
Minas Centrais	Open pit	1994	2057	2057	98.7				
Mariana	Open pit	1976	2041	2039	100				
Southern System									
Vargem Grande	Open pit	1942	2121	2120	100				
Paraopeba	Open pit	2003	2047	2043	100				
Northern System									
Serra Norte	Open pit	1984	2045	2038	100				
Serra Sul	Open pit	2016	2060	2059	100				
Serra Leste	Open pit	2014	2048	2049	100				

<sup>(1)</sup> Indicates the life-of-mine for the operating mine with the longest projected exhaustion date in the complex, as of December 31, 2023.

<sup>(2)</sup> Projected exhaustion dates estimated as of December 31, 2022. Projected exhaustion dates in this column are superseded by the estimates indicated under "Projected exhaustion date – 2023".

# **NICKEL MINERAL RESERVES AND MINERAL RESOURCES**

We periodically review the economic viability of our nickel mineral reserves considering changes in the nickel industry.

Nickel Mineral Reserves as of December 31, (10)										
(Tonnage in millions of dry metric tons. Grades in %)										
	Proven – 2023 <sup>(1)(2)</sup>		Probable – 2023 <sup>(1)(2)</sup>		Total – 2023 <sup>(1)(2)</sup>		Total – 2022 <sup>(1)</sup>		Recovery Range	
	Tonnage	Grade	Tonnage	Grade	Tonnage	Grade	Tonnage	Grade	(%) <sup>(9)</sup>	
Canada										
Sudbury (3)	19.1	1.47	56.0	1.40	75.1	1.42	72.4	1.47	65-90	
Thompson	-	-	-	-	-	-	-	-	-	
Voisey's Bay	15.5	1.72	15.5	1.88	31.1	1.80	30.6	1.86	69-84	
Indonesia										
PTVI (4)										
Saprolite (5)	54.2	1.73	43.9	1.70	98.1	1.72	49.4	1.70	89.3 <sup>(6)</sup>	
Limonite (7)	35.9	1.19	58.6	1.13	94.5	1.15	-	-	-	
Brazil										
Onça Puma <sup>(8)</sup>	52.7	1.64	44.5	1.43	97.2	1.55	105.4	1.48	86.5	
Total	177.5	1.57	218.5	1.43	396.0	1.49	257.8	1.56		

<sup>(1)</sup> Tonnage is in millions of dry metric tons. Ni grades are in (%). Mineral reserves are dry tonnes run of mine material after adjustment for mining dilution ahead of the feed plants for all areas except Sorowako saprolite (48% of saprolite mineral reserve) that includes screening and drying and Onça Puma where the point of reference is dry recovered tons to the processing plant.

<sup>(2)</sup> The mineral reserve economic viability was determined based on a price curve with a long-term price of US\$18,050/t for Nickel.

<sup>(3)</sup> Sudbury mineral reserves includes material from Coleman, Copper Cliff, Creighton, Garson, Totten mines and Copper Cliff Pit and Stobie Pit projects.

<sup>(4)</sup> PTVI mineral reserves are from Sorowako operations, Bahodopi 2-3 and Pomalaa projects and have been adjusted to reflect our 44.3% ownership interest. After the completion of the transactions related to the sale of minority interests in VBM and the sale of minority interests in PTVI, ownership interest will change. See Overview—Business Overview—Significant Changes in Our Business. The reported mineral reserves may differ in quantity or quality from those reported in other jurisdictions, under different standards.

<sup>(5)</sup> The PTVI nickel saprolite mineral reserves includes material from Sorowako operations, Bahodopi 2-3 and Pomalaa projects.

<sup>(6)</sup> Recovery only for Sorowako Operations since saprolite material from Pomalaa and Bahodopi projects are supported by ROM sales agreements.

<sup>&</sup>lt;sup>(7)</sup> The PTVI nickel limonite mineral reserves include only Pomalaa project material.

<sup>(8)</sup> Estimated consolidated nickel mineral reserves include 4.7 million dry metric tons of stockpile.

<sup>(9)</sup> Recovery range is overall metal recovered to point of first material sale.

<sup>(10)</sup> Numbers have been rounded.

Our PTVI mineral reserve has seen a significant increase of approximately 290% (323 million ton, not reflecting our 44.3% ownership interest) following the completion of the FEL3 stage for the Pomalaa and Bahodopi greenfield projects, leading to the conversion of their mineral resources to mineral reserves. The reserves at Bahodopi are exclusively comprised of saprolite material, whereas Pomalaa features both saprolite and limonite materials. The advancement of the PTVI projects underscores our dedication to fostering more sustainable nickel production in Indonesia.

The mineral reserves of the Pomalaa and Bahodopi greenfield projects are supported by ROM sales agreements with other companies, which will handle the processing of the final product. In 2024, studies for waste dump, tailings disposals and water management are continuing to achieve the required robustness for project Pomalaa. These studies are expected to be completed by the second half of 2024.

At our Sudbury operations, our mineral reserves increased by 3%, to 75.1 Mt in 2023, up from 72.4 Mt in 2022. This increase was primarily due to the addition of 6.9 Mt related to mineral resource conversion following mine redesign evaluations, mainly at Stobie Pit, Totten, and Copper Cliff mines. However, we saw a partial offset by 2.3 Mt due to mining depletion. There have been no material changes in the reported mineral reserves or mineral resources or in the material assumptions and information since the last technical report summary filed for the Sudbury operation.

At Voisey's Bay, our mineral reserves increased 2%, to 31.6 Mt in 2023 from 30.6 Mt in 2022 due to the addition of 1.9 Mt related to mine design updates, partially offset by 1.3 Mt of mining depletion.

The mineral reserves at Onça Puma decreased 8.2 Mt in relation to 2022, corresponding to 8%, due to mine depletion and mine design parameters updates.

We continue to operate and produce from our mine in Thompson, and we continue to seek economic viability to convert mineral resource into mineral reserves.

		Nickel Mineral Resources as of December 31, <sup>(8)</sup> (Tonnage in millions of dry metric tons. Grades in (%))											
	Measured - 2023 <sup>(1)(2)</sup>		Indicated - 2023 <sup>(1)(2)</sup>			Measured and Indicated - 2023 <sup>(1)(2)</sup>		Inferred - 2023 <sup>(1)(2)</sup>		Measured and Indicated - 2022 <sup>(1)</sup>		- 2022 <sup>(1)</sup>	
	Tonnage	Grade	Tonnage	Grade	Tonnage	Grade	Tonnage	Grade	Tonnage	Grade	Tonnage	Grade	
Canada Sudbury <sup>(3)</sup>	7.5	1.13	32.2	1.43	39.7	1.37	8.6	1.9	43.7	1.28	18.2	1.3	
Thompson <sup>(4)</sup>	3.5	2.22	15.6	1.93	19.1	1.98	6.8	1.9	17.2	1.99	7.5	1.7	
Voisey's Bay	1.1	1.19	0.9	1.45	2.0	1.30	7.5	1.8	3.7	0.96	6.7	2.0	
Indonesia PTVI <sup>(5)</sup>													
Saprolite (6)	9.9	1.60	62.3	1.72	72.2	1.70	122.5	1.8	81.6	1.71	46.6	1.9	
Limonite (7)	54.9	1.10	144.9	1.15	200.0	1.14	13.8	1.1	46.1	1.32	-	-	
Brazil													
Onça Puma	16.9	1.33	39.9	1.34	56.9	1.34	3.4	1.2	24.8	1.47	3.8	1.3	
Total	93.8	1.24	295.8	1.37	389.9	1.34	162.6	1.7	217.1	1.52	82.8	1.7	

<sup>(1)</sup> Mineral resources are reported exclusive of those mineral resources converted to mineral reserves. Tonnage is in millions of dry metric tons. Ni grades are in (%). Point of reference for the mineral resource estimate is in situ.

At Sudbury, our mineral resource decreased by 22% in relation to 2022 due to conversion to mineral reserves of material mainly from Stobie Pit, Totten and Copper Cliff mines, mine design re-evaluation and sterilization, offset by upgrades from exploration target to mineral resources.

At Voisey's Bay, our mineral resource decreased by 8% in relation to 2022 mainly due to conversion to mineral reserves offset by upgrade from exploration target. At Manitoba, our mineral resources increased by 5% due to upgrade from exploration target and additional drilling, offset by depletion.

The mineral resource at Onça Puma increased by 110% (31.6 Mt) due to first disclosure of Mundial and Guepardo projects and updates on price and cut-off parameters.

<sup>(2)</sup> The mineral resource prospects of economic extraction were determined based on prices ranging from: US\$13,376/t - US\$21,069/t, depending on the mine. Variations in price for different mines are associated with timing of the associated estimate.

<sup>(3)</sup> Sudbury mineral resources includes material from selected zones within the Coleman, Copper Cliff, Creighton, Stobie, Garson, Totten and Victor deposits.

<sup>(4)</sup> Thompson mineral resources includes material from T1 and T3 deposits.

<sup>(5)</sup> PTVI mineral resources have been adjusted to reflect our 44.3% ownership interest. After the completion of the transactions related to the sale of minority interests in VBM and the sale of minority interests in PTVI, ownership interest will change. See Overview—Business Overview—Significant Changes in Our Business. The reported mineral resources may differ in quantity or quality from those reported in other jurisdictions, under different standards.

<sup>(6)</sup> The PTVI nickel saprolite mineral resources includes material from Sorowako operations, Bahodopi 2-3 and Pomalaa projects.

<sup>(7)</sup> The PTVI nickel limonite mineral resources include material from Sorowako operations, Tanamalia project and Pomalaa project.

<sup>(8)</sup> Numbers have been rounded. Our PTVI additional mineral resource has also increased significantly by approximately 135% (529 million tons, not reflecting our ownership interest), due to Sorowako Limonite and Tanamalia projects conversion to mineral resource. The Sorowako Limonite project accounts for the limonite portion of the currently operating Sorowako deposit, which primarily focuses on mining saprolite material. Tanamalia, a large-scale brownfield project associated with the Sorowako operation, contains both limonite and saprolite materials.

			Nickel ore	e mines	
	Туре	Operating since	Projected exhaustion date – 2023 <sup>(1)</sup>	Projected exhaustion date – 2022 <sup>(2)</sup>	Vale interest (%)
Canada					
Sudbury	Underground	1885	2045	2043	100
Thompson	Underground	1961			100
Voisey's Bay <sup>(3)</sup>	Open pit/ Underground	2005	2037	2036	100
Indonesia					
PTVI	Open pit	1977	2045	2045	44.3
Brazil					
Onça Puma	Open pit	2010	2067	2072	100

<sup>(1)</sup> Indicates the life-of-mine for the operating mine with the longest projected exhaustion date in the complex, as of December 31, 2023.

#### **COPPER MINERAL RESERVES AND MINERAL RESOURCES**

		Copper Mineral Reserves as of December 31, <sup>(7)</sup> (Tonnage in millions of dry metric tons. Grades in (%))										
	Proven – 2	2023 <sup>(1)(2)</sup>	Probable –	2023 <sup>(1)(2)</sup>	Total – 20	)23 <sup>(1)(2)</sup>	Total – 2	022 <sup>(1)</sup>	Recovery			
	Tonnage	Grade	Tonnage	Grade	Tonnage	Grade	Tonnage	Grade	Range (%) <sup>(6)</sup>			
Canada												
Sudbury <sup>(3)</sup>	19.1	1.73	56.0	1.24	75.1	1.37	72.4	1.46	80-90			
Voisey's Bay	15.5	0.80	15.5	0.85	31.1	0.82	30.6	0.80	79-97			
Brazil												
Sossego (4)	9.2	0.79	55.9	0.53	65.1	0.56	86.2	0.58	75.9-93.2			
Salobo (5)	289.1	0.65	799.8	0.60	1,088.9	0.62	1,112.4	0.62	86.6			
Total	333.0	0.73	927.2	0.64	1,260.2	0.66	1,301.4	0.67				

<sup>(1)</sup> Tonnage is in millions of dry metric tons. Cu grades are in (%). Point of reference for the mineral reserve estimate is the point of delivery to the process plant

In Canada, the mineral reserves for Sudbury and Voisey's Bay have increased for the same reasons discussed above in connection with the nickel reserves.

At Sossego operations, our mineral reserves decreased by 24%, to 65.1 Mt in 2023 from 86.2 Mt in 2022 mainly due to mining depletion (approximately 15 Mt) and changes related to model re-evaluation.

At Salobo operations, our mineral reserves decreased by 2%, to 1,088.9 Mt in 2023 from 1,112.4 Mt in 2022 mainly due to mining depletion and minor changes related to model re-evaluation. There have been no material changes in the reported reserves or resources or in the material assumptions and information since the last technical report summary filed for Salobo operation.

<sup>(2)</sup> Projected exhaustion dates (Reserve Only) estimated as of December 31, 2022. Projected exhaustion dates in this column are superseded by the estimates indicated under "Projected exhaustion date – 2023."

<sup>(3)</sup> Voisey's Bay is transitioning from an open pit mine to a mainly underground mining operation.

<sup>(4)</sup> After the completion of the transactions related to the sale of minority interests in VBM and the sale of minority interests in PTVI, ownership interest will change. Overview—Business Overview—Significant Changes in Our Business.

<sup>(2)</sup> The mineral reserve economic viability was determined based on a price curve with a long-term price of US\$8,275/t for copper.

<sup>(3)</sup> Sudbury mineral reserves includes material from Coleman, Copper Cliff, Creighton, Garson, Totten mines, Copper Cliff Pit project and Stobie Pit project.

<sup>(4)</sup> Estimated consolidated copper mineral reserves includes Sequeirinho, Sossego Mata II pits and 38.6 million dry metric tons of stockpile.

<sup>(5)</sup> Estimated consolidated copper mineral reserves include 237.4 million dry metric tons of stockpile.

<sup>(6)</sup> Recovery range is overall metal recovered to point of first material sale.

<sup>(7)</sup> Numbers have been rounded.

				7 7	lineral Resources							
				(Tonnage in	millions of dry me	etric tonnes. Gra	ides in (%))					
	Measured - 2023 <sup>(1)(2)</sup>		Indicated - 2023 <sup>(1)(2)</sup>		Measured and Indicated- 2023 <sup>(1)(2)</sup>		Inferred - 2023 <sup>(1)(2)</sup>		Measured and Indicated - 2022 <sup>(1)</sup>		Inferred - 2022 <sup>(1)</sup>	
	Tonnage	Grade	Tonnage	Grade	Tonnage	Grade	Tonnage	Grade	Tonnage	Grade	Tonnage	Grade
Canada												
Sudbury <sup>(3)</sup>	7.5	2.29	32.2	2.44	39.7	2.41	8.6	2.3	43.7	2.16	18.2	1.4
Thompson	3.5	0.13	15.6	0.14	19.1	0.14	6.8	0.1	-	-	-	-
Voisey's Bay	1.1	0.99	0.9	1.05	2.0	1.02	7.5	0.8	3.7	0.77	6.7	0.8
Brazil												
Sossego <sup>(4)</sup>	354.5	0.66	500.9	0.61	855.4	0.63	68.4	0.7	322.6	0.80	23.0	0.8
Salobo	22.4	0.35	529.1	0.47	551.5	0.47	272.1	0.5	529.8	0.46	216.1	0.6
Alemão	62.8	1.90	59.9	1.39	122.7	1.65	31.9	1.0	115.4	1.49	0.1	1.7
Paulo Afonso <sup>(5)</sup>	404.5	0.65	663.5	0.57	1,068.0	0.60	461.4	0.4	-	-	-	-
Indonesia												
Onto <sup>(6)</sup>	-	-	851.7	0.96	851.7	0.96	793.6	0.7	851.7	0.96	793.7	0.7
Total	856.3	0.75	2,653.8	0.72	3,510.1	0.73	1,650.3	0.6	1,866.9	0.85	1,057.8	0.7

<sup>(1)</sup> Mineral resources are reported exclusive of those mineral resources converted to mineral reserves. Tonnage is in millions of dry metric tons. Cu grades are in (%). Point of reference for the mineral resource estimate is in situ.

In 2023, we are announcing a substantial increase of 2.2 billion tons in our copper mineral resource in the Carajás region, underscoring our dedication to boosting long-term production growth through rigorous mineral exploration and project development efforts.

We began reporting mineral resource for the Paulo Afonso Complex, thereby adding 1.5 billion tons (run of mine) to our copper portfolio in the Carajás region. Efforts to convert this material into mineral reserves are in progress.

<sup>(2)</sup> The mineral resource prospects of economic extraction were determined based on prices ranging from US\$4,365/t - US\$9,500/t for copper, depending on the mine. Variations in price for different mines are associated with timing of the associated estimate.

<sup>(3)</sup> Sudbury mineral resources includes material from selected zones within the Coleman, Copper Cliff, Creighton, Stobie, Garson, Totten and Victor deposits.

<sup>(4)</sup> Sossego mineral resource includes material from Sossego Operation and Cristalino, Mata II, Bacaba, Barão, 118 and Visconde projects.

<sup>(5)</sup> Paulo Afonso mineral resource includes material from Paulo Afonso, Pojuca, Gameleira and Grota Funda deposits.

<sup>(6)</sup> Onto mineral resource has been adjusted to reflect our 80% ownership interest. After the completion of the transaction related to the sale of minority interests in VBM, ownership interest will change. See Overview—Business Overview—Significant Changes in Our Business. The reported mineral resources may differ in quantity or quality from those reported in other jurisdictions, under different standards.

<sup>(7)</sup> Numbers have been rounded.

Additionally, the additional mineral resource for Sossego increased significantly, by of 167% (578 million tons), due to the advancement and review of technical studies for brownfield projects. These projects are anticipated to supply the existing Sossego processing plant.

The mineral resource for Sudbury and Voisey's Bay changed for the same reasons discussed above in connection with the nickel resources. In 2023 we completed the technical study to include copper, palladium and cobalt in Thompson's mineral resource estimate, which are incorporated into the current disclosure.

At Salobo operations, our additional mineral resource increased by 10% (78 Mt) due to resource model review after new drilling data incorporation and pit designs review.

At Alemão project, our mineral resource increased by 34% (39 Mt) due to new geological interpretation supporting updated underground designs and assumptions update.

			Copper o	re mines	
	Туре	Operating since	Projected exhaustion date – 2023 <sup>(1)</sup>	Projected exhaustion date – 2022 <sup>(2)</sup>	Vale interest (%) <sup>(4)</sup>
Canada					
Sudbury	Underground	1885	2045	2043	100
Thompson	Underground	1961			100
Voisey's Bay <sup>(3)</sup>	Open pit/ Underground	2005	2037	2036	100
Brazil					
Sossego	Open pit	2004	2029	2029	100
Salobo	Open pit	2012	2054	2054	100

<sup>(1)</sup> Indicates the life-of-mine for the operating mine with the longest projected exhaustion date in the complex, as of December 31, 2023.

#### PGMS AND OTHER PRECIOUS METALS MINERAL RESERVES AND MINERAL RESOURCES

We expect to recover significant quantities of precious metals as by-products of our concentrates from Sudbury, Sossego and Salobo operations.

		Precious Metals Mineral Reserves as of December 31, (7)									
		(Tonna	ge in millions	of dry me	tric tons. Gra	ade in gra	ms per dry n	netric ton,	)		
	Proven – 2023 <sup>(1)(2)</sup>		Probable - 2023 <sup>(1)(2)</sup>		Total – 2023 <sup>(1)(2)</sup>		Total – 2022 <sup>(1)</sup>		Recovery		
	Tonnage	Grade	Tonnage	Grade	Tonnage	Grade	Tonnage	Grade	range (%) <sup>(6)</sup>		
Canada											
Sudbury <sup>(3)</sup>											
Platinum	19.1	1.05	56.0	0.77	75.1	0.84	72.4	0.92	65-75		
Palladium	19.1	1.04	56.0	1.00	75.1	1.01	72.4	1.11	75-90		
Gold	19.1	0.45	56.0	0.27	75.1	0.32	72.4	0.34	50-75		
Brazil											
Sossego <sup>(4)</sup>											
Gold	9.2	0.24	55.9	0.17	65.1	0.18	86.2	0.19	45.4-81.5		
Salobo <sup>(5)</sup>											
Gold	289.1	0.38	799.8	0.34	1,088.9	0.35	1,112.4	0.35	67.7		
Total Platinum	19.1	1.05	56.0	0.77	75.1	0.84	72.4	0.92			
Total Palladium	19.1	1.04	56.0	1.00	75.1	1.01	72.4	1.11			
Total Gold	317.5	0.38	911.6	0.33	1,229.1	0.34	1,271	0.34			

<sup>(1)</sup> Tonnage is in millions of dry metric tons. Grade is grams per dry metric ton. Point of reference for the mineral reserve estimate is the point of delivery

<sup>(2)</sup> Projected exhaustion dates estimated as of December 31, 2022. Projected exhaustion dates in this column are superseded by the estimates indicated under "Projected exhaustion date – 2023."

<sup>(3)</sup> Voisey's Bay is transitioning from an open pit mine to a mainly underground mining operation.

<sup>(4)</sup> After the completion of the transaction related to the sale of minority interests in VBM, ownership interest will change. See *Overview—Business Overview—Significant Changes in Our Business*.

to the process plant.

- (2) The mineral reserve economic viability was determined based on long-term prices of: US\$1,225/oz for platinum, US\$1,125/oz for palladium, US\$1,625/oz for gold. Gold reserves are reported on 100% basis and do not deduct the streaming amounts. For a description of our streaming arrangements with Wheaton, see Section 2.3 PGM's and other Precious Metals. After the completion of the transaction related to the sale of minority interests in VBM, ownership interest will change. See Overview—Business Overview—Significant Changes in Our Business.
- (3) Sudbury mineral reserves includes material from Coleman, Copper Cliff, Creighton, Garson, Totten mines and Copper Cliff Pit project.
- (4) Estimated consolidated mineral reserves includes Sequeirinho, Sossego Mata II pits and 38.6 million dry metric tons of stockpile.
- (5) Estimated consolidated mineral reserves include 237.4 million dry metric tons of stockpile.
- $^{(6)}$  Recovery range is overall metal recovered to point of first material sale.
- <sup>(7)</sup> Numbers have been rounded.

In Sudbury, our mineral reserve estimates for platinum, palladium and gold have changed for the same reasons discussed above in connection with the nickel mineral reserves. Mineral reserve estimates for gold changed for the same reasons discussed above in connection with the copper mineral reserves.

			(7		cious Metals N							
	Measured -	- 2023 <sup>(1)(2)</sup>	Indicated - 2023 <sup>(1)(2)</sup>		Measure	millions of dry metric ton Measured and Indicated- 2023 <sup>(1)(2)</sup>		Inferred - 2023 <sup>(1)(2)</sup>		Measured and Indicated - 2022 <sup>(1)</sup>		- 2022 <sup>(1)</sup>
	Tonnage	Grade	Tonnage	Grade	Tonnage	Grade	Tonnage	Grade	Tonnage	Grade	Tonnage	Grade
Canada Sudbury <sup>(3)</sup>												
Platinum	7.5	1.85	32.2	1.00	39.7	1.16	8.6	1.2	43.7	1.03	18.2	0.9
Palladium	7.5	2.39	32.2	1.25	39.7	1.47	8.6	1.3	43.7	1.27	18.2	1.0
Gold	7.5	0.97	32.2	0.39	39.7	0.49	8.6	0.4	43.7	0.42	18.2	0.3
Thompson Palladium	3.5	0.42	15.6	0.39	19.1	0.40	6.8	0.4	_	_	-	_
Brazil	3.5	0.42	13.0	0.55	13.1	0.40	0.0	0.4				
Sossego <sup>(4)</sup>												
Gold	354.5	0.10	500.9	0.09	855.4	0.09	68.4	0.1	322.6	0.12	23.0	0.1
Salobo												
Gold	22.4	0.17	529.1	0.24	551.5	0.23	272.1	0.3	529.8	0.23	216.1	0.3
Alemão					100 =	4.00	24.0					
Gold	62.8	1.36	59.9	1.08	122.7	1.23	31.9	0.7	115.4	1.11	0.1	1.1
Paulo Afonso Gold	404.5	0.06	663.5	0.10	1,068.0	0.09	461.4	0.1	_	_	-	_
Indonesia Onto <sup>(5)</sup>												
Gold	-	-	851.7	0.58	851.7	0.58	793.6	0.4	851.7	0.58	793.7	0.4
Total Platinum	7.5	1.85	32.2	1.00	39.7	1.16	8.6	1.2	43.7	1.03	18.2	0.9
Total Palladium	11.0	1.76	47.8	0.97	58.8	1.12	15.4	0.9	43.7	1.27	18.2	1.0
Total Gold	851.7	0.18	2,637.3	0.31	3,489.0	0.28	1,636.0	0.3	1,863.2	0.43	1,051.1	0.4

<sup>(1)</sup> Mineral resources are reported exclusive of those mineral resources converted to mineral reserves. Tonnage is in millions of dry metric tons. Grade is grams per dry metric ton. Point of reference for the mineral resource estimate is in situ.

<sup>(2)</sup> The mineral resource prospects of economic extraction were determined based on prices of: US\$1,124 – 1,290/oz for platinum, US\$225-1,400/oz for palladium and US\$700- US\$1,525/oz for gold, in each case depending on the mine. Variations in price for different mines are associated with timing of the associated estimate.

<sup>(3)</sup> Sudbury mineral resources includes material from selected zones within the Coleman, Copper Cliff, Creighton, Stobie, Garson, Totten mines, Stobie Pit project and Copper Cliff Pit project.

<sup>(4)</sup> Sossego mineral resources includes material from Sossego Operation and Cristalino, Mata II, Bacaba, Barão, 118 and Visconde projects.

<sup>(5)</sup> Onto mineral resource has been adjusted to reflect our 80% ownership interest. After the completion of the transaction related to the sale of minority interests in VBM, ownership interest will change. See Overview—Business Overview—Significant Changes in Our Business. The reported mineral resources may differ in quantity or quality from those

reported in other jurisdictions, under different standards.

In Sudbury, our mineral resource estimates for platinum, palladium and gold changed for the same reasons discussed above in connection with the nickel mineral resources. Mineral Resources estimates for gold changed for the same reasons discussed above in connection with the copper mineral resources. The mine exhaustion dates of the PGM's are the same as stated above for Sudbury, Sossego, and Salobo.

# **COBALT MINERAL RESERVES AND MINERAL RESOURCES**

		Cobalt Mineral Reserves as of December 31, <sup>(8)</sup> (Tonnage in millions of dry metric tons. Grades in %)  Proven – 2023 (1)(2) Probable – 2023(1)(2) Total – 2023(1)(2) Total – 2023(1)(2)									
	Proven – 2	023 (1)(2)	Probable –	2023(1)(2)	Total – 20	123(1)(2)	Total – 20	J22 <sup>(1)</sup>	Recovery		
	Tonnage	Grade	Tonnage	Grade	Tonnage	Grade	Tonnage	Grade	Range ( <b>%)</b> <sup>(5)</sup>		
Canada											
Sudbury <sup>(3)</sup>	19.1	0.04	56.0	0.04	75.1	0.04	72.4	0.04	20-35		
Voisey's Bay <sup>(4)</sup>	15.5	0.10	15.5	0.12	31.1	0.11	30.6	0.12	69-86		
Indonesia											
PTVI (6)(7)	35.9	0.14	58.6	0.14	94.5	0.14	-	-	-		
Total	70.5	0.10	130.1	0.09	200.7	0.10	103.0	0.06			

<sup>(1)</sup> Tonnage is in millions of dry metric tons. Co grades are % of cobalt. Mineral reserves are dry tonnes run of mine material after adjustment for mining dilution ahead of the feed plants. Recovery range is overall metal recovered to point of first material sale.

<sup>(6)</sup> Numbers have been rounded.

<sup>(2)</sup> The mineral reserve economic viability was determined based on long-term prices of: US\$46,925/t for cobalt.

<sup>(3)</sup> Sudbury mineral reserves includes material from Coleman, Copper Cliff, Creighton, Garson, Totten mines, Stobie project and Copper Cliff Pit project.

<sup>(4)</sup> Cobalt reserves are reported on 100% basis and do not deduct the streaming amounts. For a description of our cobalt streaming arrangements, see Information on the Company—Lines of Business—Energy Transition Metals—Cobalt.

<sup>(5)</sup> Recovery range is overall metal recovered to point of first material sale, except for PTVI where recovery is not applied since the project considers to selling run of mine.

<sup>(6)</sup> The mineral resource for the PTVI property has been adjusted to reflect our 44.3% ownership interest. After the completion of the transactions related to the sale of minority interests in VBM and the sale of minority interests in PTVI, ownership interest will change. See *Overview—Business Overview—Significant Changes in Our Business*.

<sup>(7)</sup> The PTVI cobalt mineral reserves are limonite material from Pomalaa project with reserves supported by ROM sales agreements.

<sup>(8)</sup> Numbers have been rounded.

	Cobalt Mineral Resources as of December 31, <sup>(6)</sup> (Tonnage in millions of dry metric tons. Grades in %)												
	Measu 2023		Indicated –	2023 <sup>(1)(2)</sup>	Measured and Infe		Inferred –	Inferred – 2023 <sup>(1)(2)</sup>		Measured and Indicated - 2022 <sup>(1)</sup>		Inferred – 2022 <sup>(1)</sup>	
	Tonnage	Grade	Tonnage	Grade	Tonnage	Grade	Tonnage	Grade	Tonnage	Grade	Tonnage	Grade	
Canada													
Sudbury <sup>(3)</sup>	7.5	0.03	32.2	0.04	39.7	0.04	8.6	0.04	43.7	0.03	18.2	0.04	
Thompson	3.5	0.03	15.6	0.03	19.1	0.03	6.8	0.03	-	-	-	-	
Voisey's Bay	1.1	0.06	0.9	0.07	2.0	0.06	7.5	0.12	3.7	0.05	6.7	0.14	
Indonesia													
PTVI <sup>(4)(5)</sup>	54.9	0.10	144.9	0.11	200.0	0.11	13.8	0.11	82.3	0.10	8.3	0.05	
Total	67.0	0.09	193.6	0.09	260.8	0.09	36.7	0.08	129.7	0.08	33.2	0.06	

<sup>(1)</sup> Mineral resources are reported exclusive of those mineral resources converted to mineral reserves. Tonnage is in millions of dry metric tons. Co grades are % of cobalt. Point of reference for the mineral resource estimate is in situ.

Our cobalt mineral resource estimates changed in 2023 for the same reasons discussed above in connection with the nickel mineral resource.

The mine exhaustion dates for Cobalt the same as stated above for Sudbury and Voisey's Bay.

<sup>(2)</sup> The mineral resource prospects of economic extraction were determined based on prices ranging from: US\$11,023-US\$52,911/t, depending on the mine. Variations in price for different mines are associated with timing of the associated estimate.

<sup>(3)</sup> Sudbury mineral resources includes material from selected zones within the Coleman, Copper Cliff, Creighton, Stobie, Garson, Totten and Victor deposits.

<sup>(4)</sup> The mineral resource for the PTVI property has been adjusted to reflect our 44.3% ownership interest. After the completion of the transactions related to the sale of minority interests in VBM and the sale of minority interests in PTVI, ownership interest will change. See Overview—Business Overview—Significant Changes in Our Business.

<sup>(5)</sup> The PTVI cobalt mineral resources includes Sorowako operations, Tanamalia project and Pomalaa project material from limonites only.

<sup>(6)</sup> Numbers have been rounded.

# **REGULATORY MATTERS**

We are subject to a wide range of governmental regulations in all the jurisdictions in which we operate worldwide. The following discussion summarizes the kinds of regulation that have the most significant impact on our operations.

#### MINING RIGHTS AND REGULATION OF MINING ACTIVITIES

Mining and mineral processing are subject to extensive regulation. In order to conduct these activities, we are required to obtain and maintain some form of governmental or private permits, which may include concessions, licenses, claims, tenements, leases or permits (all of which we refer to below as "concessions"). The legal and regulatory regime applicable to the mining industry and governing concessions differs among jurisdictions, often in important ways. In most jurisdictions, including Brazil, mineral resources belong to the government and may only be exploited pursuant to a governmental concession. In other jurisdictions, such as Ontario in Canada, a substantial part of our mining operations is conducted pursuant to mining rights we own (private permits). Government agencies are typically in charge of granting mining concessions and monitoring compliance with mining law and regulations.

The table below summarizes our main mineral rights and mining concessions for our operations, not limited to areas within the mineral reserves and mineral resources footprint.

Location	Mining title	Approximate area covered (in hectares)	Expiration date
Brazil		515,185	Indefinite
	Mining Concessions	280,132	Indefinite
	Application for Mining concessions	235,051	-
Canada <sup>(1)</sup>		435,923	2023 – 2042
Ontario		105,469	2024 - 2042
	Patented mineral rights	81,145	Indefinite
	Mineral Leases	21,188	2023-2042
	Mining Licenses of occupation	3,136	Indefinite
Manitoba		111,693	2021 – 2034
	Order in Council leases	109,043	2021-2025
	Mineral Leases	2,650	2034
Newfoundland and Labrador	Mining Leases	1,599	2027
Indonesia		137,277	2025
Sorowako <sup>(2)</sup>	Contract of work	118,017	2025
Nusa Tenggara Barat (Hu'u Project) <sup>(3)</sup>	Contract of work	19,260	2024

<sup>(1)</sup> Applications submitted in 2023 are still in the process of being approved. All conditions required for the renewal were fulfilled. This process usually takes several months, and we can continue to operate while the approval process is ongoing. Order in Council Leases (OIC's) in Manitoba are currently being converted to mining claims and mining leases through a Transition Agreement allowing Vale to retain ownership until the transition is complete. Some OIC's will show past their expiration dates until the transition is complete.

In addition to the concessions listed above, we have licenses and applications that allow us to explore 2.61 million hectares in Brazil and 1.7 million hectares for our mineral projects in other countries.

<sup>(2)</sup> Sorowako - The contract of work entered by PTVI and the Indonesian government will expire in 2025. PTVI is entitled to two 10-year extensions, subject to government approval.

<sup>(3)</sup> Nusa Tengara Barat – Contract of Work on Exploration stage which is annually renewed and can be renew indefinitely while at this stage. Operation and Production Stage will be valid for 30 years with two 10 years extensions, subject to government approval.

In February 2022, the Brazilian national mining agency (*Agência Nacional de Mineiração* – ANM) published Resolution No. 95/2022, consolidating the content of several rules related to mining dams' safety. The new regulation presents some new features relating to mining dam safety obligations, such as: (i) a new classification of dams in terms of operational management; (ii) the regulation of the communities and workers located in Self-Rescue Zones; (iii) compatibilization of deadlines for de-characterization of upstream dams provided for in federal and state regulations; (iv) objective criteria for each level of Alert and Emergency situation; (v) requirement for the designation of an Engineer of Record for all dams with high associated potential damage (DPA); (vi) requirement for dams with high DPA to implement a Risk Management Process for the Mining Dam (PGRBM), by December 31, 2022; (vii) requirements for the agreement and acknowledgement by highest-ranking executive in connection with documents related to the dam safety plan; (viii) mandatory de-characterization of dams located downstream of a dam which existence compromises the safety of the upstream dam, until August 15, 2022; (ix) possibility of embargo and suspension of dams and mining complexes in certain situations.

In December 2022, ANM published Resolution no. 122/2022, which regulates the administrative process and establishes new penalties, including fines of up to R\$1 billion. The regulation is currently under review by the mining sector and ANM, including due to the severe impacts expected from the high values of fines and the criteria for its calculation, which is based on the amount attributed to companies' total production in the previous year and exploration budget. Given the high level of the fines under the new rules, the imposition of such fines as a result of any failure to comply with mining laws and regulations could have an adverse effect on mining companies.

We are implementing tailings filtration and storage methods that do not rely on dams to continue operating some of our mines and plants. We have approved projects and further studies are in progress, to apply a technology for residue disposal that filters and stocks partially or totally dewatered tailings, which will reduce our reliance on tailing dams in the medium and long-term. These technologies may increase our production costs and require additional investments in our mines and plants.

In Canada, we negotiated with the Government of Manitoba the renewal of its mineral rights, originally explored under Order in Council Leases, through the conversion to the regime of Mining leases and Claims in accordance with the applicable law. The process of conversion started in 2021 and will continue until 2025.

In Indonesia, the government issued new regulation in September 2021 on the implementation of mineral and coal mining business activities. Such regulations may have a material impact on the operations of PTVI, including with respect to the total area that can be exploited by PTVI after the expiration of the Contract of Work and period of operation.

#### **ROYALTIES AND OTHER TAXES ON MINING ACTIVITIES**

We are required in many jurisdictions to pay royalties or taxes on our revenues or profits from mineral extractions and sales. These payments are an important element of the economic performance of a mining operation. The following royalties and taxes apply in some of the jurisdictions in which we have our largest operations:

**Brazil.** We are required to pay a royalty known as CFEM (*Compensação Financeira pela Exploração de Recursos Minerais*) on the revenues from the sale of minerals we extract. The calculation of the CFEM is done as follows: (i) for domestic sales, the basis for calculation of CFEM is the revenue from sales, net of sales taxes levied; (ii) for exports, the basis for calculation of CFEM is the highest amount between the revenue from the exports and the amount equivalent to the transfer pricing in federal income tax legislation; and (iii) for a company's internal mineral consumption, the basis for calculation of CFEM is the value equivalent to the current price of the ore in the domestic market, the international markets or a reference value, as to be determined by ANM. The current CFEM rates are: 3.5% for iron ore; 2% for copper, nickel and other materials; 3% for bauxite and manganese ore.

**Brazilian states and municipalities.** Several Brazilian states, including Minas Gerais and Pará, impose a mining inspection tax, which is currently assessed at rates ranging from US\$1.09 to US\$2.84 per metric ton of minerals produced in or transferred from the state.

In March 2021, a state decree enacted by the state of Pará increased the rate of the mining inspection tax from one fiscal reference unit in the amount of US\$0.79 to three fiscal references units corresponding to US\$2.31 per metric ton, with effectiveness as of April 2021. We have not implemented the new rates for 2021, as we understand that, under applicable principles of Brazilian constitutional law, the tax increase would only come into force in the year after its enactment.

In November 2022, we adhered to the state tax program entitled as "Programa Estrutura Pará", which aims to promote infrastructure investments in the State of Pará, pursuant to the conversion of 50% of the mining inspection tax payments into construction projects, monthly calculated at the rate of three fiscal reference units per metric ton of ore produced in the State of Pará in the amount of US\$2.71, annually updated. The related constructions will be delivered to the local communities and, therefore, will not be owned by us. In 2023, we disbursed US\$451 million (compared to US\$459 million in 2022) related to this tax levied by the state of Pará.

Some municipalities such as Ourilândia do Norte, Marabá, Curionópolis and São Félix do Xingu in the state of Pará and Rio Piracicaba in the state of Minas Gerais, along with the State of Maranhão, have enacted laws imposing this mining inspection tax on ore extracted or transported in their territories, and we consider that we have solid arguments to contest these taxes. In April 2024, a law enacted by the State of Maranhão in December 2023 will come into force that changes the collection of this mining inspection tax, in compliance with constitutional principles, and we will provide the payment of this tax accordingly.

In August 2022, the Supreme Court of Justice decided that the Brazilian states of Minas Gerais and Pará are authorized to impose the mining inspection tax. The decision is not final for the state of Pará and an appeal is still pending.

**Canada.** The Canadian provinces in which we operate charge us a tax on profits from mining operations. Profit from mining operations is generally determined by reference to gross revenue from the sale of mine output and deducting certain costs, such as mining and processing costs and investment in processing assets. The statutory mining tax rates are 10% in Ontario; with graduated rates up to 17% in Manitoba; and a combined mining and royalty tax rate of 16% in Newfoundland and Labrador. The mining tax paid is deductible for corporate income tax purposes.

**Indonesia.** PTVI pays mining royalties of 2% on its nickel matte revenues when LME nickel prices are below US\$21,000 per metric ton and 3% of its nickel matte revenues when LME nickel prices are above or equal to US\$21,000 per metric ton.

#### ENVIRONMENTAL REGULATIONS

We are subject to environmental regulations that apply to our mining and processing activities. Current laws require us to get approvals, licenses, permits, or authorizations from government authorities to build and operate our facilities. In most places where we operate, we need to submit assessments of the environmental and social impacts of our activities for approval by the relevant authorities. We also need to invest in measures to avoid, reduce, and compensate for these impacts. We must conduct our activities according to the terms of the approvals, licenses, permits, and authorizations issued by government authorities. The Decree 48.747, of 12/29/2023, is applicable to dams included in the State Dam Safety Policy of the State Minas Gerais in Brazil and determines an environmental bond amount to be paid and maintained throughout the useful life of dam.

Environmental legislation is becoming stricter worldwide, which could lead to greater costs for environmental compliance. Environmental regulations affecting our operations relate, among other matters:

- Emissions of pollutants into the air, soil and water, including greenhouse gases and climate change regulations;
- Recycling and waste management;
- Protection and conservation of forests and other forms of native vegetation, coastlines, caves, cultural heritage sites, watersheds and other ecosystem characteristics;
- Water use;

• Financial provisions and closure plans required for mining licenses, including de-characterization, decommissioning, environmental liabilities and reclamation and remediation costs.

Below is a discussion of some key regulatory matters:

**Protection of caves.** In Brazil, we are subject to extensive environmental regulation for protection of caves. In 2008, a federal decree amended the regulation for protection of caves that had been enacted in 1990 and established criteria for the classification of caves based on their relevance (maximum, high, medium or low), prohibiting interventions in areas of maximum relevance and allowing impact on areas of other degrees of relevance with proper environmental license. We are required to conduct extensive technical studies to identify the existence of caves and to determine degree of relevance of each identified cave. We are also required to negotiate compensatory measures with Brazilian environmental regulators in order to continue to operate in certain sites. In certain iron ore mining operations or projects, we may be required to limit or modify our mining plans or to incur additional costs to preserve maximum relevance caves or to compensate for the impact on non-maximum relevance caves, with potential consequences for our production volumes, costs or reserves in our iron ore business. In January 2022, a new federal decree was enacted, amending the regulation for the protection of caves, in particular with respect to relevance classifications and forms of compensation, and the impact on our operations is under review. This 2022 decree is currently being challenged in the Supreme Court of Justice by a political party claiming that it is unconstitutional, and it has been temporarily suspended until further decision of the court.

**Protection of Indigenous Peoples' rights.** Brazilian regulation enacted in 2011 and revised in 2015 requires us to conduct impact assessments and define specific programs for the mitigation and/or compensation of impacts of our operations and projects that are close to the Indigenous Lands and Quilombola's Territories. The approval of the studies and environmental management plans from those communities is mandatory. In addition to our legal obligations, we also aim to build positive relationships with Indigenous Peoples and traditional communities in our areas of influence. We establish voluntary agreements with these communities, focusing on ethnodevelopment, territorial protection, cultural and institutional strengthening, and other areas. Our goal is to help improve the quality of life and autonomy of these communities.

Other environmental and cultural regulations in Brazil. There are also environmental and cultural regulatory obligations that could affect our operations or lead to compensatory measures related to the suppression of native vegetation such as in the state of Minas Gerais, in the Atlantic Forest biome, flora species protected by law, permanent preservation areas and archaeological and cultural heritage sites. In 2015, IPHAN set mandatory guidelines for studies on Archaeological Heritage that align with Environmental Licensing. In 2021, the State of Minas Gerais introduced regulations mandating studies on both Material and Intangible Heritage. These regulations added three new approval stages to the licensing process. In addition, all new projects that include activities with a significant environmental impact must collect financial resources to support the implementation and maintenance of conservation areas, in order to comply with the environmental compensation obligation.

Climate change. We expect heightened attention from governments worldwide on the reduction of greenhouse gas emissions stemming from global concerns over climate change, as expressed by the obligations undertaken by many countries as signatories to the Paris Agreement. The entry into effect of the Paris Agreement in late 2016 increased global pressure for the establishment of carbon pricing on single-jurisdiction, multi-jurisdiction, and global scales. This regulatory evolution, along with civil society, and investor-driven concerns, have added pressure on companies to adopt carbon pricing strategies. In 2021, a Rulebook was approved at the COP26 to provide practical guidance for and to accelerate the implementation of the Paris Agreement and, therein, the creation of a global carbon market. Negotiations among the nation-state signatories to the Paris Agreement regarding the Rulebook continued in 2022, and it was expected that breakthroughs would occur by COP28. Despite all its achievements, COP28 was unable to reach an agreement on operationalizing Article 6 of the 2015 Paris Agreement, which regulates the Carbon Market. COP28 reinforced our view that the increased focus on greenhouse gas emissions pricing and the expansion of carbon markets worldwide may impact our operational costs, mainly through carbon taxes, higher price for fossil fuels and higher costs for international freight. Conversely, the pricing of greenhouse gas emissions may also present business opportunities for investments and innovations which relay on a higher baseline cost curve (such as expressed through the Marginal Abatement Cost Curve –MACC), and we have partnered with other entities, bringing such initiatives to scale and to the

market. In line with our previous COP pledges, at COP 2028, we joined as a signatory to the Brazilian Philanthropy Commitment on Climate Change. This commitment is a collective effort to unify, learn and coordinate Brazilian philanthropy in addressing climate change.

Regulation of chemicals. Some of our products are subject to regulations applicable to the marketing, distribution and use of chemical substances present in their composition. For example, the European Commission has adopted a European Chemicals Policy, known as REACH (Registration, Evaluation and Authorization of Chemicals). Under REACH, European manufacturers and importers are required to register substances prior to their entry into the European market and in some cases may be subject to an authorization process. A company that fails to comply with the REACH regulations could face fines and penalties. We are compliant with the requirements of the EU REACH regulations. In addition, the U.K. and other regions are currently implementing a regulation similar to EU REACH, and we anticipate further expansion of REACH-like regulations in other countries.

Regulation of international maritime transportation. We are subject to health, safety and environmental regulation by the International Maritime Organization (IMO). IMO rules apply not only to the international shipping categories, but also to the types of cargoes transported, including special rules for iron ore, nickel and copper. The IMO is currently discussing further measures for enhancing the energy efficiency of international shipping and reducing its overall greenhouse gas emissions. In July 2023, the IMO reviewed the initial strategy, defined in August 2018, and approved more ambitious reduction targets. These targets include a 20-30% reduction in greenhouse gas emissions by 2030, 70-80% reduction target by 2040, both based on 2008 levels, and a net zero target by or around 2050. In June 2021, the IMO adopted amendments that became effective in 2023 and that combine technical and operational approaches to improve the energy efficiency of ships. The new measures require all ships to calculate their Energy Efficiency Existing Ship Index (EEXI) – a one-time certification, targeting design parameters – and to establish their annual operational Carbon Intensity Indicator, which will have to comply with gradually decreasing carbon intensity parameters. These requirements may increase our freight cost in the future. In 2016, the IMO approved regulation establishing limits for sulfur oxides emission, which became effective in 2020. This regulation may increase freight cost due to the need to use bunker with low sulfur content or to install additional pollutant control equipment (i.e., scrubbers) to limit air emissions. It is expected that further discussions on scrubber wash water regulations will be concluded in 2025 which could restrain the use of open loop scrubbers. Also, the International Convention for the Control and Management of Ships' Ballast Water and Sediments requires compliant ships during their international voyages to manage their ballast water and sediments in accordance with certain parameters. The convention became effective in September 2017 for new ships (those with keels laid after that date) and, for existing ships, the convention became effective in stages with specific deadlines depending on the vessel, beginning in September 2019, with the global fleet required to be fully compliant by September 2024. Such requirements may also result in increases in our freight and port operation costs. In 2022, the European Commission approved the proposals to regulate international shipping emissions. Starting in 2024, over a 3year phase-in period shipping will be gradually introduced into the EU's Emissions Trading System (ETS), a carbon market that operates in all EU countries targeting climate neutrality in the EU by 2050. That will require ship operators to pay for the greenhouse gas emissions during their voyages to, from and between EU ports, and incentivize them to improve their fuels greenhouse gas intensity. These measures may increase our freight cost in the future.

**Other environmental laws and regulations.** There are several examples of environmental laws and regulations, and compliance initiatives that may affect our operations:

**Brazil.** There are also environmental regulatory obligations applicable to our operations that require compliance with a series of measures, including compensatory measures, related to the suppression of native vegetation, protection of biomes and species of rare, endemic, threatened, or legally protected flora, as well as areas subject to special protection, such as conservation units and permanent preservation areas, and archaeological and cultural heritage. Additionally, new projects involving activities with significant environmental impact must raise financial resources to support the implementation and maintenance of Conservation Units of the full protection group, in order to fulfill the environmental compensation obligation established by Federal Law No. 9,985/2000.

**Canada**. Canadian laws and policies to address climate change continue to evolve with stricter controls on greenhouse gas emissions. The Supreme Court of Canada upheld the Greenhouse Gas Pollution Pricing Act, a

federal law to regulate greenhouse gas emissions, and confirmed this Act will apply in provinces that have not enacted equivalent legislation. In June of 2021, the federal government enacted the Canadian Net-Zero Emissions Accountability Act which enshrines Canada's 2050 target of reaching net-zero emissions with a framework to set and report on milestone emissions reduction targets. Heightened enforcement for contravention of environmental legislation is also a trend. For instance, in Ontario, the government has proposed to expand the use of administrative penalties with enhanced fines for various environmental contraventions. Certain of our operations in Ontario and Manitoba have legacy conditions related to historical operations which give rise to potential impacts to water. We have invested in a Water Quality Management Program that is designed to be a proactive plan, involving hazard screening and a risk evaluation process, to guide with the identification, prioritization and execution of remedial activities to address potential water impacts from historical operations.

*Indonesia*. According to the Indonesian Government Regulation of 2014 on B3 waste (Toxic and Hazardous Materials), PTVI's waste is classified as hazardous waste, and PTVI has submitted a formal request to the regulatory body for approval. In February 2021, a new Government Regulation was issued and, as result, PTVI's waste is no longer classified as hazardous waste; however, it is required to report the use and the management of the waste to the government.

*China*. In 2020, the Law on the Prevention and Control of Environmental Pollution Caused by Solid Waste was revised, leading to the Administrative Measures for the Prevention and Control of Environmental Pollution from Tailings became effective as of July 1, 2022. Those laws and regulations impose stricter obligations on prevention and control of pollution caused by solid waste, including tailings, in addition to imposing more severe penalties.

#### **BRAZILIAN REGULATION OF MINING DAMS**

Under a 2022 regulation of ANM, companies operating mining dams in Brazil are required to comply with specific rules, including:

**Audit.** Companies operating mining dams covered by National Dam Safety Policy must conduct two annual stability audits for each dam and prepare a stability report and the corresponding Stability Condition Statement (DCE). In our Brazilian operations, an engineer of record, not directly involved in the day-to-day operations, is responsible for conducting this audit regularly, as part of our governance procedures to evaluate safety and performance.

Dam Periodic Safety Reviews (*Revisão Periódica de Segurança de Barragem*-RPSB). For dams covered by Nacional Dam Safety Policy, the report must include detailed analysis of all dam's documentation, including projects and procedures, stability analysis of the structures and the corresponding Stability Condition Statement (DCE) and reassessment of the risk category (CRI) and associated potential damage (DPA). The RPSB reports must be renewed each 3, 5 and 7 years for high, medium and low associated potential damage (DPA) respectively, and whenever any structural modifications are made. The RPSB is performed by an external company not linked to the Engineer of Record (EoR).

**Emergency Preparedness and Response Plan (EPRP).** All mining dams covered by National Dam Safety Policy must have an Emergency Preparedness and Response Plan, called PAEBM in Brazil, as stipulated in Article 12 and subsequent articles of Law No. 12,334/2010, as well as Article 33 and subsequent articles of Resolution ANM No. 95/2022.

In 2019, the National Mining Agency (ANM) issued a resolution on dam safety requiring companies that own upstream dams to submit a technical de-characterization project and to fully de-characterize such structures within the upcoming years. Also, a wide range of measures were imposed to ensure the stability and safety of mining dams and their monitoring and warning systems. Additionally, the resolution established a minimum safety factor and the requirement for a DCE to be signed by a senior-level person jointly with the technical individual responsible for its preparation.

Also in 2019, the state of Minas Gerais enacted the State Law No. 23,291, which prohibited the raising and the construction of any upstream dam. The law also prohibits the enlargement, modification or construction of any new structure if communities settle within its Self-Rescue Zone- ZAS, an area which encompasses the downstream portion of the valley from the dam, where there is not enough time for intervention by competent authorities in situations of possible emergency.

In 2020, the Federal Law No. 14,066/2020 amended the Federal Law No.12,334/2010, which established the National Dam Safety Policy, reinforcing the prohibition of constructing and raising upstream dams in Brazil. The law also requires companies to de-characterize the structures built by the upstream method by 2022, or by a later date if it is demonstrated that the de-characterization is not technically feasible by 2022. As made available to the relevant authorities, a substantial portion of our de-characterization projects was completed after 2022, and the decommissioning program remains ongoing. This process is complex, as each project has its own unique characteristics and challenges. Our primary concern is the safety of people and the environment. Due to the technical complexities involved in the decommissioning work and the actions required to enhance the safety of the structures, we signed a commitment agreement with the state of Minas Gerais, regulatory agencies, and both State and Federal Public Prosecutors in 2022. This agreement establishes a new decommissioning schedule, with the anticipated deadline for completion of the decommissioning program set for 2035.

In 2020, the state of Minas Gerais enacted the Decree No. 48,078, establishing the procedures for analyzing and approving the emergency action plan. In the same year, ANM Resolution 51/2020 mandated an audit of the emergency preparedness and response plan. This requirement was incorporated and expanded upon in ANM Resolution No. 95/2022. External auditors must conduct this audit and issue an annual Conformity and Operability Report (RCO) and a Conformity and Operability Statement (DCO) for the EPRP.

In 2021, the state of Minas Gerais enacted the Decree No. 48,140 to regulate certain obligations related to audits and the de-characterization of upstream dams. Additionally, the state published many other resolutions to regulate the emergency action plan, including guidelines for developing Civil Protection and Defense Actions, Potable Water Supply Plan, Diagnosis of Public and Private Water Supply, Domestic, Wildlife, and Production Fauna Rescue Plan, and Safeguard Plan for Cultural Assets.

In 2022, ANM issued Resolution 95, which consolidated regulatory acts concerning mining dam safety, repealed previous acts, and established new rules for holders of mining dams under the National Dam Safety Policy. ANM also issued Resolution 122, establishing procedures for investigating infractions, sanctions, and the amounts of fines applicable for non-compliance with current legislation. Additionally, Federal Decree No. 11,310/2022 was issued, regulating provisions of Law No. 12,334/2010, creating the Interministerial Committee on Dam Safety, subordinated to the president, and amending Federal Decree No. 10,000/2019, which deals with the National Water Resources Council.

For dams already installed and in operation with communities in Self-Rescue Zones, the Resolution 95 requires (a) the de-characterization of the structure, (b) the resettlement of the population and rescue of the cultural heritage, or (c) carry out reinforcement works to ensure the structural stability. We have prepared an analysis evaluating the relationship costs, risks and benefits for each of the alternatives mentioned and issued it to ANM to support the Public authorities' decision.

In February 2023, ANM modified the current dam safety regulation. The main changes consist of new rules related to (i) the active and passive monitoring during the de-characterization of dams, (ii) the simplified dam collapse study and simplified emergency action plan for specific cases, (iii) the dam safety plan (PSB) and (iv) preparation of a simplified Compliance and Operationality Assessment (ACO) for Medium and Low DPA Dams.

## **REGULATION OF OTHER ACTIVITIES**

We are subject to comprehensive regulatory regimes for some of our other activities, including rail transport, port operations and electricity generation. We are also subject to more general legislation on workers' health, safety, and

support of communities near mines, and other matters. The following descriptions relate to some of the other regulatory regimes applicable to our operations:

Brazilian railway regulation. Our Brazilian railroad business operates pursuant to concession agreements granted by the federal government, and our railroad concessions are subject to regulation and supervision by the Brazilian Ministry of Roads and Railroads and the Brazilian Land Transportation Regulatory agency (*Agência Nacional de Transportes Terrestres* – ANTT). The concessions for EFC and EFVM were renewed for 30 years, and will expire in 2057, upon commitment of investments (such as urban and infrastructure works) and payment of grant. Such investments are subject to risks inherent to the execution of works, including delays. Delays may result in sanctions by ANTT, as provided in the concession agreements. The federal government can review these investments and the payment of such grants. VLI's subsidiary, Ferrovia Norte Sul S.A. (FNS) has also been awarded a subconcession contract for commercial operation of a 720-kilometer segment of the FNS railroad in Brazil, which expires in 2037. In July 2022, MRS signed an amendment to the concession agreement providing for the early extension of its concession for another 30 years, until 2056. FCA concession expires in 2026 and may be renewed for 30 years at the federal government's discretion. Rail transportation prices can be negotiated directly with the users of such services, subject to a price cap set forth in the concession agreements and annually reviewed by ANTT for each of the concessionaires and for the different products transported. ANTT regulations also require concessionaires to give trackage rights to other railway operators, to make investments in the railway network, and to meet certain productivity and safety requirements, among other obligations.

**Brazilian port regulation.** Port operations in Brazil are subject to regulation and supervision by ANTAQ, the federal agency in charge of maritime transportation services, and by the Ministry of Ports and Airports through the National Secretary of Ports and Aquatic Transport (SNPTA), whose purpose is to formulate policies and guidelines. The agreements to operate our private terminals are valid until 2039 and may be renewed for equal periods, with the exception of the Leases for the Copper Terminal (Itaqui port, state of Maranhão) and the CPBS and for the Iron Ore Export Terminal at Itaguaí Port, state of Rio de Janeiro. The lease for the Copper Terminal expired in January 2023 and we are now operating under a Court decision which authorizes operations to continue until the contract is renewed or a new contract is in place. An administrative procedure is being carried out by SNPTA for the potential renewal of the contract for 20 years, yet to be concluded. CPBS's (Itaguaí Port, state of Rio de Janeiro) lease expires in 2026 and is currently under the process of being renewed for additional 25 years, at the discretion of the Federal Government.

# III. OPERATING AND FINANCIAL REVIEW AND PROSPECTS

# **OVERVIEW**

In 2023, we recorded net income from continuing operations of US\$8,105 million, compared to US\$16,810 million in 2022. Our Adjusted EBITDA from continuing operations decreased to US\$17,961 million in 2023 from US\$19,760 million in 2022, mainly due to the Iron Ore Solutions segment adjusted EBITDA, that decreased US\$1,316 million, mainly driven by 1.5% decrease in sales volume of iron ore fines.

#### **MAJOR FACTORS AFFECTING PRICES**

#### Iron ore and iron ore pellets

Iron ore prices are strongly affected by seaborne market supply and demand dynamics although structural changes on steel production can disturb the market fundamentals and iron ore price realization.

Iron ore fines, lumps and iron ore pellets are produced on a wide array of quality levels and physical characteristics. Price differences derive from various factors, such as the iron content, particle size, moisture content and the type and concentration of contaminants (such as phosphorus, alumina, silica and manganese) in the ore. Also, fines, lump ore and pellets typically command different prices.

Demand for our iron ore products depends on the global demand for steel, which in turn is strongly influenced by real estate, infrastructure construction, and global industrial production. China's demand has been the main driver of world demand and prices.

In 2023, the iron ore average price closed at US\$119.75/dmt (Platts IODEX 62% Fe iron ore prices), 0.3% lower than in 2022. During 2023, prices fluctuated following global economy, including shifts in market sentiment in China due to persistent rumors that mandatory steel production cuts would be enforced throughout the year, though production remained strong for most months. A tighter seaborne market, combined with a significant increase in steel exports from China and periods when the entire commodity market responded—either positively or negatively—to the expectations of economic stimulus from Chinese authorities, led to increased volatility. A drop in steel margins, which stayed at negative levels for most of the second half of the year, along with lower coal prices, resulted in a decline in high-grade premiums.

Excluding China, the effects of the war in Ukraine over their regional steel production, high energy prices, inflation, declining steel prices, supply chain issues and negative market sentiment have heavily affected steel demand in 2023, as result, steel production was cut drastically in the fourth quarter in view of a weak demand scenario, and what followed was a significant steel destocking. As result, total world crude steel production was 1,888 Mt in 2023, in line with 2022 as per World Steel Association, while steel production ex-China totaled 1,019 Mt in 2023, also in line when compared to 2022.

Steel production decreased in all major producing regions outside of China, with higher drops in the European Union, followed by South America, Japan and North America. In comparison to 2022, steel production decreased year-on-year: 7.7% in the Europe Union; 5.7% in South America; 1.9% in JKT (Japan, Korea and Taiwan), and 1.7% in North America. India positively contributed to mitigating production declines in these regions, growing by 11.8% compared to 2022.

In 2023, the automotive, machinery and equipment, and transportation sectors experienced strong demand in Europe, the United States, Japan, and Korea. However, investment in the construction sector decreased due to a decline in market confidence, which was influenced by rising interest rates and higher project costs.

The price differentials between high- and low-grade iron ores are a structural change that should continue to impact the market in the coming years. The transition towards a more efficient steel industry, with the enforcement of stricter

environmental policies in China and decarbonization pursuit in Europe, should support the demand for high quality ores that enable productivity and lower emission levels like pellets, briquettes and Carajás fines.

#### Nickel

Nickel is an exchange-traded metal, listed on the London Metals Exchange (LME) and, starting in 2015, on the Shanghai Futures Exchange (SHFE). Most nickel products are priced based on a discount or premium to the LME price, depending mainly on the nickel product's physical and technical characteristics. Liquidity improved in 2023 after several fundamental and technical factors impacted trading and reduced liquidity in 2022. In 2023, the LME announced a two-year change program to strengthen and enhance its markets and we expect liquidity to further normalize on the LME in 2024 as a result. The nickel market is strongly affected by stainless steel production, which represented 64% of global primary nickel consumption in 2023.

We have short-term fixed-volume contracts with customers for the majority of our expected annual nickel sales, which vary in term. These contracts provide stable demand for a significant portion of our annual production. In 2023, 93% of our refined nickel sales were made for non-stainless steel applications (alloy steels, high nickel alloys, plating and batteries), compared to the industry average for nickel producers of 36%, bringing more diversification and stability to our sales volumes. As a result of our focus on such higher-value segments, our average realized nickel prices for refined nickel have typically exceeded LME cash nickel prices.

Stainless steel is a significant driver of demand for nickel, particularly in China. In 2023, stainless steel production in China represented 42% of total primary nickel demand. Therefore, changes in Chinese stainless-steel production have a large impact on global nickel demand. In 2023, Chinese stainless-steel production increased 10% year-on-year compared to a decrease of 2% in 2022, due to melt shop capacity additions and the reopening of the China economy from pandemic lockdowns, albeit at a slower-than-expected pace. While stainless steel production is a major driver of global nickel demand, stainless steel producers can obtain nickel with a wide range of nickel content, including secondary nickel (scrap). The choice between primary and secondary nickel is largely based on their relative prices and availability. On average between 2019 and 2023, secondary nickel accounted for approximately 36% of total nickel used for stainless steel. Regional availability and consumption of secondary nickel varies. In China, due to low availability of scrap, the use of secondary nickel represented 21% of the total nickel used for stainless steel in 2023.

Historically, Chinese domestic production of nickel pig iron accounted for the majority of world nickel supply growth using unprocessed nickel ore from the Philippines and Indonesia. However, Chinese nickel pig iron production was adversely affected by export restriction of unprocessed ores from Indonesia, recommencing in 2020, allowing Indonesia to emerge as the largest producer of nickel pig iron. In 2023, approximately 12% of world primary nickel supply was produced as nickel pig iron in China. Approximately 39% of world primary nickel supply was produced as nickel pig iron in Indonesia, with much of it integrated directly to produce stainless steel. In 2023, production capability increases were seen in intermediate mixed hydroxide precipitate (MHP) and conversion of nickel pig iron into nickel matte for further conversion into battery suitable material as well as LME-deliverable Class I nickel. We expect that future growth will be focused on matte and MHP to feed the battery and Class I supply chains.

In addition, the high-value segment, which consists of both Upper Class and Lower Class I products, and excludes nickel used in batteries, is the second largest market, making up 21% of nickel demand in 2023. Global high-value demand increased by 4% year-on-year in 2023 led by growth in the non-ferrous alloys sector compared to an increase of 7% in 2022, as, while markets continued to recover from pandemic lows, a slower-than-expected recovery in China and broader macroeconomic factors hampered the economic recovery globally.

The battery segment is the third largest market, accounting for 15% of nickel demand in 2023. Global nickel demand in battery precursors increases by 9% year-over-year in 2023, led by increased sales of electric vehicles, compared to a 39% increase in 2022. The slower growth rate is due to a slower-than-expected economic recovery in China, the world's largest electric vehicle market, as well as the end of electric vehicle subsidies in the region.

The nickel market was in surplus in 2023 by approximately 325 kt. Global exchange inventories (LME and SHFE) increased 20 kt from December 30, 2022 to December 29, 2023, as the LME-deliverable Class I nickel market shifted into surplus. For 2024, it is expected that the market will remain in a surplus primarily due to supply of Class I nickel outpacing growth in the high-value market.

The battery segment is displaying significant upside demand as electric vehicle production continues to draw substantial investments. This trend is positively impacting the nickel price and our nickel premiums. Electric vehicle batteries that are commercially viable use nickel, and increasing the nickel content in these batteries leads to better energy density and longer range. Consequently, nickel demand is growing, especially with the anticipated rise in electric vehicle production and the trends towards larger battery sizes and higher nickel content in batteries to enhance performance.

#### Copper

Copper demand in recent years has been driven primarily by China, given the important role copper plays in construction in addition to electrical and consumer applications. Copper prices are determined on the basis of (i) prices of copper metal on terminal markets, such as the London Metal Exchange (LME), Shanghai Future Exchange (SHFE) and the Commodities Exchange (COMEX), and (ii) in the case of intermediate products, such as copper concentrate (which comprise most of our sales) and copper anode, treatment and refining charges negotiated with each customer.

Demand for refined copper increased 2.7% year-on-year in 2023, with China responsible for approximately 56% of worldwide consumption. For 2024, the market is expected to be relatively balanced on similar levels of growth in supply and demand.

#### **TAILINGS DAM COLLAPSE IN BRUMADINHO**

#### Tailings Dam Collapse in Brumadinho

The Brumadinho dam collapse key impacts on our financial performance and operational results for the year ended December 31, 2023 are summarized below:

**Impact on our income statement.** The impact of the dam collapse in our income statement in 2023 was US\$930 million compared to US\$1,079 million in 2022, including US\$499 million compared to US\$626 million in 2022 in expenses, related to tailings management, communication, humanitarian assistance, payroll, legal services, water supply, among other items and US\$200 million compared to US\$303 million in 2022 in addition to the provisions for tailing containment, geotechnical safety and environmental reparation.

**Impact on our balance sheet.** The total amount of provisions recognized in our balance sheet as of December 31, 2023, in connection with Brumadinho dam collapse, including provisions for remediation and reparation obligations under the Judicial Settlement for Integral Reparation, individual indemnification and other commitments was US\$3,060 million compared to US\$3,312 million in 2022.

#### Dam de-characterization

As a result of regulations approved by the Brazilian national mining agency (*Agência Nacional de Mineiração* – ANM), we are required to de-characterize all tailings dams and dikes built under the upstream method located in Brazil.

These structures are at various maturity stages, some of them still in the conceptual engineering phase. Estimating expenditures for these projects involves significant uncertainty in determining the total cost, in line with best market practices. The main impacts on our consolidated financial statements are summarized below.

**Impact on our income statement.** As of December 31, 2023, we recorded a total amount of US\$153 million, compared to US\$72 million for the same period in the previous year, due to revised estimates for dam de-characterization.

**Impact on our balance sheet.** Total amount of provisions recognized in our balance sheet as of December 31, 2023 in relation to the de-characterization of dams was US\$3,451 million compared to US\$3,299 million in 2022.

**Operational stoppages.** We have suspended some operations due to judicial decisions or technical analysis performed by us on our upstream dam structures located in Brazil. We recorded losses in relation to the operational stoppage and idle capacity of the Iron Ore Solutions segment in the amounts of US\$218 million for the year ended December 31, 2023, compared to US\$269 million on December 31, 2022. We are working on legal and technical measures to resume all operations at full capacity.

# **FUNDAÇÃO RENOVA AND SAMARCO FUNDING**

We own a 50% interest in Samarco and account for it under the equity method. Under Fundação Renova's bylaws and the Framework Agreement among Samarco, its shareholders and certain other public authorities, Fundação Renova must be funded by Samarco, but to the extent that Samarco is unable to fund, Vale and BHP Brasil must ratably bear the funding requirements.

To implement the projects approved under the Framework Agreement, Samarco will be required to provide funding to Fundação Renova based on the amounts required for such projects on a yearly basis. Fundação Renova must be funded by Samarco, but to the extent that Samarco is unable to fund, Vale and BHP Brasil must ratably bear the funding requirements under the Framework Agreement.

Additionally, Fundação Renova must allocate a minimum annual amount of US\$45 million over 15 years (from 2016) to the implementation of compensation programs. Under the Framework Agreement, Fundação Renova must spend an additional amount of at least US\$90 million on sewage collection and treatment and solid waste disposal.

In September 2023, the judicial reorganization plan (JR Plan) was approved as part of Samarco judicial reorganization, setting the parameters for debt restructuring. The JR Plan includes a cap of US\$1 billion for funding of reparation and compensation programs from 2024 to 2030, with additional contributions anticipated beyond that period based on Samarco's projected cash flow generation.

Below is a summary of the impact of the collapse of Samarco's dam, which occurred in November 2015, in our consolidated financial statements:

- The carrying value for our investment in Samarco was reduced to zero in 2015.
- The amount of provisions related to Samarco as of December 31, 2023 is US\$4,427 million, US\$1,106 million higher than in 2022, mainly due to an addition to the provision in the amount of US\$1,200 million, reflecting the change in our assessment of potential outflows in connection with reparation and compensation obligations relating to the Samarco dam failure. Our reassessment considered the available information, including the progress of negotiations to reach a final settlement of obligations under the Framework Agreement, other claims related to the Samarco dam failure, and Samarco's ability to fund any future outflows. This provision represents the present value of our best estimate of the amounts we may incur to comply with our obligations under the Framework Agreement, considering our 50% stake in Samarco. At each reporting period, we reassess the key assumptions used by Samarco in the preparation of its projected future cash flows and adjust the provision, as necessary. For more information on the legal proceedings resulting from the collapse of Samarco's tailings dam, related settlement agreements and the creation of Fundação Renova, see Additional Information—Legal Proceedings—Legal Proceedings Related to the Collapse of Samarco's Tailings Dam and note 26 to our consolidated financial statements.
- In 2023, we contributed US\$553 million to Fundação Renova and Samarco, compared to US\$338 million in 2022, to be used in the reparation programs in accordance with the Framework Agreement and to support the Samarco in the fulfillment of obligations under the JR Plan which were deducted from the provision. For more information see *Information on the Company—Lines of Business—Other Investments—Samarco Mineração S.A.*

Prior to the JR Plan, we made contributions directly to the Fundação Renova on behalf of Samarco and deducted these contributions from our income tax calculations in accordance with Brazilian tax legislation. The JR Plan establishes limits for Samarco's payments towards remediation obligations based on its cash flow generation. Any additional cash demands from the Fundação Renova or related to other remediation obligations exceeding these limits will be covered by the shareholders, us and BHP Billiton, in proportion to our respective shareholdings, either directly to the Fundação Renova or through capital contributions to Samarco. Due to the change in the funding mechanism for Renova, we will no longer be able to deduct future payments from our income tax calculations, as they are not tax-deductible in Brazil. As a result, the deferred income tax asset over the provision of US\$1,078 million was fully reversed. Additionally, the JR Plan does not require the capitalization of expenses totaling US\$703 million that were incurred in the past, so there is no change in the tax treatment previously adopted.

From the creation of Fundação Renova in 2016 until December 31, 2023, R\$34,760 million were disbursed across 42 reparatory and compensatory programs, with contributions made by Samarco, BHP Brasil and us in the Mariana reparation.

#### **EFFECT OF CURRENCY EXCHANGE VARIATION**

Our results are affected in several ways by changes in the value of the Brazilian *real* which is the currency of the primary economic environment in which we operate. Year-end exchange rate variations impact our financial results, while the average exchange rate impacts our operational performance.

In 2023, the Brazilian *real* appreciated 7.2% against the U.S. dollar, from an exchange rate of R\$5.2177 to US\$1.00 on December 31, 2022 to R\$4.8413 to US\$1.00 on December 31, 2023. The most important effects were non-cash gains, as described below.

We had *real* denominated debt of US\$464 million as of December 31, 2023, compared to US\$513 million in 2022, excluding accrued charges. Since most of our revenues are in U.S. dollars, we used swaps and forward transactions to convert part of our debt service and other liabilities from Brazilian *reais* to U.S. dollars. Changes in the value of the U.S. dollar against the Brazilian *real* result in fair value variation on these derivatives, affecting our financial results.

We had a gain on foreign exchange and interest rate risk on our derivatives of US\$900 million compared to a gain of US\$1,130 million in 2022 mainly due to appreciation of the Brazilian real against the U.S. dollar in 2022. For more information on our use of derivatives, see *Overview—Risk Management—Financial Risks*.

In 2023, the annual average exchange rate for Brazilian *reais* against the U.S. dollar appreciated by 3.3%, from an average exchange rate of R\$5.1655 to US\$1.00 in 2022 to R\$4.9954 to US\$1.00 in 2023. This had a negative impact on our operational result and cash flows. The most important effect is described below:

Most of our revenues are denominated in U.S. dollars, while our cost of goods sold are denominated in various currencies, including the U.S. dollar (45.8% in 2023), the Brazilian *real* (47.6% in 2023), the Canadian dollar (6.4% in 2023) and other currencies (0.2% in 2023). As a result, the appreciation of the Brazilian *real* and other currencies against the U.S. dollar increased our costs and expenses by US\$214 million, compared to an increase of US\$260 million in 2022 due to appreciation of the Brazilian *real* against the US\$ in 2022.

In 2023, we did not recognize any gains due to the reclassification of cumulative translation adjustments to the income statement, compared to a gain of US\$1,608 million in 2022, due to the capital reduction we approved in Vale International, which was characterized as a partial disposal following our accounting policy for transactions of this nature.

# RECONCILIATION OF ADJUSTED EBITDA

Adjusted EBITDA is a non-GAAP measure, which is calculated based on the operating income or loss and adding dividends received and interest from associates and joint ventures, and excluding (i) depreciation, depletion and amortization and (ii) impairment reversal (impairment) and results of disposal of non-current assets. Our management uses Adjusted EBITDA as an additional measure of our consolidated performance.

The table below shows a reconciliation of our consolidated Adjusted EBITDA with our consolidated net income for the years indicated.

	Year ended Decembe	er 31,
	2023	2022
	(US\$ million)	
Net Income from continuing operations attributable to Vale's shareholders	7,983	16,728
Net Income attributable to noncontrolling interests	122	82
Net Income from continuing operations	8,105	16,810
Depreciation, depletion and amortization	3,070	3,171
Income taxes	3,046	2,971
Financial results, net	1,946	(2,268)
Equity results and other results in associates and joint ventures	1,108	(305)
Dividends received and interest from associates and joint ventures	204	154
Impairment and disposals (impairment reversal) of non-current assets	482	(773)
Adjusted EBITDA from continuing operations	17,961	19,760
Adjusted EBITDA from discontinued operations (coal)	-	171
Adjusted EBITDA	17,961	19,931

# RESULTS OF OPERATIONS

For commentary on our results of operations for the year 2022 compared with 2021, please see pages 122-129 of our Form 20-F for the year ended December 31, 2022.

#### Consolidated income statement data:

	For the year end	led December 31,	
Continuing operations	2023	2022	% change
	(US\$ r	nillion)	
Net operating revenue	41,784	43,839	(4.7)
Cost of goods sold and services rendered	(24,089)	(24,028)	0.3
Gross profit	17,695	19,811	(10.7)
Operating expenses			
Selling and administrative	(553)	(515)	7.4
Research and development	(723)	(660)	9.5
Pre-operating and operational stoppage	(450)	(479)	(6.1)
Other operating expenses, net	(1,498)	(1,722)	(13.0)
Impairment reversal (impairment) and results on disposal of non-current assets, net	(266)	773	(134.4)
Operating income	14,205	17,208	(17.5)
Financial income	432	520	(16.9)
Financial expenses	(1,459)	(1,179)	23.7
Other financial items, net	(919)	2,927	(131.4)
Equity results and other results in associates and joint ventures	(1,108)	305	(463.3)
Income before income taxes	11,151	19,781	(43.6)
Income taxes	(3,046)	(2,971)	2.5
Net income from continuing operations	8,105	16,810	(51.8)
Net income attributable to noncontrolling interests	122	82	48.8
Net income from continuing operations attributable to Vale's shareholders	7,983	16,728	(52.3)
Net income (loss) from discontinued operations	-	2,060	(100)
Loss attributable to noncontrolling interests	-	-	-
Net income (loss) from discontinued operations attributable to Vale's shareholders	-	2,060	(100)
Net income	8,105	18,870	(57.0)
Net income attributable to noncontrolling interests	122	82	48.8
Net income attributable to Vale's shareholders	7,983	18,788	(57.5)

#### CONSOLIDATED REVENUES

In 2023, our net operating revenues from continuing operations decreased by US\$2,055 million or 4.7% to US\$41,784 million, from US\$43,839 million in 2022, mainly due to (i) decrease of the average realized prices for both our Iron Ore Solutions and Energy Transition Metals, with an aggregate impact of US\$1,264 million and (ii) reduction of sale volumes for nickel and iron ore fines of 7.2% and 1.5%. For more information on our average realized prices and sale volumes, see below —Results of Operations by Segment.

Our revenue depends, among other factors, on the volume of production at our facilities and the prices for our products. For more information on our production, see *Information on the Company—Lines of Business*. Increases in the capacity of our facilities resulting from our capital expenditure program have an important effect on our performance. Our production is also affected by acquisitions and dispositions.

The following table summarizes, for each of the years indicated, the distribution of our net operating revenues based on the geographical location of our customers.

	Net operating revenues by destination				
	202	23	202	2	
	(US\$ million)	(% of total)	(US\$ million)	(% of total)	
Asia					
China <sup>(1)</sup>	22,210	53.2	22,824	52.1	
Japan	3,219	7.7	3,535	8.1	
South Korea	1,365	3.3	1,311	3.0	
Other	1,310	3.1	1,187	2.7	
Asia – total	28,104	67.3	28,857	65.8	
Europe					
Germany	1,351	3.2	1,521	3.5	
England	256	0.6	204	0.5	
Italy	509	1.2	708	1.6	
France	438	1.0	454	1.0	
Other	2,474	5.9	2,470	5.6	
Europe – total	5,028	12.0	5,357	12.2	
South and Central America					
Brazil	3,755	9.0	4,137	9.4	
Other	442	1.1	603	1.4	
South and Central America - total	4,197	10.0	4,740	10.8	
Rest of the world	2,377	5.7	2,646	6.0	
North America					
Canada	455	1.1	596	1.4	
United States	1,623	3.9	1,643	3.7	
North America - total	2,078	5.0	2,239	5.1	
Total	41,784	100	43,839	100	

 $<sup>^{(1)}</sup>$  Corresponds to 97.2% for China Mainland and 2.8% for Taiwan

#### **CONSOLIDATED OPERATING COSTS AND EXPENSES**

Our cost of goods sold and services rendered from continuing operations totaled US\$24,089 million in 2023, in line with US\$24,028 million in 2022.

Our research and development expenses totaled US\$723 million in 2023, a 9.5% increase from US\$660 million recorded in 2022, mainly due to drilling projects, geology and mineral exploration in all segments.

Our pre-operating and operational stoppage expenses totaled US\$450 million in 2023, a 6.1% decrease from the US\$479 million recorded in 2022, mainly due to lower operational stoppage and idle capacity for the Iron Ore Solutions operations.

Our other operating expenses, net, totaled US\$1,498 million in 2023, a 13.0% decrease from US\$1,722 million recorded in 2022, mostly due to lower expenses with obligations for dam de-characterization and Brumadinho that totaled US\$930 million in 2023 compared to US\$1,079 million in 2022.

#### **RESULTS OF OPERATIONS BY SEGMENT**

#### Net operating revenue by segment

The following table summarizes our net operating revenues by-product for the years indicated.

	Year ended December 31,			
	2023	2022	% change	
	(US\$ r	million, except %)		
Iron Ore Solutions				
Iron ore	27,760	28,188	(1.5)	
Iron ore pellets	5,803	6,256	(7.2)	
Other ferrous products and services	516	472	9.3	
Iron Ore Solutions - total	34,079	34,916	(2.4)	
Energy Transition Metals				
Nickel and other products <sup>(1)</sup>	5,193	6,619	(21.5)	
Copper concentrate <sup>(2)</sup>	2,376	1,779	33.6	
Energy Transition Metals - total	7,569	8,398	(9.9)	
Other products and services	136	525	(74.1)	
Total from continuing operations	41.784	43.839	(4.7)	

<sup>(1)</sup> Includes nickel co-products (copper) and by-products (precious metals, cobalt and others).

<sup>(2)</sup> Does not include copper produced in our nickel operations.

#### Sales volumes

The following table sets forth our principal products and the total volumes sold of each product in each of the years indicated:

Year ended December 31,				
	2023	2022	% change	
	(thousand m	etric tons, except %)		
Iron Ore Solutions				
Iron ore fines	256,789	260,663	(1.5)	
Iron ore pellets	35,840	33,164	8.1	
ROM (run of mine)	8,290	8,216	0.9	
Energy Transition Metals				
Nickel	168	181	(7.2)	
Copper	234	166	41.0	
Copper as nickel co-product	74	78	(5.1)	
PGMs (000' oz.) <sup>(1)</sup>	263	215	22.3	
Gold (000' oz.) <sup>(1)</sup>	388	277	40.1	
Silver (000' oz.) (1)	1,800	1,611	11.7	
Cobalt (metric tons) (1)	2,172	2,361	(8.0)	

<sup>(1)</sup> By-product contained in our nickel and copper concentrates.

## Average realized prices

The following table sets forth our average realized prices for our principal products for each of the years indicated. We determine average realized prices based on our net operating revenues, which consist of the price charged to customers, excluding certain items that we deduct in arriving at net operating revenues, mainly value-added tax.

	Year ended December	r 31,	
	2023	2022	% change
	(US\$ per	metric ton, except %)	
Iron Ore Solutions			
Iron ore	108	108	0.0
Iron ore pellets	162	188	(13.8)
Energy Transition Metals			
Nickel	21,830	23,670	(7.8)
Copper	7,960	8,052	(1.1)
Copper as nickel by- product	7,720	7,459	3.5
Gold (US\$/oz)	1,996	1,785	11.8
Silver (US\$/oz)	23	21	9.5
Cobalt	34	59	(42.4)

#### Cost of goods sold by segment (excluding depreciation, depletion and amortization)

The following table presents, for each year indicated, our cost of goods sold and services rendered (excluding depreciation, depletion and amortization) by segment and the percentage change from year to year.

	Year ended December 31,			
	2023	2022	% change	
	(US\$	million, except %)		
Iron Ore Solutions				
Iron ore	12,357	11,929	3.6	
Iron ore pellets	2,759	2,682	2.9	
Other ferrous products and services	335	335	0.0	
Iron Ore Solutions – total	15,451	14,946	3.4	
Energy Transition Metals				
Nickel and other products <sup>(1)</sup>	4,169	4,541	(8.2)	
Copper <sup>(2)</sup>	1,357	1,049	29.4	
Energy Transition Metals – total	5,526	5,590	(1.1)	
Others	196	443	(55.8)	
Total of continuing operations (excluding depreciation, depletion and amortization)	21,173	20,979	0.9	
Depreciation, depletion and amortization	2,916	3,049	(4.4)	
Total of continuing operations (including depreciation, depletion and amortization)	24,089	24,028	0.3	

<sup>(1)</sup> Includes nickel co-products (copper) and by-products (precious metals, cobalt and others).

#### Expenses by segment (excluding depreciation, depletion and amortization)

The following table summarizes, for each year indicated, our expenses (consisting of selling, general and administrative, research and evaluation, pre-operating, stoppage and other expenses, net of other revenues) by operating segment (excluding depreciation, depletion and amortization) and the percentage change from year to year.

	Year ended December 31,		
_	2023	2022	% change
	(1	JS\$ million, except %)	
Iron Ore Solutions			
Iron ore	536	604	(11.3)
Iron ore pellets	35	26	34.6
Other ferrous products and services	64	17	276.5
Iron Ore Solutions – total	635	647	(1.9)
Energy Transition Metals			
Nickel and other products <sup>(1)</sup>	188	154	22.1
Copper <sup>(2)</sup>	120	161	(25.5)
Energy Transition Metals -total	308	315	(2.2)
Others	2,127	2,292	(7.2)
Total from continuing operations (excluding	3,070	3,254	(5.7)
depreciation, depletion and amortization)	154	122	26.2
Depreciation, depletion and amortization	154	122	26.2
Total from continuing operations (including depreciation, depletion and amortization)	3,224	3,376	(4.5)

<sup>(1)</sup> Includes nickel co-products (copper) and by-products (precious metals, cobalt and others).

<sup>&</sup>lt;sup>(2)</sup> Does not include copper produced in our nickel operations.

<sup>&</sup>lt;sup>(2)</sup> Does not include copper produced in our nickel operations.

#### Adjusted EBITDA by segment

Adjusted EBITDA is the measure used by our management to assess the contribution of each segment to our performance and to support decision-making in allocating resources. Adjusted EBITDA for each segment is calculated using the operating income or loss from continuing operations based on the operating income or loss (i) increased by dividends received and interest from associates and joint ventures; excluding (ii) depreciation, depletion, and amortization; and (iii) impairment reversal (impairment) and results on disposal of non-current assets.

The following table summarizes our Adjusted EBITDA for each of our segments.

	Year ended December 31,			
	2023	2022	% change	
	Adjusted EBITDA	Adjusted EBITDA		
	(US\$ million,	except %)		
Iron Ore Solutions				
Iron ore	14,888	15,670	(5.0)	
Iron ore pellets	3,122	3,653	(14.5)	
Other ferrous products and services	117	120	(2.5)	
Iron Ore Solutions – total	18,127	19,443	(6.8)	
Energy Transition Metals				
Nickel and other products <sup>(1)</sup>	851	1,924	(55.8)	
Copper <sup>(2)</sup>	1,100	569	93.3	
Energy Transition Metals - total	1,951	2,493	(21.7)	
Other <sup>(3)</sup>	(2,117)	(2,176)	(2.7)	
Adjusted EBITDA from continuing operations	17,961	19,760	(9.1)	
Adjusted EBITDA from discontinued		171	(100)	
operations (Coal)	-	171	(100)	
Adjusted EBITDA	17,961	19,931	(9.9)	

<sup>(1)</sup> Includes nickel co-products (copper) and by-products (precious metals, cobalt and others).

We discuss below, for each segment, the changes in our net operating revenues, cost of goods sold and services rendered (excluding depreciation, depletion and amortization), expenses (excluding depreciation, depletion and amortization and excluding impairment charges) and Adjusted EBITDA. The expenses incurred in connection with remediation, indemnification and donations in respect of the collapse of the Brumadinho dam are not directly related to our operating activities and are therefore not allocated to any operating segment.

#### **Iron Ore Solutions**

Net operating revenues from sales of Iron Ore Solutions. Total of US\$34,079 million in 2023, a 2.4% decrease from US\$34,916 million in 2022, mainly reflecting (i) lower average realized prices of Iron Ore Solutions with an impact of US\$930 million, reflecting the decrease in premiums and (ii) reduction of sales volume for iron ore fines by 1.5%. For more information see *Operating and Financial Review—Overview—Major Factor Affecting the Price—Iron ore and Iron Ore Pellets*.

**Adjusted EBITDA from Iron Ore Solutions.** Total of US\$18,127 million in 2023, a decrease of US\$1,316 million or 6.8%, compared to our Adjusted EBITDA of US\$19,443 million in 2022. This decrease mainly reflects (i) lower average realized prices of Iron Ore Solutions with an impact of US\$930 million, reflecting the decrease in premiums and (ii) higher third-party purchases of US\$316 million.

 $<sup>\</sup>ensuremath{^{(2)}}$  Does not include copper produced in our nickel operations.

<sup>(3)</sup> Includes sales and expenses of other products, services, research and development, investments in joint ventures and associates of other business and unallocated corporate expenses.

Cost of goods sold and services rendered from Iron Ore Solutions, (excluding depreciation, depletion and amortization), increased by 3.4% in 2023 to US\$15,451 million in 2023 compared to US\$14,946 million in 2022. This increase primarily reflects (i) higher third-party purchases of US\$316 million, (ii) higher maintenance and services of US\$444 million, partially offset by lower prices for bunker ship fuel with an impact of US\$430 million.

Net expenses from Iron Ore Solutions, total of US\$635 million in 2023, in line with the US\$647 million recorded in 2022.

#### **Energy Transition Metals**

**Net operating revenues from sales of Energy Transition Metals.** Total of US\$7,569 million in 2023, a 9.9% decrease from US\$8,398 million in 2022, mainly reflecting (i) decrease of the average realized prices, with an impact of US\$456 million; and (ii) reduction of sale volumes for nickel of 7.1% with an impact of US\$306 million.

**Adjusted EBITDA from Energy Transition Metals.** Total of US\$1,951 million in 2023, a decrease of US\$542 million or 21.7% compared to our Adjusted EBITDA of US\$2,493 million in 2022. This decrease primarily reflects lower net operating revenues from sales associated to (i) average realized prices decrease; and (ii) the reduction in sale volumes for nickel.

Cost of goods sold from Energy Transition Metals, (excluding depreciation, depletion and amortization), decreased by US\$64 million or 1.1% to US\$5,526 million in 2023, compared to US\$5,590 million in 2022. This decrease primarily reflects lower acquisition of finished products.

Net expenses from Energy Transition Metals, total of US\$308 million in 2023, in line, with US\$315 million recorded in 2022.

# **FINANCIAL RESULTS, NET**

The following table details our financial results, net, for the years indicated.

	Year ended December 31,		
	2023	2022	Change %
	(US\$ million, ex	cept %)	
Financial income <sup>(1)</sup>	432	520	(16.9)
Financial expenses <sup>(2)</sup>	(1,459)	(1,179)	23.7
Foreign exchange and indexation gains (losses), net	(1,643)	(975)	68.5
Participative shareholders' debentures	(179)	659	(127.2)
Financial guarantees	-	481	(100.0)
Derivative financial instruments, net	903	1,154	(21.8)
Reclassification of cumulative translation adjustments to		1.600	(100.0)
the income statement	-	1,608	(100.0)
Financial results, net	(1,946)	2,268	(185.8)

<sup>(1)</sup> Includes short-term investments and other financial income (see note 6 to our consolidated financial statements).

In 2023, our financial results, net, was a loss of US\$1,946 million compared to an income of US\$2,268 million in 2022. The most relevant impacts were as follows:

**Reclassification of cumulative translation adjustments to the income statement.** In 2022, we recognized gains of US\$1,608 million. The effect recorded in 2022 refers mainly to the reclassification of the cumulative translation adjustments arising from a capital reduction of Vale International SA (VISA), which resulted in a gain of US\$1,543 million (see note 15 to our consolidated financial statements).

<sup>(2)</sup> Includes loans and borrowings gross interest, capitalized loans and borrowing costs, expenses of REFIS, interest on lease liabilities and others financial expenses (see note 6 to our consolidated financial statements).

**Financial income.** Lower income from short-term investments of US\$432 million in 2023, compared to US\$520 million in 2022, due to the lower invested cash throughout 2023.

**Liabilities related to Brumadinho's and dam decommissioning.** Present value adjustments of US\$562 million and US\$107 million, respectively in 2023 and 2022.

**Financial guarantees.** In March 2023, we completed the sale of our interest in CSP and derecognized the financial guarantee we had provided to CSP. In 2022, the credit risk rating of the associates improved as a result of the decrease in the probability of default on the guaranteed debts, resulting in a gain in the amount of US\$481 million.

**Participative shareholders' debentures.** In 2023, the impact on our result related our participative shareholders' debentures represented a loss of US\$179 million, compared to a gain of US\$659 million in 2022. This variation of US\$838 million was mainly due to the variation of the fair value of the participative shareholders debentures, arising from a decrease in the average value of this instrument in the secondary market.

# **EQUITY RESULTS AND OTHER RESULTS IN ASSOCIATES AND JOINT VENTURES**

In 2023, the equity results and other results in associates and joint ventures totaled a loss of US\$1,108 million compared to a gain of US\$305 million in 2022, representing a negative impact of US\$1,413 million, mainly caused by additional provision reflecting a revision in our estimates related to the reparation and compensation in respect of the Samarco dam collapse.

#### **INCOME TAXES**

In 2023, we recorded an income tax net expense of US\$3,046 million, compared to US\$2,971 million in 2022. Our effective tax rate differed from our statutory tax rate of 34%, principally due to the reversal of income tax in the amount of US\$1,078 million, related to Fundação Renova, and income tax incentives from our iron ore, copper and nickel operations in the North and Northeast regions of Brazil with an impact of US\$1,071 million, resulting in an effective tax rate of 27.3%. The reconciliation from statutory tax rate to our effective tax rate is presented in note 8 to our consolidated financial statements.

#### **NET INCOME AND LOSSES FROM CONTINUING OPERATIONS**

For the reasons discussed above, our net income from continuing operations in 2023 was US\$8,105 million, compared to US\$16,810 million in 2022.

# **INCOME FROM DISCONTINUED OPERATIONS**

In 2023, we did not have a gain or loss from discontinued operations attributable to our shareholders of compared to a gain of US\$2,060 million in 2022. For more information on our discontinued operations, see note 16 to our consolidated financial statements.

# LIQUIDITY AND CAPITAL RESOURCES

Our principal funding requirements are for capital expenditures, dividends payments, share buybacks, debt service, tax payments, dam de-characterization and satisfaction of our obligations relating to the remediation and compensation of damages in connection with the Brumadinho dam collapse and any contribution we may be required to make to Fundação Renova, pursuant to the Framework Agreement. We expect to meet these requirements, in line with our historical practice, by using cash generated from operating activities and financing activities.

Our investment guidance for capital expenditures in 2024 and thereafter is approximately US\$6.5 billion. A principal amount of US\$657 million of our debt matures in 2024. We expect to incur a total amount of US\$2,397 million relating to the remediation and compensation in connection with the Brumadinho dam collapse, de-characterization of dams and contributions to Fundação Renova in 2024 and after 2024 our aggregate expected expenses with provision is US\$9,995 million. We have an aggregate principal amount of US\$2,723 million debt maturing between 2025 and 2027, and US\$8,924 million maturing after 2027. We expect that our existing cash and cash equivalents and our operating cash flows will be sufficient to satisfy our obligations due in 2024 and thereafter. We are constantly evaluating opportunities for additional cash generation. Finally, we are committed to continue the reduction in our costs and expenses, maintain our debt leverage and discipline in capital allocation.

#### **SOURCES OF FUNDS**

Our principal sources of funds are our operating cash flow and financing activities. The amount of operating cash flow is strongly affected by global prices for our products. In 2023, net cash flow generated by operating activities amounted to US\$13,165 million, compared to US\$11,485 million in 2022 due to (i) reduced income tax payment in 2023 (US\$1,890 million in 2023, compared to US\$4,637 million in 2022), in line with the reduction in net profit and (ii) US\$567 million of cash received in the settlement of derivatives in 2023, compared to cash paid in the amount of US\$83 million in 2022 in the settlement of derivatives. As of December 31, 2023, our cash, cash equivalents and short-term investments totaled US\$3,660 million compared to US\$4,797 million in 2022.

In 2023, we borrowed US\$1,950 million, compared to US\$1,275 million in 2022, including US\$450 million in export financing agreements with commercial banks and US\$1,500 million through the issuance of bonds in the international capital markets. In addition, we amended certain existing credit agreements in the total amount of US\$2,095 million to replace Libor with SOFR and for a portion of those also to extend the maturity.

# **USES OF FUNDS**

#### **Reparation Obligations**

In 2023, we used a total amount of cash of US\$1,829 million, compared to US\$1,719 million in 2022, in matters related to the collapse of our dam in Brumadinho, of which US\$1,004 million, compared to US\$904 million in 2022 in connection with obligations assumed under settlement agreements, US\$326 million, compared to US\$189 million in 2022 in individual indemnification and other commitments and US\$499 million, compared to US\$626 million in 2022, was in relation to tailings management, communication, humanitarian assistance, payroll, legal services, water supply, among others. In 2023, we also used a total amount of cash of US\$458 million in matters related to the de-characterization of dams, compared to US\$349 million in 2022.

In 2023, we also used a total amount of cash of US\$553 million in matters related to the collapse of Samarco's dam, which has been mainly contributed to Fundação Renova to be used in the reparation programs in accordance with the Framework Agreement.

#### **Capital expenditures**

Our capital expenditures in 2023 amounted to US\$5.9 billion, compared to US\$5.4 billion in 2022, including US\$4.3 billion dedicated to sustaining our existing operations and US\$1.7 billion for project execution (construction in progress), compared to US\$3.9 billion and US\$1.6 billion, respectively, in 2022.

Our investment guidance for capital expenditures in 2024 is approximately US\$6.5 billion, to sustain our production, support our low-carbon agenda initiatives, and seize accretive growth opportunities.

The following table sets forth total expenditures in 2023 for our main investment projects and expenditures budgeted for those projects in 2024, together with estimated total expenditures for each project and the actual or estimated start-up date of each project as of December 31, 2023.

			Executed	CAPEX	Expected	CAPEX
Business area	Main projects <sup>(1)</sup>	Actual or Estimated start-up	2023 <sup>(2)</sup>	Total executed <sup>(3)</sup> (US\$ mi	2024 <sup>(4)</sup>	Total expected <sup>(5)</sup>
Iron Ore Solutions	Gelado	2H22	50	391	37	428
Iron Ore Solutions	Briquetting Tubarão	1H24	133	240	27	256
Iron Ore Solutions	Northern System 240 Mt Program <sup>(6)</sup>	2H24	119	643	87	772
Iron Ore Solutions	Capanema Maximization	2H25	251	392	176	913
Iron Ore Solutions	Serra Sul +20 Program	2H25	437	915	460	1,548
Energy and Decarbonization	Sol do Cerrado	2H23	71	564	27	591
Energy Transition Metals: Copper	Salobo III	1H23	120	1,077	23	1,128
Energy Transition Metals: Nickel	VBME	2H24 <sup>(7)</sup>	435	2,466	224	2,940 <sup>(8)</sup>
Energy Transition Metals: Nickel	Onça Puma 2 <sup>nd</sup> furnace	1H25	85	100	194	555

<sup>(1)</sup> Projects approved by our Board of Directors.

#### Distributions and share buyback

Distributions. In 2023, we paid dividends and interest on shareholders' equity in the total amount of US\$5,554 million, of which US\$3,744 million was based on the anticipation of the income for the year ended December 31, 2023. On

 $<sup>^{(2)}</sup>$  Executed capital expenditures comprise the sum of cash outflows.

<sup>(3)</sup> Total executed CAPEX through December 31, 2023, including capital expenditures in prior periods.

<sup>(4)</sup> Figure presented corresponds to the investment guidance for capital expenditures in 2024 of approximately US\$6.5 billion.

<sup>(5)</sup> Estimated total capital expenditure cost for each project, including capital expenditures in prior periods. Total expected CAPEX includes expenses, in line with the budget approved by our Board of Directors, while these expenses are not included in the expected CAPEX for the year or in the total executed

<sup>(6)</sup> The number presented includes the Northern System 240 Mt project, 240 Mtpa Porto, 240 Mtpa Ferrovia and +10 Mtpa.

<sup>(7)</sup> In the second quarter of 2021, we started ore production from the Reid Brook deposit, the first of two underground mines to be developed in the project. Eastern Deeps, the second deposit, has started to extract development ore from the deposit and is expected to reach main production in the

<sup>(8)</sup> Total expected CAPEX was revised in February 2024, from previous US\$ 2,690 million, mainly due to required changes to mine design.

February 22, 2024, the Board of Directors approved a dividend payment of US\$2,364 million, which was paid on March 19, 2024.

**Share buyback.** In 2023, we repurchased 184,697,102 shares at an average price of US\$14.70 per share, including 89,558,750 through wholly owned subsidiaries and 95,138,352 directly by Vale S.A. The total amount acquired was US\$2,714 million, of which US\$1,314 million were acquired through wholly owned subsidiaries and US\$1,400 million by Vale S.A.

#### Tax payments

We paid US\$1,487 million in income tax in 2023, excluding the payments in connection with REFIS tax settlement, compared to US\$4,274 million in income tax in 2022. In 2023, we paid a total of US\$403 million, in connection with the REFIS, compared to US\$363 million in the same period in 2022.

#### **Liability Management**

In 2023, we repaid US\$500 million under our financing agreements through a cash repurchase of certain debt securities consummated in June 2023.

#### **DEBT**

We monitor our net debt with the objective of ensuring the continuity of our business in the long term.

	December 31,	
	2023	2022
	(US\$ million)	
Loans and borrowings	12,471	11,181
Leases	1,452	1,531
Gross debt	13,923	12,712
(-) Cash and cash equivalents	3,609	4,736
(-) Short term investments	51	61
(-) Net cash PTVI	703	-
Net debt	9,560	7,915

As of December 31, 2023, our total outstanding debt was US\$12,471 million, including US\$12,304 million of principal and US\$167 million of accrued interest, compared to US\$11,181 million as of December 31, 2022.

As of December 31, 2023, we had loans and borrowings amounting to US\$910 million secured by fixed assets and the weighted average of the remaining term of our debt was 7.9 years, compared to 8.7 years in 2022.

As of December 31, 2023, our current loans and borrowings was US\$824 million compared to US\$307 million in 2022, including accrued interest.

Our major categories of long-term indebtedness are described below. The principal amounts shown below, excluding accrued interest.

U.S. dollar-denominated fixed rate notes as of December 31, 2023 was US\$7,157 million compared to US\$6,157 million as of December 31, 2022. We have issued in public offerings several series of fixed rate debt securities, directly by Vale and through our wholly owned finance subsidiary Vale Overseas Limited (debt securities guaranteed by Vale) totaling US\$6,878 million, compared to US\$5,878 million in 2022. Our subsidiary Vale Canada has outstanding fixed rate note in the amount of US\$279 million as of December 31, 2023, compared to US\$279 million as of December 31, 2022.

- U.S. dollar-denominated loans and borrowings as of December 31, 2023 was US\$4,445 million compared to US\$4,266 million as of December 31, 2022. This category includes export financing lines, loans from export credit agencies, and loans from commercial banks and multilateral organizations.
- Other debt as of December 31, 2023 was US\$702 million compared to US\$609 million as of December 31, 2022. We have outstanding debt, principally owed to BNDES, Brazilian commercial banks and holders of infrastructure debentures, denominated in Brazilian *reais* and other currencies.

As of December 31, 2023, we had two revolving credit facilities with syndicates of international banks, with maturities in 2024 and 2026. As of December 31, 2023, we had US\$5 billion available under these two revolving credit lines which can be drawn by Vale, Vale Canada and Vale International. In February 2024, we extended the maturity of the revolving credit facility that matured in 2024 to 2029. The revolving credit lines, which are committed, allow more efficient cash management, consistent with our strategic focus on reducing cost of capital.

Some of our long-term debt instruments contain financial covenants and most include cross acceleration provisions. 19.8% of the aggregate principal amount of our total debt require that we maintain, as of the end of each fiscal year, (i) a consolidated ratio of total debt to adjusted EBITDA for the past 12 months not exceeding 4.5 to one and (ii) a consolidated interest coverage ratio of at least 2.0 to one. These covenants appear in our financing agreements with BNDES, with other export and development agencies and with some other lenders. As of December 31, 2023, we were in compliance with our financial covenants.

As of December 31, 2023, the corporate financial guarantees we provided (within the limit of our direct or indirect interest) for certain associates and joint ventures totaled US\$274 million, compared to US\$1,522 million in 2022.

# IV. SHARE OWNERSHIP AND TRADING

# MAJOR SHAREHOLDERS

As of March 31, 2024, our corporate capital was composed of 4,539,007,580 common shares, including 12 golden shares held by the Brazilian government. The 12 golden shares have veto powers over certain actions, such as changes to our name, the location of our headquarters and our corporate purpose as it relates to mining activities.

The following table sets forth information regarding ownership of our shares by the shareholders we know beneficially own more than 5% of our outstanding capital stock, and by our directors and executive officers as a group, as of March 31, 2024, unless otherwise indicated.

Shareholders	Common shares owned	% of class <sup>(5)</sup>
Caixa de Previdência dos Funcionários do Banco do Brasil (PREVI) <sup>(1)</sup>	396,504,756	8.7
BlackRock, Inc. <sup>(2)</sup>	289,063,618	6.4
Mitsui & Co., Ltd. <sup>(3)</sup>	286,347,055	6.3
Board of directors and executive officers as a group <sup>(4)</sup>	2,273,237	0.1

<sup>(1)</sup> Previ is a shareholder of Litel Participações S.A. (Litel) and Litela Participações S.A. (Litela), which were part of our former control group.

In October 2022, Cosan S.A. announced that it acquired 4.9% of our outstanding shares, and an option to acquire an additional 1.6%.

We were informed of the following significant changes in the percentage ownership held by our major shareholders during the past three years:

- Litel, Litela and PREVI. In February 2021, Litela transferred to its shareholders as a result of a distribution of assets to its shareholders, 504,801,150 common shares, representing an aggregate of 9.8% of our outstanding share capital (based on a total outstanding share capital of 5,129,910,942 common shares outstanding as of January 31, 2021). As a result, Litela reduced its shareholding in Vale to 0.29%. In this distribution, PREVI received 406,981,677 common shares, increasing its interest to 10.2%. In 2022 and 2023, PREVI reduced its shareholding interest in Vale, and as of February 29, 2024, PREVI held 395,007,956 common shares, or 8.7%.
- Bradespar. In January 2022, Bradespar S.A. (Bradespar) transferred to its shareholders, as a result of a capital reduction, 130,654,877 common shares. Consequently, Bradespar reduced its shareholding interest in Vale to 163,252,389 common shares, representing an aggregate of 3.3% of our outstanding share capital (based on a total outstanding share capital of 4,821,642,536 common shares outstanding as of January 31, 2022). From 2017 and 2020, Litel, Litela, Mitsui, Bradespar and BNDES Participações S.A. were parties to a shareholders agreement, pursuant to which they voted together on certain matters. Since 2020, there are no shareholders' agreements filed at our headquarters and we no longer have a controlling shareholder.
- Capital Research and Management Company. Capital World Investors reported 161,357,883 shares as of December 29, 2023, 294,061,122 shares as of December 30, 2022 and 360,598,669 shares as of December 31, 2021. Capital Research Global Investors reported 214,791,969 shares as of December 30, 2022 and 293,135,748 shares as of December 31, 2021. Capital International Investors reported 134,097,229 shares as of December 30, 2022 and 249,790,017 shares as of December 31, 2021.

<sup>(2)</sup> Number of shares as reported in BlackRock, Inc.'s Schedule 13G/A, filed with the SEC on February 9, 2024.

<sup>&</sup>lt;sup>(3)</sup> Mitsui & Co. Ltd. (Mitsui) was part of our former control group.

<sup>(4)</sup> Number of shares as of December 30, 2023.

<sup>(5)</sup> All percentages are based on 4,539,007,580 common shares outstanding as of March 31, 2024. We held 258,676,398 shares in treasury as of March 31, 2024.

### RELATED PARTY TRANSACTIONS

In 2021, we released our revised policy on related party transactions. The policy sets forth rules and principles to ensure transparency and arm's-length terms in our transactions with related parties and other situations of potential conflicts of interest. Pursuant to our new policy:

- The definition of related party is based on applicable accounting standards and on this policy, which may be more restrictive than applicable laws and regulations under certain circumstances.
- Our revised policy introduced the concept of "Reference Shareholders," which are shareholders we consider to be related parties, based on the standards set forth in the policy such as, the effective influence over Vale through a direct or known relationship, the existence of common management with such shareholder or a company that is part such shareholder's group, among others. The list of our Reference Shareholders will be annually reviewed by the Audit and Risks Committee.
- Our Audit and Risks Committee is responsible for issuing reports about potential conflicts of interest between us and our shareholders or management and for reviewing the procedure and terms of related party transactions that are submitted to our Board of Directors for approval.
- If we identify a conflict of interest with a shareholder, then that shareholder or its representative may not participate in any discussions related to the transaction at any shareholders' meeting and will only have access to publicly available information about the matter.
- If a director or an executive officer has a conflict of interest with the company in connection with any proposed transaction, such director or executive officer may not vote in any decision of the Board of Directors or of the Executive Committee regarding such transaction and must disclose the nature and extent of the conflicting interest for transcription in the minutes of the meeting. Any director or executive officer who has a conflict of interest cannot receive any relevant documentation or information and may not participate in any related discussions. None of our directors or executive officers can transact any business with us, except on reasonable or fair terms and conditions that are identical to the terms and conditions prevailing in the market or offered by unrelated parties.
- The policy also prohibits the extension of any loans to related parties other than our subsidiaries and affiliated companies.

We have engaged, and expect to continue to engage, in arm's length transactions with certain entities controlled by, or affiliated with, our major shareholders.

- Previ, a pension fund of the employees of Banco do Brasil S.A. (Banco do Brasil), owns 100% of the investment fund BB Carteira Ativa, which holds 80.62% of the common equity of Litela and Litel, which in turn hold together 10.3% of the common shares of Vale as of January 31, 2024. Banco do Brasil appoints three out of the six members of Previ's senior management. An affiliate of Banco do Brasil is the manager of BB Carteira Ativa. Banco do Brasil is also a full-service financial institution, and Banco do Brasil and its affiliates have performed, and may perform in the future, investment banking, advisory or general financing and banking services for us and our affiliates, from time to time, in the ordinary course of business.
- We have commercial relationships in the ordinary course of our business with Mitsui, a large Japanese conglomerate. Mitsui has direct investments in some of our subsidiaries, joint ventures and associated companies. Mitsui is also our joint venture partner at VLI.
- We have commercial relationships in the ordinary course of our business with Cosan, a large Brazilian conglomerate. Cosan has investments in the Oil and Gas, Renewable Energy and Mining industries in Brazil.
- Bradespar S.A. is controlled by a group of entities that also control Banco Bradesco S.A. (Bradesco). Bradesco
  and its affiliates are full-service financial institutions that have performed, and may perform in the future,
  investment banking, advisory or general financing and banking services for us and our affiliates, from time to
  time, in the ordinary course of business.

We have provided in the past, and may continue to provide, funding for Samarco and Fundação Renova. See *Operating* and Financial Review and Prospects—Overview—Fundação Renova and Samarco Funding.

We have also entered into indemnification agreements with each of our directors and executive officers, in accordance with our Indemnity Policy, approved by our Board of Directors.

We have engaged, and expect to continue to engage, in arm's length transactions with certain of our associates, joint ventures and other related parties. For information regarding investments in associate companies and joint ventures and for information regarding transactions with major related parties, see notes 15, 31 and 32(b) to our consolidated financial statements.

### **DISTRIBUTIONS**

Under Brazilian law and our bylaws, we are required to distribute to our shareholders an annual amount equal to not less than 25% of the distributable amount, referred to as the mandatory dividend, unless the Board of Directors advises our shareholders at our shareholders' meeting that payment of the mandatory dividend for the preceding year is inadvisable in light of our financial condition. For a discussion of dividend distribution provisions under Brazilian corporate law and our bylaws, see *Additional Information—Bylaws*.

The tax regime applicable to distributions to non-resident shareholders and holders of ADRs will depend on whether those distributions are classified as dividends or as interest on shareholders' equity. See *Additional Information—Taxation—Brazilian Tax Considerations*.

By law, we are required to hold an annual shareholders' meeting by April 30 of each year at which an annual dividend may be declared. Additionally, our Board of Directors may declare interim dividends. Under Brazilian corporate law, dividends are generally required to be paid to the holder of record on a dividend declaration date within 60 days following the date the dividend was declared, unless a shareholders' resolution sets forth another date of payment, which, in either case, must occur prior to the end of the fiscal year in which the dividend was declared. A shareholder has a three-year period from the dividend payment date to claim dividends (or payments of interest on shareholders' equity) in respect of its shares, after which we will have no liability for such payments.

We make cash distributions on the common shares underlying the ADSs in *reais* to the custodian on behalf of the depositary. The custodian then converts such proceeds into U.S. dollars and transfers such U.S. dollars to be delivered to the depositary for distribution to holders of ADRs net of the depositary's fees. For information on taxation of dividend distributions, see *Additional Information—Taxation—Brazilian Tax Considerations*.

The following table sets forth the cash distributions we paid to holders of common shares and preferred shares for the years indicated. Amounts are stated before any applicable withholding tax.

		_	Reais per share		U.S. dollars per share <sup>(1)</sup>	U.S. dollars total <sup>(1)</sup>
Year	Payment date	Dividends	Interest on equity	Total	Total	(US\$ million)
2020	September 30, 2020	1.4	1.0	2.4	0.4	2,329
2021	March 15, 2021	3.4	0.8	4.2	0.8	3,972
	June 30, 2021	2.2	-	2.2	0.4	2,200
	September 30, 2021	8.2	-	8.2	1.5	7,644
2022	March 16, 2022	3.7	-	3.7	0.7	3,500
	September 1, 2022	2.0	1.5	3.5	0.6	3,000
2023	March 22, 2023	1.8	0.3	2.1	0.4	1,823
	September 01, 2023	_	1.9	1.9	0.4	1,744
	December 01, 2023	1.6	0.8	2.4	0.5	2,000
2024	March 19, 2024	2.7	-	2.7	0.6	2,364

<sup>(1)</sup> As approved by the Board of Directors.

### TRADING MARKETS

Our publicly traded share capital consists of common shares, without par value. Our common shares are publicly traded in Brazil on the Novo Mercado segment of the São Paulo Stock Exchange (B3), under the ticker symbol VALE3. Our common shares are also traded on the LATIBEX, a non-regulated electronic market created in 1999 by the Madrid stock exchange in order to enable trading of Latin American equity securities, under the ticker symbols XVALO.

Our common ADSs, each representing one common share, are traded on the New York Stock Exchange (NYSE), under the ticker symbol VALE, level 2 ADS. Citibank N.A. serves as the depositary for the common ADSs. On December 31, 2023, there were 1,168,619,977 common ADSs outstanding, representing 25.75% of our total share capital.

### DEPOSITARY SHARES

Citibank N.A. serves as the depositary for our ADSs. ADR holders are required to pay various fees to the depositary, and the depositary may refuse to provide any service for which a fee is assessed until the applicable fee has been paid.

ADR holders are required to pay the depositary amounts in respect of expenses incurred by the depositary or its agents on behalf of ADR holders, including expenses arising from compliance with applicable law, taxes or other governmental charges, facsimile transmission or conversion of foreign currency into U.S. In this case, the depositary may decide in its sole discretion to seek payment by either billing holders or by deducting the fee from one or more cash dividends or other cash distributions. The depositary may recover any unpaid taxes or other governmental charges owed by an ADR holder by billing such holder, by deducting the fee from one or more cash dividends or other cash distributions, or by selling underlying shares after reasonable attempts to notify the holder, with the holder liable for any remaining deficiency.

ADR holders are also required to pay additional fees for certain services provided by the depositary, as set forth in the table below.

Depositary service	Fee payable by ADR holders
Issuance of ADSs upon deposit of shares, excluding	Up to US\$5.00 or less per 100 ADSs (or fraction thereof) issued
issuances as a result of distributions described in	
the following item	
Distribution of securities other than ADSs or rights	Up to US\$5.00 or less per 100 ADSs (or fraction thereof) held
to purchase additional ADSs (i.e., spin-off shares)	
Distribution of cash dividends or other cash	Up to US\$5.00 or less per 100 ADSs (or fraction thereof) held
distributions (i.e., sale of rights and other	
entitlements)	
Distribution of ADSs pursuant to (i) stock dividends	Up to US\$5.00 or less per 100 ADSs (or portion thereof) held
or other free stock distributions, or (ii) exercise of	
rights to purchase additional ADSs	
Delivery of deposited property against surrender of	Up to US\$5.00 or less per 100 ADSs (or portion thereof)
ADSs	surrendered
ADS services	Up to US\$5.00 per 100 ADSs (or fraction thereof) held on the
	applicable record date(s) established by the depositary

The depositary may deduct applicable depositary fees and charges from the funds being distributed in the case of cash distributions. For distributions other than cash, the depositary will invoice the amount of the applicable depositary fees to the applicable holders.

### **ADDITIONAL CHARGES**

The holders, beneficial owners, persons depositing shares and persons surrendering ADSs for cancellation and for the purpose of withdrawing deposited securities are also subject to the following charges: (i) taxes (including applicable interest and penalties) and other governmental charges; (ii) registration fees as may be applicable from time to time; (iii) reimbursement of certain expenses as provided in the deposit agreement; (iv) the expenses and charges incurred by the depositary in the conversion of foreign currency; (v) certain fees and expenses incurred by the depositary in connection with compliance with exchange control regulations and other regulatory requirements; and (vi) certain fees and expenses incurred in connection with the delivery or servicing of deposited shares, as provided for under the deposit agreement.

The depositary reimburses us for certain expenses we incur in connection with the ADR program and other expenses, subject to a ceiling agreed between us and the depositary from time to time. These reimbursable expenses currently include legal and accounting fees, listing fees, investor relations expenses and fees payable to service providers for the distribution of material to ADR holders. The depositary also agreed to make an additional reimbursement annually based on the issuance and cancellation fees, dividend fees and depositary service fees charged by the depositary to our ADS holders. For the year ended December 31, 2023, Citibank N.A. reimbursed us US\$14 million, including US\$5 million in dividend fees.

# PURCHASES OF EQUITY SECURITIES BY THE ISSUER AND AFFILIATED PURCHASERS

The table below sets forth the information of our share buyback programs in 2023. See note 30 to our consolidated financial statements for further information about our share buyback programs.

			Total number of	
			common shares	Maximum number of
	Total number of		purchased as part of	shares that may yet be
	common shares	Average price paid per	publicly announced	purchased under the
	purchased <sup>(1)</sup>	common share (US\$)	programs <sup>(2)(3)</sup>	programs
January 2023	32,844,259	17.5	32,844,259	288,528,664
February 2023	1,704,700	18.6	1,704,700	286,823,964
March 2023	9,989,612	15.5	9,989,612	276,834,352
April 2023	10,581,231	15.5	10,581,231	266,253,121
May 2023	57,805,306	13.9	57,805,306	208,447,815
June 2023	28,233,425	13.9	28,233,425	180,214,390
July 2023	25,989,646	13.4	25,989,646	154,224,744
August 2023	8,542,056	13.2	8,542,056	145,682,688
September 2023	6,006,867	13.9	6,006,867	139,675,821
December 2023	3,000,000	14.7	3,000,000	147,000,000
Total	184,697,102	14.7	184,697,102	147,000,000

<sup>(1)</sup> Includes common shares represented by ADSs.

### Summary of purchases made by Vale S.A. and its wholly owned subsidiaries in 2023

Company	Quantity	Amount US\$ million
Vale S.A.	95,138,352	1,400
Wholly owned subsidiaries	89,558,750	1,314
Total	184,697,102	2,714

<sup>&</sup>lt;sup>(2)</sup> On April 27, 2022, our Board of Directors approved a share buyback program, limited to a maximum of 500,000,000 common shares or their respective ADRs, that ended on October 27 of 2023.

<sup>(3)</sup> On October 28, 2023, our Board of Directors approved a share buyback program, limited to a maximum of 150,000,000 common shares or their respective ADRs, still ongoing.

### V. MANAGEMENT AND EMPLOYEES

### MANAGEMENT

### **BOARD OF DIRECTORS**

Our Board of Directors sets general guidelines and policies for our business and monitors the implementation of those guidelines and policies by our executive officers.

- Our bylaws provide for a Board of Directors consisting of 11 to 13 members, including one member of the Board of Directors directly elected by our employees, in a separate election. Our employees also elect an alternate for the director elected by them. In the event of any vacancy or impediment of a member of the Board of Directors, the remaining members may appoint a substitute member until the next general shareholders' meeting.
- Our shareholders vote to elect the members of our Board of Directors on an individual basis (as opposed to voting for a slate of candidates).
- Our shareholders elect the chairperson and vice-chairperson of our Board of Directors directly.
- We currently have seven independent members in our Board of Directors, out of a total of 12 members.
- Our chief executive officer is not a member of our Board of Director.
- Since 2023, the chairperson of the Board of Directors is not an independent member and, for this reason, the independent directors appointed a lead independent director (LID).
- Under the rules of the Novo Mercado, to be considered independent, a director may not (i) be a controlling shareholder of Vale; (ii) have its vote subject to a shareholder's agreement; (iii) be a relative, to the second degree, of any director or executive of Vale; or (iv) have been an employee or executive of Vale in the past three years. The Novo Mercado rules also provide for other situations that require a case-by-case analysis of the independence of a director. Since March 2021, our bylaws provide that, in addition to the Novo Mercado independence standards, to be considered independent, a director may not (i) hold more than 5% of our share capital or have any formal or declared relation with any shareholder holding more than 5% of our share capital; or (ii) have been a director of Vale for five or more consecutive or non-consecutive terms or for 10 or more consecutive or non-consecutive years. The current independent members of our Board of Directors are in compliance with the rules established by the Novo Mercado special segment of B3 and our bylaws.

The current members of the Board will hold office until the general shareholders' meeting to be held in 2025. The Board of Directors holds regularly scheduled meetings at least eight times per year and holds additional meetings when called by the chairperson, vice-chairperson or one-third of the directors. Decisions of the Board of Directors require a quorum of a majority of the directors and are taken by majority vote.

In March 2024, our Board of Directors decided to extend the mandate of our CEO, Eduardo Bartolomeo, until the end of 2024 and to initiate a selection process for a new CEO, in accordance with our applicable policies. On March 11, 2024, an independent board member delivered a letter of resignation in which he expressed his concerns about the CEO succession process. Vale's internal policies require that a new CEO be selected by our Board of Directors, with the support of the People and Compensation Committee (see *Management and Employees—Management—Other Advisory Committees to the Board of Directors—People and Compensation Committee*), from a list of three names recommended by an international search firm with recognized expertise in selecting global executives.

The following tables lists the current and alternate members of the Board of Directors.

Director	Year first elected
Daniel André Stieler (chairperson)	2021
Marcelo Gasparino da Silva (vice-chairperson) <sup>(1)(2)</sup>	2019
Fernando Jorge Buso Gomes	2015
Manuel Lino Silva de Sousa Oliveira <sup>(1)(3)</sup>	2021
Rachel de Oliveira Maia <sup>(1)</sup>	2021
Douglas James Upton <sup>(1)</sup>	2023
João Luiz Fukunaga	2023
Luis Henrique Cals de Beauclair Guimarães <sup>(1)</sup>	2023
Paulo Cesar Hartung Gomes <sup>(1)</sup>	2023
Shunji Komai	2023
Vera Marie Inkster <sup>(1)</sup>	2023
André Viana Madeira <sup>(4)</sup>	2023

<sup>(1)</sup> Independent directors.

<sup>(4)</sup> Appointed by our employees.

Alternate Director	Year first elected
Wagner Vasconcelos Xavier <sup>(1)</sup>	2023

<sup>(1)</sup> Appointed by our employees as alternate of André Viana Madeira.

Below is a summary of the business experience, activities, and areas of expertise of our current directors.

### DANIEL ANDRÉ STIELER CHAIRPERSON OF THE BOARD OF DIRECTORS, CHAIRPERSON OF THE NOMINATION AND GOVERNANCE COMMITTEE AND MEMBER OF THE CAPITAL ALLOCATION AND PROJECTS COMMITTEE Born: 1965 2021 First elected: Business experience: President of Caixa de Previdência dos Funcionários do Banco do Brasil – PREVI. Member of the Board of Directors of Tupy S.A. CEO, Chairperson of the Deliberative. Council and Member of the Fiscal Council of Economus Instituto de Seguridade Social. Member of the Board of Directors of Alelo S.A. Member of the Board of Directors of Livelo S.A. Director of Controllership of Banco do Brasil S.A.

Member of the Finance Council of Eternit S.A.

Member of the Financial Institutions Accounting Affairs Committee at Febraban. Member of the Deliberative Council of Associação Brasileira das Entidades Fechadas de Previdência Complementar - ABRAPP.

Member of the Deliberative Council of Universidade Corporativa da Previdência Complementar – UniAbraap.

Executive Manager of the Financial Disclosure department of Banco do Brasil S.A.

### MARCELO GASPARINO DA SILVA

VICE-CHAIRPERSON (INDEPENDENT DIRECTOR) OF THE BOARD OF DIRECTORS, MEMBER OF THE NOMINATION AND GOVERNANCE COMMITTEE AND MEMBER OF THE PEOPLE AND COMPENSATION **COMMITTEE** 

Born:	1971			
-------	------	--	--	--

<sup>(2)</sup> Vice-chairperson since 2023.

<sup>(3)</sup> Lead Independent Director.

First elected:	2020 (Alternate in 2019)
Other current activities and director or officer positions:	Chairperson of the Health, Safety and Environment Committees and the Minorities Committee of Petrobras.  Member of the Audit Committee of companies of the Petrobras conglomerate.  Member of the Investment Committee and the People Committee of Petrobras.
	Director and Vice President of the Strategy and Sustainability Committee of Centrais Elétricas Brasileiras S.A. – Eletrobras.
Business experience:	Member of Vale's Capital Allocation and Projects Committee. Chairperson of Vale's Sustainability Committee. Member of Vale's former Operational Excellence and Risk Committee. Director of Banco do Brasil. Chairman of the Board of Directors of ETERNIT S.A. Director of Companhia Energética de Minas Gerais – CEMIG. Director and Member of the Fiscal Council of Petróleo Brasileiro S.A – Petrobras. Professor at Fundação Escola de Governo ENA. Director of Eletrobras. Director of Kepler Weber S.A. Director of Companhia Catarinense de Águas e Saneamento – CASAN. Director of Centrais Elétricas Brasileiras de Santa Catarina – CELESC. Director of GASMIG. Member of the Fiscal Council of Braskem. Director of AES Eletropaulo.

FERNANDO JORGE BUSO GO	FERNANDO JORGE BUSO GOMES			
DIRECTOR AND MEMBER OF THE CAPITAL ALLOCATION AND PROJECTS COMMITTEE				
Born:	1956			
First elected:	2015			
Other current activities and	CEO, and Investor Relation Officer of Bradespar S.A.			
director or officer positions:	Investor Relations Officer of Millennium Security Holding Corp.			
Business experience:	Member of Vale's former Innovation Committee.			
	Vice-chairperson of Vale's Board of Directors.			
	Chairperson of the Sustainability Committee.			
	Member of Vale's People and Compensation Committee.			
	Chairperson of the Board of Directors of Bradespar S.A.			
	Director, Executive Officer, and CEO of 2B Capital S.A.			
	Vice-chairperson of Board of Directors, Director and Executive Officer of Valepar S.A.			
	Director of Investor Relations at Millennium Security Holdings Corp.			
	Member of Vale's former Strategy Committee.			

### MANUEL LINO SILVA DE SOUSA OLIVEIRA

LEAD INDEPENDENT DIRECTOR (LID), MEMBER AND FINANCIAL EXPERT OF THE AUDIT AND RISKS COMMITTEE AND MEMBER OF THE CAPITAL ALLOCATION AND PROJECTS COMMITTEE

Born:	1952
First elected:	2021
Other current activities and director or officer positions:	Chairperson of the Board of Directors of Jubilee Metals Group PLC.

Business experience:	Member of Vale's People and Compensation Committee.
	Senior Independent Member of the Board of Directors of Polymetal International PLC.
	Senior Independent Member of the Board of Directors of Antofagasta PLC.
	Senior Non-Executive Independent Member of the Board of Directors Blackrock
	World Mining Investment Trust PLC.

### RACHEL DE OLIVEIRA MAIA

# INDEPENDENT DIRECTOR, CHAIRPERSON OF THE SUSTAINABILITY COMMITTEE AND MEMBER OF THE NOMINATION AND GOVERNANCE COMMITTEE

Born:	1971
First elected:	2021
Other current activities and	Independent Member of Sustainability Committee, Audit Committee and Pessoas,
director or officer positions:	Remuneração e Eligibilidade Committee of Banco do Brasil.
	Founder and CEO of RM Consulting.
	Founder of the non-profit organization Instituto Capacita-ME.
	Member of the Grupo Mulheres do Brasil.
	Member of the Social and Economic Committee of the Conselho de
	Desenvolvimento.
	Chairperson of Board of Directors and Ambassador of SDG 5 (Gender Equality).
Business experience:	Member of Vale's Audit and Risks Committee.
	Independent Director of CVC Corp.
	Independent Director of Grupo Soma.
	Counsel for Diversity and Inclusion of Carrefour.
	Management Advisor of SumUp.
	Chairperson of Consultant Council of UNICEF.
	Member of General Board of the Danish Consulate.
	Member of Danish Chamber of Commerce.
	CEO of Lacoste S.A. (Brasil).
	Member of the Committee of the President of the American Chamber of Commerce
	(AmCham).
	General Director of Pandora Brasil.
	Member of the Instituto para o Desenvolvimento do Varejo.
	Director of the Americas of the Executive Leadership Group (ELG).
	CFO of Tiffany & Co. Brasil.

DOUGLAS JAMES UPTON		
INDEPENDENT DIRECTOR		
Born:	1960	
First elected:	2023	
Other current activities and director or officer positions:	Member of the Board of Directors of Vale Base Metals Limited.	
Business experience:	Partner at The Capital Research Company – The Capital Group, Inc.	

### JOÃO LUIZ FUKUNAGA

DIRECTOR, CHAIRPERSON OF THE PEOPLE AND COMPENSATION COMMITTEE AND MEMBER OF THE SUSTAINABILITY COMMITTEE

SOSTAINABLETT COMMITTEE	
Born:	1983

First elected:	2023	
Other current activities and director or officer positions:	President of PREVI – Caixa de Previdência dos Funcionários do Banco do Brasil.	
Business experience:	Union Auditor of the Bank Workers Union of São Paulo.  Director and National Coordinator of the Negotiation Commission of Banco do Bra Employees.	

### LUIS HENRIQUE CALS DE BEAUCLAIR GUIMARÃES

# INDEPENDENT DIRECTOR, CHAIRPERSON OF THE CAPITAL ALLOCATION AND PROJECTS COMMITTEE AND MEMBER OF THE PEOPLE AND COMPENSATION COMMITTEE

Born:	1966	
First elected:	2023	
Other current activities and	Director of Cosan S.A.	
director or officer positions:	Director of Cosan Luber Invested Limited.	
Business experience:	CEO and Director of Cosan S.A.	
	CEO and Director of Raízen S.A.	
	CEO and Director of Raízen Energia S.A.	
	CEO of Associação Brasileira de Companhias Abertas (ABRASCA).	
	Director of Radar Propriedades Agrícolas S.A.	
	Director of Radar II Propriedades Agrícolas S.A.	
	Director of Janus Brasil Participações S.A.	
	Director of Tellus Brasil Participações S.A.	
	Director of Duguetiapar Empreendimentos e Participações S.A	
	Director of Gamiovapar Empreendimentos e Participações S.A.	
	Director of Rede Integrada de Lojas de Conveniência e Proximidade S.A.	
	Vice-chairperson of the Board of Directors of Rumo S.A.	
	Director of Compass Gás e Energia S.A.	
	Director of Companhia de Gás de São Paulo – Comgás.	
	Director of Cosan Luber Invested Limited.	
	Director of Cosan Lubrificantes e Especialidades S.A.	
	Director of Logum Logística S.A.	

### PAULO CESAR HARTUNG GOMES

# INDEPENDENT DIRECTOR, MEMBER OF THE SUSTAINABILITY COMMITTEE AND MEMBER OF THE AUDIT AND RISKS COMMITTEE

Born:	1957
First elected:	2023
Other current activities and director or officer positions:	CEO of Ibá – Indústria Brasileira de Árvores.

Business experience:	Member of Vale's former Innovation Committee.
	Board Member at RenovaBR, political renewal initiative.
	Board Member at the Institute for Health Studies.
	Board Member at the Brazilian Center for International Relations (CEBRI).
	Board Member at Unimed Participações.
	Board Member at EDP Brasil.
	Board Member at Veracel Celulose.

### SHUNJI KOMAI

## DIRECTOR, MEMBER OF THE PEOPLE AND COMPENSATION COMMITTEE AND MEMBER OF THE CAPITAL ALLOCATION AND PROJECTS COMMITTEE

Born:	1971	
First elected:	2023	
Other current activities and director or officer positions:	Chief Senior Officer, Vale Business, Mineral & Resource Business Unit of Mitsui & CO., Ltd Vice-President of Mitsui & CO. (Brazil) S.A.	
Business experience:	Member of Vale's former Innovation Committee.  CEO and President of the mineral resources development company Mitsui & Co. Mineral Resources Development (Asia) Corp.  Deputy General Manager of the New Metals and Aluminum division of Mitsui & Co. Ltd.  Director and General Manager of Governance and Integrity at Vale Mozambique.  General Manager of the Brazil Business Department of the Iron Ore Division of Mitsui & Co. Ltd.  Deputy General Manager of New Metals and Aluminum division at Mitsui & Co Ltd.	

### VERA MARIE INKSTER

# INDEPENDENT DIRECTOR, CHAIRPERSON OF THE AUDIT AND RISKS COMMITTEE AND MEMBER OF THE CAPITAL ALLOCATION AND PROJECTS COMMITTEE

Born:	1971	
First elected:	2023	
Other current activities and director or officer positions:	Independent Director, Chairperson of the Audit Committee and member of the Compensation Committee at Lucara Diamond Corp.	
Business experience:	Member of Vale's Nomination and Governance Committee. President, CEO, Director and CFO at Lundin Mining Corp. Chairperson and Director of International Zinc Association.	

### ANDRÉ VIANA MADEIRA

### DIRECTOR (EMPLOYEE REPRESENTATIVE MEMBER) AND MEMBER OF THE SUSTAINABILITY COMMITTEE

Born:	1985	
First elected:	2023	
Business experience:	Alternate Member of Vale's Board of Directors.	
	Member of Vale's former Innovation Committee.	
	Member of Vale's Operational Excellence and Risk Committee.	
	Member of the PASA/AMS Deliberative Council	

### **EXECUTIVE COMMITTEE**

Our Chief Executive Officer and Executive Vice-Presidents are our executive officers and are responsible for day-to-day operations and the implementation of the general policies and guidelines set forth by our Board of Directors. Our bylaws provide for a minimum of six and a maximum of eleven executive officers. The executive officers hold weekly meetings and hold additional meetings when called by any executive officer. The executive officers are appointed and may be removed by our Board of Directors at any time. Our executive officers are appointed for three-year terms and can be reelected.

In December 2022, we implemented a new configuration for our Executive Committee (formerly named Board of Executive Officers), including a redesign of the attributions and responsibilities among the executive officers to accelerate the achievement of our strategic objectives. The following table lists our current executive officers.

	Year of	
Officer	appointment	Position
Eduardo de Salles Bartolomeo	2019	Chief Executive Officer
		Executive Vice-President, Finance and Investor
Gustavo Duarte Pimenta	2021	Relations
		Executive Vice-President, Corporate and External
Alexandre Silva D'Ambrósio	2021	Affairs
Alexandre Gomes Pereira	2017	Executive Vice-President, Projects
Carlos Henrique Senna Medeiros	2019	Executive Vice-President, Operations
Marcello Magistrini Spinelli	2019	Executive Vice-President, Iron Ore Solutions
Maria Luiza de Oliveira Pinto e Paiva	2021	Executive Vice-President, Sustainability
Marina Barrenne de Artagão Quental	2021	Executive Vice-President, People
Rafael Jabur Bittar	2022	Executive Vice-President, Technical

Below is a summary of the business experience, activities and areas of expertise of our current executive officers.

CHIEF EXECUTIVE OFFICER Born:	1964	
20111.	1301	
Appointed:	2019	
Other current activities and	Member of the Board of Directors of Vale Base Metals Limited.	
director or officer positions:		
Business experience:	Chairman of the Board of Directors of Login Logística Intermodal.	
	Executive Officer for Base Metals of Vale Canada.	
	Director of Vale.	
	CEO of Nova Transportadora do Sudeste.	
	CEO of BHG—Brazilian Hospitality Group.	
	Various positions at Vale, including Head of Logistical Operations.	

EXECUTIVE VICE-PRESIDENT, FINANCE AND INVESTOR RELATIONS		
2021		
	SIDENT, FINANCE AND INVEST 1978	

Other current activities and director or officer positions:	Member of the Board of Directors of Vale Base Metals Limited.
Business experience:	CFO of The AES Corporation.
	CFO of AES Mexico, Central America & Caribbean.
	VP Strategy and M&A of Citibank.

# ALEXANDRE SILVA D'AMBRÓSIO EXECUTIVE VICE-PRESIDENT, CORPORATE AND EXTERNAL AFFAIRS Born: 1962 Appointed: 2021 Other current activities and director or officer positions: Executive Officer at Vale International S.A. Business experience: Executive Officer Legal & Taxes of Vale. General Counsel of Vale. Executive Vice-President of Banco Santander S.A. General Counsel and Global Vice-President of Grupo Votorantim. Member of the Board of Commissioners of PT Vale Indonesia.

ALEXANDRE GOMES PEREIRA EXECUTIVE VICE-PRESIDENT, PROJECTS		
Appointed:	2017	
Business experience:	Executive Officer for Global Business Solutions of Vale. Senior Vice-President and Global Chief Information Officer of Vale based in Canada. Global IT Services Director of Vale. Global Chief Information Officer, Energy Transition Metals, of Vale Canada Limited.	

CARLOS HENRIQUE SENNA MEDEIROS EXECUTIVE VICE-PRESIDENT, OPERATIONS		
Appointed:	2019	
Business experience:	Executive Officer for Safety and Operational Excellence of Vale.  Executive President for North and Central America of Ball Corporation.	

MARCELLO MAGISTRINI SPINELLI			
<b>EXECUTIVE VICE-PRESIDENT</b>	EXECUTIVE VICE-PRESIDENT, IRON ORE SOLUTIONS		
Born:	1973		
Appointed:	2019		
Other current activities and director or officer positions:	Member of the Board of Directors of Vale International S.A.		

Business experience: Executive Officer for Iron Ore of Vale.

CEO of VLI Logística S.A.

CEO of Ferrovia Centro Atlântica. Director of Ferrovia Norte e Sul.

Officer for Logistics of VLI Multimodal S.A.

Officer for Logistics of VLI Operações Ferroviárias Independentes.

Born:	1963
Appointed:	2021
Business experience:	Executive Officer for Sustainability of Suzano S.A.  Executive Officer for Communication, Sustainability and Government Relations of Fibria S.A.
MARINA BARRENNE DE .	ARTAGÃO QUENTAL
<b>EXECUTIVE VICE-PRESID</b>	ENT, PEOPLE
Born:	1964

Born:	1964	
Appointed:	2021	
Other current activities and director or officer positions:	Member of the Board of Directors of Vale Base Metals Limited.	
Business experience:	Officer for People at Vale. Vice-President for Human Resources at Raízen Energia S.A. President of Raízen Foundation.	

President of Raízen Foundation.

Human Resource director of Shell Brasil.

Member of Deliberative Board of the Rio de Janeiro Sectional of the Brazilian Association of Human Resources.

RAFAEL JABUR BITTAR		
EXECUTIVE VICE-PRESIDE	ENT, TECHNICAL	
Born:	1980	
Appointed:	2022	
Business experience:	Geotechnical Officer at Vale. Senior Global Director (Tailings and Waste Management) at Yamana Gold.	

### **AUDIT AND RISKS COMMITTEE**

On March 11, 2020, our Board of Directors established an audit committee in accordance with the governance rules of Novo Mercado segment of B3.

Under our bylaws and internal rules, the Audit and Risks Committee shall have three to five members. The terms of the members of the Audit and Risks Committee expire at the end of the term of the members of the Board of Directors, upon removal approved by the Board of Directors or resignation. In addition, pursuant to our bylaws and the Audit Risks and Committee's internal rules: (i) all members of the Audit and Risks Committee must be independent members

of our Board of Directors, as provided by the Regulations of the Novo Mercado listing segment of B3 S.A. – Brasil, Bolsa, Balcão (Novo Mercado Regulations), and (ii) at least one member of the Audit and Risks Committee must have demonstrated experience in corporate accounting matters pursuant to the requirements of the Brazilian Securities and Exchange Commission (*Comissão de Valores Mobiliários* – CVM), as per the regulations applicable, and such member shall be appointed as "Financial Expert" upon his/her nomination. All members of our Audit and Risks Committee are appointed by the Board of Directors. For more information, see *Risk Management—Risk Governance Structure—Audit and Risks Committee*.

We are subject to Rule 10A-3 under the Exchange Act, which requires, absent an exemption, that a listed company maintain an Audit and Risks Committee composed of members of the Board of Directors that meet specified requirements. Our Audit and Risks Committee is comprised only by independent members of the Board of Directors and complies with Rule 10A-3.

The following table lists the current members of the Audit and Risks Committee:

Member	Year first elected
Vera Marie Inkster <sup>(1)</sup>	2023
Manuel Lino Silva de Sousa Oliveira <sup>(2)</sup>	2021
Paulo Cesar Hartung Gomes	2024

<sup>(1)</sup> Chairperson

For a summary of the business experience, activities and areas of expertise of the members of our Audit and Risks committee please see summary under "Board of Directors."

### OTHER ADVISORY COMMITTEES TO THE BOARD OF DIRECTORS

Our bylaws provide five permanent advisory committees to the Board of Directors, each governed by its own internal rules: the **Audit and Risks Committee**, the **Capital Allocation and Projects Committee**, the **People and Compensation Committee**, the **Sustainability Committee** and the **Nomination and Governance Committee**. In April 2024, the Board of Directors decided to discontinue the **Innovation Committee**, which was a non-permanent and non-statutory committee, and the new composition of the advisory committees. Additional committees may be created by the Board of Directors, at their discretion.

**Audit and Risks Committee.** For further information on our Audit and Risks Committee, see *Audit and Risks Committee* in this section.

Capital Allocation and Projects Committee. Responsible for advising the Board of Directors on matters related to long-term capital allocation strategies, including investments and disinvestment projects; guidelines on the remuneration of shareholders, capital structure strategy and financial guidelines; our funding and indebtedness strategy; guidelines for implementation, management and monitoring the capital and investment projects portfolio; annual and multiannual budget, among other matters. Its current members are Luis Henrique Cals de Beauclair Guimarães (Chairperson), Daniel André Stieler, Fernando Jorge Buso Gomes, Manuel Lino Silva de Sousa Oliveira, Shunji Komai and Vera Marie Inkster.

People and Compensation Committee. Responsible for assisting the Board in long-term strategies concerning people; recommending and monitoring the implementation of the guidelines to foster initiatives related to organizational culture, specifically as it refers to diversity, equity and inclusion and people health and safety; defining performance assessment goals for the Executive Committee and other officers directly reporting to the CEO; nominating the CEO, and recommending the succession plan for the Executive Committee and other officers directly reporting to the CEO, including their successors, among other responsibilities. Its current members are João Luiz Fukunaga (Chairperson), Luis Henrique Cals de Beauclair Guimarães, Marcelo Gasparino da Silva and Shunji Komai.

<sup>(2)</sup> Financial Expert

**Sustainability Committee.** Responsible for advising on the sustainability strategy and the integration thereof into our strategic planning, aiming the creation of value, competitivity, and socio-economic and environmental sustainability; our corporate sustainability policies related to safety, environment, health, education and relationship with communities, indigenous peoples and other stakeholders, human rights, communication and institutional relations; the direction of our strategic sustainability indicators and the communication and disclosure thereof, also through our Integrated Report; the guidelines for our adhesion to or permanence in initiatives, technical standards or agreements, in the domestic or international sphere, regarding sustainability matters, that may be under competence of the Board of Directors; guidelines for long-term social and environmental commitments that are under the competence of the Board of Directors; among other responsibilities. Its current members are Rachel de Oliveira Maia (Chairperson), André Viana Madeira, João Luiz Fukunaga and Paulo Cesar Hartung Gomes.

Nomination and Governance Committee. Responsible for assessing and recommending our internal policies and norms regarding the nomination of members of the Board of Directors, Advisory Committees and the CEO, in compliance with the applicable legal requirements and best corporate governance practices; evolution and continuous improvement of our corporate governance practices, also regarding the structure, duties, size and composition of the Board of Directors and the Advisory Committees, aiming at a balance of experiences, knowledge and diversity in the profile of its members; the strategy and guidelines for our corporate governance documents, including Corporate Policies, Bylaws, Code of Conduct and the Internal Regulations of the Advisory Committees and the Board of Directors, among other matters. Its current members are Daniel André Stieler (Chairperson), Marcelo Gasparino da Silva and Rachel de Oliveira Maia.

### **FISCAL COUNCIL**

We have a Fiscal Council established in accordance with Brazilian law. The primary responsibilities of the Fiscal Council under Brazilian corporate law are to supervise management's activities, review the company's consolidated financial statements, and report its findings to the shareholders.

Brazilian law requires the members of a Fiscal Council to meet certain eligibility requirements. A member of our Fiscal Council cannot (i) hold office as a member of the Board of Directors, Fiscal Council or advisory committee of any company that is a competitor of Vale or otherwise has a conflicting interest with Vale, unless compliance with this requirement is expressly waived by shareholder vote, (ii) be an employee or member of senior management or the Board of Directors of Vale or its subsidiaries or affiliates, or (iii) be a spouse or relative within the third degree by affinity or consanguinity of an officer or director of Vale.

Members of the Fiscal Council are elected by our shareholders for one-year terms. The current members of the Fiscal Council and their respective alternates were elected on April 28, 2023, except for the member appointed by the holder of our golden shares, who was elected at the Extraordinary Shareholder's meeting of September 22, 2023. The terms of the members of the Fiscal Council expire at the next annual shareholders' meeting following election. Our Fiscal Council shall be composed of three to five members. The holders of our golden shares are entitled to appoint one member.

The following table lists the current and alternate members of the Fiscal Council.

	Year first		Year first
Current member	elected	Alternate	elected
Márcio de Souza (1)(2)	2022	Ana Maria Loureiro Recart (2)	2023
Heloísa Belotti Bedicks <sup>(2)</sup>	2022	Jandaraci Ferreira de Araujo <sup>(2)</sup>	2022
Paulo Clovis Ayres Filho <sup>(2)</sup>		Guilherme José de Vasconcelos	
-	2023	Cerqueira <sup>(2)</sup>	2023
Raphael Manhães Martins <sup>(2)</sup>	2015	Adriana de Andrade Solé <sup>(2)</sup>	2021
Dario Carnevalli Durigan <sup>(3)</sup>	2023	Adriano Pereira de Paula <sup>(4)</sup>	2022

<sup>(1)</sup> Chairperson

<sup>(2)</sup> Appointed by shareholders of common shares.

<sup>(3)</sup> Appointed by the holder of golden shares. Elected at the Extraordinary Shareholder's meeting of September 22, 2023.

Below is a summary of the business experience, activities and areas of expertise of the members of our Fiscal Council.

MÁRCIO DE SOUZA	1000
Born:	1966
Appointed:	2022
Other current activities and director or officer positions:	Management Director at Caixa de Previdência dos Funcionários do Banco do Brasil – PREVI. Director and Member of the Compensation and Succession Committee of Neoenergia.
Business experience:	Director and Member of the Audit, Ethics and Risks Committee of Embraer. Executive Manager at PREVI.
HELOÍSA BELOTTI BEDICKS	
Born:	1960
Appointed:	2022
Other current activities and director or officer positions:	Member of the Audit Committee of Brasilseg. Director of the MAPFRE Group.
Business experience:	Director of BNDES.  Member of the Fiscal Council of Braskem.  Member of the Fiscal Council of Fundação Boticário.  General Director of IBGC.  Director ACAF.  Member of the ICGN Council.  President of ICGLA.  Director of MAPFRE.  Member of the Advisory Board of the Ethical Fund of ABN AMRO Asset Management.  Member of the Advisory Board of the Center for Sustainability Studies at the Getúlio Vargas Foundation.  Member of the Advisory Board of the BMF&Bovespa's Corporate Sustainability Index (ISE).
PAULO CLOVIS AYRES FILHO	
Born:	1959
Appointed:	2023
Other current activities and director or officer positions:	Independent Alternate Member of the Fiscal Council of Rumo S.A. (since April 2023).
Business experience:	Executive at British American Tabacco (Souza Cruz).
RAPHAEL MANHÃES MARTINS	5
Born:	1983
Appointed:	2015

<sup>(4)</sup> Appointed by the holder of golden shares

Other current activities and	Attorney for Faoro Advogados.
director or officer positions:	Director of OI S.A. – Em Recuperação Judicial.
	Member of the Fiscal Council of COPEL.
	Member of the Fiscal Council of Bradespar S.A.
Business experience:	Director and Member of the Fiscal Council of companies of Grupo Light S.A. Member of the Fiscal Council of OI S.A. – Em Recuperação Judicial. Director of Eternit S.A.
	Member of the Fiscal Council of Cielo S.A. – Instituição de Pagamento. Member of the Fiscal Council of companies of the JHSF Participações S.A. Group.

DARIO CARNEVALLI DURIGAN		
Born:	1984	
Appointed:	2023	
Other current activities and director or officer positions:	Executive Secretary of the Ministry of Finance (since June/2023).  Member of the Board of Directors of Banco do Brasil S.A. (since August/2023).	
Business experience:	Director of Public Policies at Whatsapp (2020 to 2023). Legal Consultant of the Union in São Paulo – Federal Attorney (2017 to 2019).	

### MANAGEMENT COMPENSATION

Under our bylaws, our shareholders are responsible for establishing annually the aggregate compensation for the Board of Directors, Executive Committee, Fiscal Council and Board Committees members. Once the total compensation has been approved at the annual shareholders' meeting, the Board of Directors, with the support of both the Nomination and Governance Committee (CIG) and the People and Compensation Committee (CPR), as applicable, allocates the compensation to each member of the Board of Directors, Executive Committee, Fiscal Council and Board Committees individually. Compensation proposals and policies are prepared with the support of the People and Compensation Committee, which makes recommendations to our Board of Directors regarding the annual global compensation of the executive officers.

As a global company, we require management with a deep knowledge of our business and market and unlimited dedication. Attracting and retaining talent, and engaging and motivating the professionals holding strategic positions, especially our executive officers, is critical for our success.

Our executive compensation proposals are based on the best practices of the global mining companies and large global companies in other similar industries. Our policies for the Executive Committee members consider, for example, short and long variable compensation plans with impact on the financial, security, risks and sustainability KPIs, Stock Ownership Guidelines rules, annual individual performance evaluation process, *Malus* clause and Clawback clause and Policy.

Additionally, several other factors are considered in the determination of executive compensation, such as the directors' and officers' responsibilities, time devoted to their duties, professional competence and reputation, local market practices (in the places we operate) and the alignment of short- and long-term strategies, shareholder returns and the sustainability of the business.

Over the last few years, we have made relevant and significant improvements to our practices with respect to top executives' compensation. These include increasing the importance of ESG factors, reviewing the peer group for total shareholder return (TSR), introducing virtual dividend payments, incorporating the impact of the return on invested capital (ROIC) metric, adjusting the compensation mix with a focus on the long-term incentive (LTI) portion and other evolutions to align more closely with international market practices and the interests of shareholders. These changes aim to create long-term value and sustainable results.

### **EXECUTIVE COMMITTEE**

### **2023 Compensation Reporting**

As of December 31, 2023, we had nine executive officers: the Chief Executive Officer and eight Executive Vice-Presidents. For the year ended December 31, 2023, including severance payments made to former executive officers, the average annual compensation to our executive officers was R\$18.64 million, the highest annual compensation to an executive officer was R\$52.68 million and the lowest annual compensation was R\$6.96 million, all values without taxes. The average annual compensation corresponds to the total aggregate compensation to executives in 2023, divided by the monthly average number of active officers that received compensation during the year 2023, which was 9.06.

For the year ended December 31, 2023, the total compensation related to executive officers' packages is set forth in the table below.

	For the year ended
	December 31, 2023
	(R\$ million)
Annual fixed compensation	30.4
In-kind benefits and pension plans	7.4

Variable compensation	120.4
Other expenses <sup>(1)</sup>	0.8
Total amount recognized in 2023 to active executive officers	158.9
Severance	10.0
Total amount recognized in 2023 to active and former executive officers	168.9

<sup>(1)</sup> Additional compensation (spot payments) related to attraction, retention and incentives for deliveries and initiatives relevant to the company, according to Vale's Executive Compensation Policy

### Principles and components of executive's compensation policy

The executive compensation is based on the principles below:

- Align executives' priorities and efforts with shareholders' vision, constantly striving for balance in stakeholder relations;
- Leverage and reward value creation and sustainable results, with a long-term perspective, considering our
  vision to lead the transition to a low carbon economy, generating social progress and respect for the
  environment;
- Strengthen meritocracy and other forms of performance enhancement, balanced with good management and mitigation of business risks;
- Align our compensation practices to international governances' practices;
- Promote clarity and simplicity; and
- Provide competitive compensation to attract and retain highly skilled executives in the global talent market under appropriate compensation levels pursuant to market practices.

The total compensation for executives is composed by (i) Fixed Compensation, (ii) Short-Term Incentive - Bonus, (iii) Long-Term Incentives - Restricted Share Units (RSU) Matching program and Performance Share Unit program (PSU) and (iv) Private Pension and Benefits standards based on the local market. Additionally, the executives may be individually entitled to additional compensation pursuant to exceptional arrangements approved by the Board of Directors.

The executive's compensation also includes a severance package to be paid after contract termination.

### **Fixed compensation**

Fixed compensation and in-kind benefits include a base salary in cash, paid on a monthly basis, private pension plans contributions, health care, relocation expenses, meal allowance, life insurance, driver and car expenses.

### Variable compensation - Short and Long-Terms Incentives

Variable compensation consists of: (i) Short-Term Incentive – Bonus, based on specific goals for each executive officer and collective goals, all approved by our Board of Directors, and (ii) payments tied to the performance of our shares under two Long-Term Incentives programs, the RSU Matching program and the PSU program.

### **Short-Term Incentive - Bonus:**

- The short-term variable compensation component is based on collective goals and specific goals for each executive, considering economic and financial goals that reflect operating performance, as well as ESG-driven performance goals, directly related to health, safety, risk management and sustainability targets, and other goals related to strategic initiatives such as cultural transformation.
- In the last years, short-term compensation, besides being in line with our ambition to be a leader in low-carbon mining, has included a Risk Management element for all executives and employees, directly connecting it to our goals associated with Health, Safety, Sustainability and Risk Management.

- In 2021, collective goals of Productivity, Vale Production System (VPS) and Cultural Transformation were extended to executives and all senior leadership. Executives working for Security and Risk areas no longer have financial goals, in order to increase focus on health and safety initiatives.
- In 2022, we sought to encourage mutual collaboration based on the key behavior "Sense of ownership", through a model with more relevance in collective goals, related to financial and non-financial indicators, including ESG themes.
- For 2023, we included goals related to capital allocation, safety events related to processes, black people in leadership position and volume guidance besides keeping the cost indicator, among others that make alignment with Vale's ambitions.

### **Long-Term Incentive – RSU Matching:**

- Matching is a program that seeks to retain talents, acts as a lever for executives' shareholding position and encourages the feeling of ownership.
- Under the program, the Executive Committee shall purchase in the market and/or use their own vested shares to accumulate a specific number of shares/ADRs. At the end of a three-year cycle, participants who continue to hold shares/ADRs are entitled to receive a reward in at least the same number of shares/ADRs they hold since the beginning.
- Participation is mandatory for the Executive Committee in the years in which we pay a certain level of cash bonuses. They cannot sell or transfer their shares or ADRs at any time during the vesting period and must observe the Securities Trading Policy in order to sell or transfer Matching program shares after the vesting period.
- The program also includes the payment, during the cycle, of "virtual dividends" of the same net value per share that is distributed to shareholders upon payment of dividends and interest on equity.

### **Long-Term Incentive – PSU:**

- PSU is a program that seeks to align senior management priorities with the shareholders' vision, encourage performance and reinforce a long-term culture, with sustainable development indicators.
- Under the 2023 cycle, the executive officers receive payments tied to our performance, based on: (1) our Total Shareholder Return (TSR) indicator compared to a preselected group of global companies, during the threeyear cliff vesting period and (2) the achievement of long-term ESG targets related to health & safety and sustainability metrics.
- For cycles starting from 2021, PSU is rewarded in shares/ADRs (instead of payment in cash linked to the share price) and including the payment, at the end of each cycle, of "virtual dividends" of the same net value per share that is distributed to shareholders upon payment of dividends/interest on shareholder's equity to the market during the cycles, conditioned to the program performance.
- For cycles starting from 2022, we increased our focus on ESG metrics, changed the weight of this KPI from 20% to 25%.
- For cycles starting from 2023, we revised the relative TSR peer group, adjusting the reward curve and excluding the payment trigger.
- For cycles starting from 2024, the ROIC metric (return on invested capital) will be included.

### **Other Practices:**

- Since 2019, a stock ownership guidelines (SOG) requisite has been introduced, requiring executives to accumulate (through the share-based compensation programs) and maintain ownership of our shares, in an amount equivalent to at least 36 times the monthly fixed compensation for the CEO and 24 times the monthly fixed compensation for other executive officers.
- We also have "Malus" and "Clawback" clauses, according to which the Board of Directors may suspend or request the return of payment of short or long-term variable installments, in the event of exceptionally serious events.

In November 2023, in accordance with the NYSE rules, our Board of Directors approved our Clawback Policy.
 See Exhibit 97 to this annual report.

As such, a large portion of the executive compensation package is at risk, and the mix offered can vary according to the performance achieved and the return to our shareholders (pay-for-performance) in each year.

### Severance package

Our severance packages for qualified terminations may comprise: (i) a lump-sum severance payment, that may vary up to one-half the annual fixed compensation for executive officers and up to the annual fixed compensation for the CEO, paid shortly after the termination date; (ii) a potential non-compete agreement compensation, that may vary up to the annual fixed compensation, to be paid in equal quarterly installments after termination; (iii) payment of any long-term variable compensation grants (RSU Matching and PSU programs), pro-rata considering the time worked in each cycle; and (iv) payment of short-term incentive plan (bonus), to be paid in April following the termination date pro-rata by the time worked during the year.

### Other benefits and payments

Pension, retirement or similar benefits consist of our contributions to Valia, the manager of the pension plans sponsored by us. Social security contributions are mandatory contributions we are required to make to the Brazilian government for our executive officers.

### **BOARD OF DIRECTORS**

As of December 31, 2023, our Board of Directors had thirteen members and one alternate. For the year ended December 31, 2023, the average annual compensation paid to the members of our Board of Directors was R\$1.6 million, the highest annual compensation paid to a member of the Board of Directors was R\$2.75 million and the lowest annual compensation was R\$0.9 million. The monthly average number of members that received compensation during 2023 was 13.2.

In 2023, we paid R\$21.1 million in aggregate to the members of our Board of Directors for services in all capacities, all of which was fixed compensation. We reimburse the members of our Board of Directors for travel expenses related to the performance of their functions.

As of December 31, 2023, the total number of common shares owned by our Board of Directors was 98,797 and by executive officers was 2,174,440. None of our directors or executive officers beneficially owns 1% or more of any class of our shares.

### **FISCAL COUNCIL**

As of December 31, 2023, our Fiscal Council had five effective members and five alternate members. We paid an aggregate of R\$1.7 million to members of the Fiscal Council in 2023. We reimburse the members of the Fiscal Council for travel expenses related to the performance of their functions.

### **BOARD COMMITTEES**

We paid an aggregate of R\$4.1 million to members of our permanent advisory committees in 2023. Since 2023, all committee members are also members of our Board of Directors who are entitled to receive, in addition to the compensation as a board member, compensation for participating in one or more committees.

The compensation amounts described above do not include social security taxes.

### **EMPLOYEES**

The following tables set forth the number of our employees (total, by groups based on the activity performed and by geographic location) as of the dates indicated.

		As of December 31,		
By business	2023	2022	2021	
Iron Ore Solutions	43,090	41,816	44,235	
Energy Transition Metals	15,606	13,318	12,903	
Corporate Activities	8,111	9,382	9,636	
Coal <sup>(1)</sup>	-	-	5,492	
Total	66,807	64,516	72,266	

<sup>(1)</sup> Discontinued operations.

	As of December 31,		
By location	2023 <sup>(1)</sup>	2022 <sup>(1)</sup>	2021 <sup>(1)</sup>
Brazil	55,247	53,341	55,067
North America	6,813	6,565	6,448
Asia	4,416	4,287	4,382
Europe	277	270	279
South America (except Brazil)	41	41	153
Oceania	13	12	10
Africa	-	-	5,927
Total	66,807	64,516	72,266

<sup>(1)</sup> Since January 2017, we include in our total workforce figures all fixed-term contract employees, trainees and employees hired through our affirmative action program for Persons with Disabilities.

We negotiate wages and benefits with a large number of unions worldwide that represent our employees. We have collective agreements with unionized employees at our operations in Brazil, Canada, Indonesia, UK, and Oman.

The total number of third-party employees as of December 31, 2023 was 106,533, reflecting our new classification of third-party employees, which takes into account the total number of mobilized third-party individuals who access Vale's units

### **WAGES AND BENEFITS**

Wages and benefits for Vale and its subsidiaries are generally established on a company-by-company basis. Our benefits policy is aligned with our attraction and retention strategy, in accordance with applicable laws and market practice in the countries where we operate.

We provide a benefits package aimed at ensuring health, wellness, protection and quality of life through the following benefits: private medical and dental insurance for employees and their dependents, life insurance, private pension plans, meal allowance, employee assistance program (EAP), extended parental leave, wellness incentive, and short- and long-term disability benefits.

We establish our wage and benefits programs for Vale S.A. and its subsidiaries, other than Vale Canada. In November 2023, we reached a one-year agreement with all Brazilian unions providing for a salary increase of 4.3%. The provisions of our collective bargaining agreements with unions also apply to our non-unionized employees.

Vale Canada and its subsidiaries also establishes wages and benefits for its unionized employees through collective bargaining agreements. No collective bargaining took place respecting Canadian unionized employees in 2022 or 2023 as the 2021 collective bargaining agreements for Ontario and the 2019 agreements for Voisey's Bay and Thompson are

still valid. Vale Europe Limited negotiated a renewal collective agreement for hourly paid employee at its Clydach operation. For non-unionized employees, Vale Canada undertakes an annual review of salaries and benefits. We provide these employees and their dependents with other benefits, including a flexible health care benefit plan.

### **PENSION PLANS**

Brazilian employees of Vale and of most of its Brazilian subsidiaries are eligible to participate in pension plans managed by Valia. Most of the participants in plans held by Valia are participants in a plan named "Vale Mais," which Valia implemented in 2000. This plan is primarily a defined contribution plan with a defined benefit feature relating to service prior to 2000 and another defined benefit feature to cover temporary or permanent disability, pension and financial protection to dependents in case of death. Valia also operates a defined benefit plan, closed to new participants since May 2000, with benefits based on years of service, salary and social security benefits. This plan covers retired participants and their beneficiaries, as well as a relatively small number of employees that declined to transfer from the old plan to the "Vale Mais" plan when it was established in May 2000.

Most employees within our Energy Transition Metals operations participate in defined benefit pension plans and defined contribution pension plans. The defined benefit plans have been closed to new participants since 2009, and most new employees within our Energy Transition Metals operations are eligible to participate in defined contribution pension plans. In 2023, Vale Canada, as administrator of the Canadian defined benefit pension plans, concluded the purchase of annuity contracts to transfer US\$836 million of pension plan obligations and associated assets.

### PERFORMANCE-BASED COMPENSATION

All Vale parent-company employees may receive incentive compensation each year in an amount based on the performance of Vale, with ranges that are market-based and periodically revised, depending on certain targets set, and the cash generation in each period. Similar incentive compensation arrangements are in place at our subsidiaries.

Qualifying management personnel are eligible to participate in the PSU and RSU Matching Program. See description of these programs under *Management and Employees—Management Compensation—Executive Committee*.

### VI. ADDITIONAL INFORMATION

### LEGAL PROCEEDINGS

We and our subsidiaries are defendants in numerous legal actions in the ordinary course of business, including civil, administrative, tax and labor proceedings. The most significant proceedings are discussed below. Except as otherwise noted below, the amounts claimed, and the amounts of our provisions are stated as of December 31, 2023. See note 28 to our consolidated financial statements for further information.

### LEGAL PROCEEDINGS RELATED TO THE DAM COLLAPSE IN BRUMADINHO

We are engaged in several investigations and legal proceedings relating to dam collapse in Brumadinho, and other investigations and legal proceeding may be brought in the future. We have been actively seeking non-judicial alternatives to promote a more expedited reparation and remediation to the victims and to settle the various legal proceedings relating to the dam collapse. We reinforce our commitment to fair, swift and equitable reparation of all the affected parties, and will vigorously contest proceedings we believe are without merit.

### a) Judicial Settlement for Integral Reparation and other settlement agreements.

On February 4, 2021, we entered into the Judicial Settlement for Integral Reparation with the Government of the State of Minas Gerais, the Public Defender Office of the State of Minas Gerais (*Defensoria Pública de Minas Gerais – DPMG*), public prosecutors of the State of Minas Gerais (*Ministério Público do Estado de Minas Gerais –* MPMG) and federal prosecutors (*Ministério Público Federal –* MPF) for the reparation and remediation of environmental and social damages resulting from the dam collapse.

Pursuant to this agreement, we settled the majority of the claims for socio-economic and socio-environmental damages brought by the State of Minas Gerais and the MPMG under public civil actions before the 2<sup>nd</sup> Public Treasury Court in the city of Belo Horizonte. Under these public civil actions, the authorities were claiming economic and environmental damages resulting from the dam collapse and sought a broad range of injunctions ordering us to take specific remediation and reparation actions. In July 2019, the court decided that we are liable for the damages caused by the dam collapse, and the Judicial Settlement for Integral Reparation settled the quantification of damages. The Judicial Settlement for Integral Reparation does not cover claims for individual damages and any unknown, future and subsequent environmental damages. We have been fulfilling all obligations under the Judicial Settlement for Integral Reparation.

We have also entered into other settlement agreements with public authorities to establish frameworks for individual indemnification of the victims. An affected party or a group of affected parties has the option to pursue individual claims against us directly, or to settle its claims under an expedited out-of-court settlement process based on the framework we agreed with the authorities under these other settlement agreements. These other settlement agreements settled certain other judicial proceedings brought against us by public authorities. See *Overview—Business Overview—Reparation and Remediation Efforts—Brumadinho Reparation and Remediation Efforts.* 

### b) Public civil action and investigation under the Brazilian Anticorruption Law

We are a defendant in a public civil action brought by the MPMG against us, initially filed before a state court in the city of Brumadinho and later transferred to the 1<sup>st</sup> Public Treasury Court in the city of Belo Horizonte, claiming that we had concealed relevant information about the stability of the Brumadinho dam by presenting a false declaration of stability prior to the Brumadinho dam collapse. The MPMG alleges that this has adversely affected oversight by public authorities concerning the stability of the dam and allegedly allowed us to omit relevant information about the dam and its risks. The MPMG claims that this alleged conduct comprises interference with the oversight of public authorities

that is prohibited under the Brazilian Anticorruption Law (Federal Law No. 12,846/2013) and seeks payment of fine and other sanctions.

In this proceeding, the court of Brumadinho had initially granted an injunction requiring us to post a bond in the amount of approximately R\$7.9 billion, which was later reversed by the Court of Appeals of the State of Minas Gerais. In September 2021, the MPMG appealed to revert the decision but, in June 2022, the Court of Appeals of the State of Minas Gerais dismissed the injunction request. As a result, we are currently not obliged to post the R\$7.9 billion bond. This legal proceeding is ongoing, and it is not possible at this time to determine a range of outcomes or to make reliable estimates of the potential exposure. We will continue to vigorously contest this action, which we believe is without merit.

In addition to the public civil action, we were investigated by federal and state public authorities for alleged violations under the Brazilian Anticorruption Law in connection with inspection and monitoring activities of public authorities relating to the Brumadinho dam. At the federal level, in August 2022, the federal public authorities imposed a fine for the alleged conduct approximately R\$86.3 million (the minimum amount provided by law). The fine was imposed under Article 5 of Federal Law 12,846/2013 for alleged obstruction of inspection by public authorities, nonetheless, the decision recognized the non-existence of corruption acts and did not indicate any involvement or tolerance of our top management. We have filed a writ of mandamus at the Superior Court of Justice, seeking an injunction to suspend the decision. In September 2023, our initial request was rejected and we are awaiting a final decision on the writ.

At the state level, in connection with an administrative proceeding initiated by the General Comptroller of the State of Minas Gerais, we filed a writ of mandamus seeking to terminate the proceeding due to its similarity to a public civil action previously brought by the Public Ministry of Minas Gerais (MPMG). In July 2023, the court granted our request, temporarily suspending the state proceeding. However, in October 2023, the Attorney General of the State of Minas Gerais filed an appeal against this decision, and the outcome is currently pending.

### c) Class action in the United States

We and certain of our former executive officers were named defendants in putative securities class action suits, under U.S. federal securities laws, brought before federal courts in New York by holders of our securities. Those complaints were consolidated through an amended complaint brought by the lead plaintiff in October 2019 before the United States District Court for the Eastern District of New York, captioned *In re: Vale S.A. Securities Litigation, No. 19 Civ. 526 (E.D.N.Y.)*. The lead plaintiff alleges that the defendants made false and misleading statements or omitted to make disclosures concerning Brumadinho dam and the adequacy of related risk management programs and procedures.

In May 2020, the court partially denied our motion to dismiss the amended complaint. In March 2022, the court granted the lead plaintiff's motion for class certification. In November 2023, discovery closed and defendants moved to decertify the case as a class action. The decertification motion is pending. In January 2024, plaintiff and the defendants filed premotion conference letters with the court indicating their respective intents to move for summary judgment.

In November 2021, eight related investment funds affiliated with a privately owned asset manager (all of whom are currently part to the putative class discussed above) filed an "opt-out" complaint captioned *Orbis Global Equity LE Fund (Australia Registered) et al. v. Vale S.A. et al., No. 21 Civ. 6590 (E.D.N.Y.)*, that is similar to the class action complaint in all material respects. In August 2022, the defendants moved to partially dismiss the case. In November 2023, the court granted plaintiffs' request to file an amended complaint. In December 2023, defendants moved to partially dismiss the amended complaint, and the motion remains pending.

Given the current status of the actions, it is not possible at this time to determine a range of outcomes or to make reliable estimates of the potential exposure. We will continue to vigorously contest these claims.

### d) Criminal proceedings and investigations

In January 2020, the MPMG brought criminal charges against 16 individuals (including former executive officers of Vale and current and former employees) for a number of potential crimes, including homicide, and against Vale S.A. for alleged environmental crimes. These charges were accepted by the state criminal judge in the city of Brumadinho on February 14, 2020. In October 2021, the STJ annulled the decisions rendered by the state courts on the basis that the facts had to be tried by federal courts, and not state courts. The MPMG appealed to the Federal Supreme Court (Supremo Tribunal Federal – STF) and, in December 2022, the STF confirmed that the case must be tried by a federal court, resulting in the annulment of all decisions rendered by the state court of the city of Brumadinho, including the acceptance of the criminal charges brought by the MPMG.

In September 2019, the federal police concluded an investigation on potential fraud and forgery of documents in connection with the certification of stability of the Brumadinho dam prior to the dam collapse and recommended that the MPF bring criminal actions against us and some of our employees. In November 2021, the federal police concluded an investigation on potential criminal liability for the Brumadinho dam collapse. Case records from both investigations have been sent to the MPF, which may or may not decide to prosecute.

Considering the decision of the STF ruling that federal courts have jurisdiction over the criminal case, on January 23, 2023, the MPF sustained all criminal charges that had been brought by the MPMG in the state proceeding, and, on January 24, 2023, the federal court accepted all the charges. The charges include environmental crimes and one criminal action for crimes against life. We are not defendants in the action concerning crimes against life, as only individuals will be prosecuted. Charges for the environmental crimes cases will be prosecuted divided into two groups, one concerning us and related individuals, and the other concerning TuvSud and related individuals. The defendants in these proceedings have been summoned and will present defenses in the due term. We will continue to vigorously contest these claims.

### e) Public civil actions brought by labor unions

We are a defendant in three public civil actions brought by labor unions before a labor court in the district of Betim, Minas Gerais, claiming that such unions are the legitimate parties to defend the interest of certain employees and outsourced workers represented by the union and who were victims of the dam collapse. The unions request compensation payments ranging from R\$1.5 to R\$3 million for each deceased worker. In one of the public civil actions plaintiffs requested the attachment of R\$471.6 million in our bank accounts, which has been rejected by the court.

In one of the lawsuit filed by a labor union representing 90 deceased workers, the Regional Labor Court considered that the claims had no grounds and decided in our favor. Such decision became definitive in December 2022. There are two other public civil actions ongoing, which we believe are without merit, and we will continue to vigorously contest such lawsuits, in which initial decisions issued by the lower court had ordered us to pay R\$1 to R\$1.5 million per deceased worker.

As a result of that, we expect that the Superior Labor Court, which is responsible for standardizing labor jurisprudence, will rule on the request for compensation for death-related damages, which are the object of the civil lawsuits mentioned above. If the decision of the Superior Labor Court maintains the ruling to pay the compensation, we expect that total financial impact, based on previous decisions, to be approximately R\$168.5 million, in historical value.

### f) Public civil action brought by federal prosecutors regarding our internal policies

We are a defendant in a public civil action brought by the MPF before the 14<sup>th</sup> Federal Court in the city of Belo Horizonte against us, the ANM and the CVM, requesting a judicial intervention on us, until we restructure and improve our internal policies relating to safety and prevention of disasters. The MPF claims that the court appoint a supervisor reporting directly to the court and with managing powers to report any pattern of behavior within Vale that would suggest contempt or carelessness towards environmental or human risks related to mining activities. The MPF has also

requested an injunction to suspend the distribution of our dividends. In November 2020, the ANM, the CVM and we presented defenses, asserting that the injunction and final request are unreasonable, since we have heavily invested in safety and disaster prevention, including with the implementation of new processes and committees. On March 5, 2021, the court dismissed the action, holding that the intervention requested by the MPF in the management and risk assessment of a company would be inadmissible. On April 29, 2021, the MPF appealed this decision. We, the ANM and the CVM filed a response to the appeal, and a decision on such response is still pending. We will continue to vigorously contest this action, which we believe is without merit.

# g) Arbitration proceedings in Brazil filed by shareholders, a class association and foreign investment funds

We are a defendant in six arbitrations filed before the B3 arbitration chamber by: (i) 385 minority shareholders; (ii) a class association allegedly representing minority shareholders; and (iii) foreign investment funds. In these six proceedings, the claimants argue that we were aware of the risks at the Córrego do Feijão mine dam in Brumadinho/MG and failed to disclose necessary information to shareholders, allegedly required under Brazilian laws and CVM rules. Therefore, the claimants seek compensation for alleged losses related to a supposed decrease in our share value. In one of the proceedings filed by foreign funds, the claimants indicate that the estimated amount of the alleged losses is approximately R\$1.8 billion. In another proceeding filed by foreign funds, the claimants estimate the losses at about R\$3.9 billion. We find these claims to be without merit and will continue to vigorously contest them. Five of the six proceedings are still in their early stages, with the parties discussing the appointment of arbitrators. In one proceeding, the Arbitral Tribunal has already been formally constituted, but the case is stayed until the claimants pay their share of the arbitrators' fees. If and when said fees are paid, proceedings will resume, with the discussion between the parties and the Arbitral Tribunal of the draft of the terms of reference. Once the terms of reference are executed, we expect to engage in several preliminary discussions before addressing the merits of the dispute in this proceeding.

### h) Lawsuit brought by the municipality of Brumadinho

On December 2, 2021, the municipality of Brumadinho filed an action against us before the state court in Brumadinho, requesting compensation for property and extra-patrimonial damages suffered by the municipality, as well as and moral damages. The municipality also requested in a preliminary injunction which is pending of judgment, the attachment of assets in the amount of R\$5 billion, as well as monthly payments of approximately R\$3.7 million to compensate alleged financial losses due to the drop in tax revenues following the collapse of the Brumadinho dam. On June 9, 2022, all of the preliminary requests were rejected, as well as the claim for free legal assistance. The municipality filed an interlocutory appeal, which was denied on March 9, 2023. We will continue to vigorously challenge this action, which we believe is without merits.

### i) Public civil action related to individual agreements

On January 15, 2024, a non-governmental organization (*Instituto Raymundo Campos*) initiated a civil public action against us, alleging that we have failed to comply with the term of commitment signed with the Public Defender's Office of the state of Minas Gerais in the out-of-court settlement agreements with the affected individuals and us. The plaintiff is requesting the partial suspension of the effects of the clauses inserted of the individual agreements for compensation for the mental health, and the shift of the burden of proof. In February 2024, the court rejected the preliminary requests, on the basis that it was not possible to assume that the beneficiaries of the agreements did not have due knowledge of the clauses, particularly because they were assisted by their own counsel. Given the preliminary status of the action, it is not possible at this time to determine the impacts of potential outcomes. We will continue to vigorously contest these claims.

### j) Public civil action related to relocation of indigenous community

On January 26, 2022, the MPF filed a request for a provisional remedy against us, requesting that we present a temporary relocation plan for the indigenous community Pataxó, Paraxó Hã Hã Hãe, especially the Naô Xohâ Village, and provide

monthly payments of installation and maintenance allowance to the relocated families. On February 16, 2022, the federal court in the city of Belo Horizonte granted an injunction ordering the temporary relocation of the indigenous community Pataxó, Paraxó Hã Hãe, and the provision of monthly payments by us until definitive settlement of the community. We will continue to vigorously contest this lawsuit, which we believe is without merits.

### k) Other proceedings

We are a defendant in a number of investigations and proceedings brought by individuals, business entities, investors, associations, unions, legislative bodies, non-governmental organizations and other entities seeking remediation and compensation for environmental, property and personal damages resulting from the Brumadinho dam failure, including alleged violations of securities laws. These investigations and proceedings include requests for significant amounts in damages, injunctions, pre-judgment attachment of assets and seizure of our bank accounts.

Other investigations, arbitrations and proceedings relating to the collapse of the tailings dam in Brumadinho may be brought in the future.

### LEGAL PROCEEDINGS RELATED TO THE COLLAPSE OF SAMARCO'S TAILINGS DAM

We are engaged in several legal proceedings relating to the collapse of Samarco's tailings dam in the city of Mariana, in the state of Minas Gerais.

### a) Public civil action brought by federal prosecutors and framework agreements

We are a defendant in several legal proceedings brought by governmental authorities and civil associations claiming socioenvironmental and socioeconomic damages and a number of specific remediation measures as a result of the collapse of Samarco's Fundão dam. Following a decision of the Superior Court of Justice (*Superior Tribunal de Justiça*—STJ), most of these proceedings were consolidated before the 12<sup>th</sup> Federal Court of Belo Horizonte (currently, the 4<sup>th</sup> Federal Court of Belo Horizonte, following an internal reorganization). The two main proceedings were (i) the public civil action brought by the states of Minas Gerais and Espírito Santo, certain federal and state authorities and certain public entities in November 2015 and (ii) the public civil action brought by the MPF in March 2016.

We have entered into two main settlement agreements with the authorities for reparation and remediation of the damages resulting from the collapse of the Fundão dam.

- In March 2016, we, together with Samarco and BHP Brasil, entered into a framework agreement with the federal government, the state governments of Espírito Santo and Minas Gerais and certain other federal and state authorities (the "Framework Agreement" or Termo de Transação e Ajustamento de Conduta –TTAC). Under the Framework Agreement, Samarco, BHP Brasil and Vale created Fundação Renova, an independent foundation to implement reparation and remediation of damages resulting from the collapse of the Fundão dam. The Framework Agreement established 42 socioenvironmental and socioeconomic programs in the region impacted by the Fundão dam breach, and created a governance mechanism for implementation. The agreement has a 15-year term, renewable for successive one-year periods until all the obligations thereunder have been performed.
- In June 2018, Vale, Samarco, BHP Brasil, the MPF, state prosecutors, public defenders and attorneys general, among other parties entered into another framework agreement to improve the governance mechanism of Fundação Renova and establish a process for potential revisions to the remediation programs provided under the Framework Agreement and establishing, among other things, a process for potential revisions to the remediation programs provided under the Framework Agreement based on the findings of experts to be hired by Samarco to advise the MPF (the "June 2018 Agreement" or *Termo de Ajuste de Conduta* TAC Governança). The June 2018 Agreement terminated certain lawsuits, including public civil actions that had been filed by the Brazilian federal government and the states of Minas Gerais and Espírito Santo, and contemplates the future termination of other public civil actions upon agreement over the remediation programs that are current under

- review by experts.
- In January 2020, at the request of the parties, the 12<sup>th</sup> Federal Court authorized the commencement of specific proceedings to address certain topics considered priority and that were not resolved through the governance mechanisms of the framework agreements. For each of these priority topics, the court established specific obligations to be met by public authorities, Fundação Renova, Vale, Samarco and BHP Brasil. Subsequently, the court initiated additional proceedings and may initiate others in the future that may create new obligations to the parties.

In August 2020, the court approved the "Agenda Integrada" program, a settlement agreement among Fundação Renova, the states of Minas Gerais and Espirito Santo and an association of mayors of cities along the Doce river, providing for the allocation of approximately R\$882 million to investments in education, infrastructure, and health in the region impacted by the collapse of the Samarco dam.

In a specific proceeding, the court issued in July 2020 a decision providing guidelines for compensations to be paid to residents of the city of Baixo Guandu, followed by other decisions setting simplified parameters for the compensation of workers (mainly informal workers whose activities are difficult to prove), in at least 35 cities and villages in the states of Minas Gerais and Espirito Santo. These parameters have been reflected throughout other cities along the Doce river, following a court decision issued on October 30, 2021. As of December 31, 2021, 51,202 people had received payments in the states of Minas Gerais and Espirito Santo through this new simplified compensation mechanism. Subsequent court decisions have also determined the inclusion of new categories as eligible for compensation, as well as municipalities not covered for in the Framework Agreement, also expanding the system to the territory of Mariana, which already has its own indemnity matrix, agreed upon in the Public Civil Action filed by Minas Gerais State's Public Attorney's Office. Another decision also determined the payment of compensation for the temporary water deprivation caused by the collapse of the dam, as well as the possibility for people who were indemnified by Fundação Renova to submit claims for complementary indemnity based on the new simplified compensation mechanism. We have appealed and a decision is pending. The Simplified Indemnity System has been closed on September 2023 and Fundação Renova expects to complete the indemnification process in 2024.

In October 2020, the MPF required the resumption of the public civil action due to a deadlock in the engagement of experts to assist the MPF in the review of the existing programs, as contemplated in the June 2018 Agreement. Due to the negotiations mediated by the National Council of Justice, the request has yet to be reviewed by the 4<sup>th</sup> Federal Court (formerly, 12<sup>th</sup> Federal Court). The Framework Agreement provided for a possibility of renegotiation of the Fundação Renova's reparation programs upon the completion of studies conducted by specialist engaged by the Public Prosecutor's Office. The negotiations began in April 2021, and in June 2021 a letter of principles was signed by the companies BHP Brasil, and Samarco and us, as well as by representatives of the Public Prosecutor's Office and other authorities involved. The goal with a potential settlement agreement is to provide a stable framework for the execution of reparation and compensation programs. Currently, discussions on renegotiation are on hold, but the parties expect a resumption in the first quarter of 2024.

On February 24, 2021, public prosecutors of the State of Minas Gerais (*Ministério Público do Estado de Minas Gerais*—MPMG) filed a public civil action against Samarco, BHP Brasil, Fundação Renova, and us, claiming moral damages in the amount of R\$10 billion and requesting an injunction for a judicial intervention on Fundação Renova and, after a transition period, the extinction of Fundação Renova. These requests are based on allegations by the prosecutors of Renova's lack of independence and autonomy, breach of the Framework Agreement and misuse of powers. The injunction has been denied by the court and we will continue to vigorously contest this action, which we believe has no merit. The proceeding is currently suspended, due to a conflict with another proceeding relating to a potential restructuring of Fundação Renova's Internal Organization Management System.

In May 2021, the MPMG filed a public civil action against Renova, Samarco, BHP Brasil and us, claiming that Fundação Renova was deviating from its purpose and promoting false advertising, in an attempt to deceive those affected. These claims have been contested by the companies and the proceeding was suspended in view of the negotiations among the parties, mediated by the National Council of Justice. The stay of proceedings has been lifted, and in October 2023,

a decision was issued partially granting the injunctive relief requested by the MPF. As a result, Renova was mandated to cease all advertising dissemination. Fundação Renova has appealed, and a final decision is pending.

In October 2021, the MPMG initiated a proceeding seeking compensation of approximately R\$2.5 billion from Samarco, BHP Brasil and us, alleging that the companies have not fulfilled the obligations set forth in the June 2018 Agreement that established a process for indemnifying people affected in the city of Mariana. We objected and will continue to vigorously contest this action, which we believe is without merit. In July 2022, a favorable decision to us was issued dismissing the claim, due to MPMG's lack of standing to sue. The MPMG filed an appeal, to which we objected, and a decision is pending.

In March 2023, as part of a proceeding related to a potential increase on the number of territories in the state of Espírito Santo recognized as affected by the collapse of Samarco's Fundão dam and covered by the TTAC, a federal court issued a decision ordering BHP Brasil and us to make judicial deposits in the total amount of R\$10.3 billion, to be split equally between the companies. In April 2023, the Federal Court granted our request for a suspensive effect on the decision that determined this deposit. In August 2023, the judge issued a judicial decision recognizing the existence of new territories impacted by the collapse of the Fundão dam. We promptly filed an appeal against this decision. Subsequently, in October 2023, the appellate court granted a suspension of the ruling, citing the ongoing dispute regarding the extent of damage in these newly identified areas. As a result, the court mandated the collection of expert evidence with respect to these claims. We are actively pursuing all necessary legal actions and remain confident that our existing provisions related to the collapse of Samarco's tailings dam are adequate to fulfill the commitments outlined in the TTAC.

In January 2024, a partial award was issued in the abovementioned public civil action brought by the states of Minas Gerais and Espírito Santo, certain federal and state authorities and certain public entities in November 2015. It partially accepted the requests made by the Public Prosecutors and Public Defenders to impose on Samarco, BHPB and us, jointly and severally, the payment of collective moral damages in the amount of R\$47.6 billion, plus interest from November 5, 2015, and monetary adjustment from the date of the decision. The companies have filed their first appeal against the decision by presenting a motion for clarification, which was partially granted. We intend to file an appeal against the decision.

In February 2024, the MPF filed a public civil action seeking the annulment of the agreements signed in 2021 with Fundação Renova, concerning the compensation for damages caused to the Indigenous Peoples of Espírito Santo, due to alleged defects in their content and form. In March 2024, injunctive relief requested by the MPF was granted to ensure the continued sustenance of emergency subsistence aid payments for the Indigenous Peoples of Espírito Santo at the rate of three minimum wages per household until conditions for economic recovery are restored. Fundação Renova, Samarco, BHPB and we promptly filed an appeal against this decision. Subsequently, the appellate court granted a suspension of the ruling. Samarco, BHP Brasil and we do not agree with the alleged nullity of the agreements, and will vigorously contest this action, which we believe is without merit.

### b) Criminal proceeding

In October 2016, the MPF filed criminal charges before the federal court of Ponte Nova, state of Minas Gerais, against us, certain of our employees and a former officer, among other corporate and individual defendants. The court has dismissed part of these charges but accepted charges of environmental crimes against us and one of our employees relating to an alleged omission in the provision of relevant information of environmental interest, false statements and fraud in a public filing, in connection with the alleged failure to disclose that tailings from our Alegria mine were discharged at the Fundão dam. A criminal proceeding against us and one of our employees is ongoing.

The hearings in this proceeding were concluded in 2023 and parties will file their final written arguments. Following this confirmation, the judge is expected to order the submission of the parties' final written arguments. We cannot estimate when a final decision on the case will be issued. We will vigorously contest this action. If we are criminally convicted, we may be subject to penalties to be imposed by the court, in the proportion to the environmental damage caused and our responsibility. Potential sanctions include fines, suspension of activities, prohibition from entering into contracts

with the public administration, pecuniary obligations to support environmental programs or projects, obligation to remediate environmental damages or maintain public spaces, and obligation to pay compensation to environmental or cultural public entities.

### c) Tax proceeding

In September 2018, the federal tax authorities filed a request before a federal court in Belo Horizonte for an order to Vale's assets to secure the payment of Samarco's federal tax and social security debts, in the amount of approximately R\$11 billion (as of June 2018). In May 2019, a favorable decision was issued dismissing the claim without prejudice, due to lack of procedural interest. The General Attorney for the National Treasury (*Procuradoria Geral da Fazenda Nacional*—PGFN) filed an appeal to the local court, and a decision is pending.

### d) Proceedings to Pierce the Corporate Veil

In the context of the Judicial Reorganization of Samarco, the MPMG and certain financial creditors of Samarco have commenced two lawsuits before 2nd State Court for Corporate Matters of the city of Belo Horizonte (Samarco's bankruptcy court) seeking, among other requests, to freeze our assets (in the capacity of shareholder of Samarco), extinguish the Judicial Reorganization, and pierce the corporate veil of Samarco in order to hold its shareholders, including us, liable for Samarco's prepetition debt. Samarco has approximately R\$50 billion in debt subject to judicial reorganization, of which approximately R\$24 billion are owed to its shareholders (BHP Brasil and us). In November 2022, both lawsuits were dismissed by the 2nd court of the state of Minas Gerais. The MPMG appealed the decision and we vigorously contested the appeal, which we believe has no merit. A decision on this appeal is pending. Samarco's financial creditors also filed motions for clarification against the decision, however, in December 2023, the parties (the creditors, Samarco, BHP and us) formalized an agreement, requesting that the case be dismissed. In January 2024, the agreement was ratified by the court and the case was dismissed. See *Information on the Company—Lines of Business—Other Investments—Samarco Mineração S.A.* 

### e) London Contribution claim

As a result of the collapse of Samarco's Fundão dam, BHP Group Limited (BHP) and another BHP group company are defendants in a legal proceeding filed in 2018, in the courts of England and Wales (the "UK Claims"). BHP already filed the answer to defend the action. In connection with the UK Claims, In December 2022, BHP filed a contribution claim against us. We have presented an application challenging the jurisdiction of the English Court, which was rejected. We have also presented our defense on the merits of the contribution claim. Both the contribution claim and the UK Claim are ongoing, an no decision has yet been made on their merits of either claim. The first phase of the trial for the contribution claim is scheduled to begin in July 2024.

### f) Netherlands proceeding

In March 2024, a court in the Amsterdam granted a preliminary injunction freezing our shares in Vale Holdings B.V., our wholly-owned subsidiary incorporated in the Netherlands, and the economic rights attached to those shares, in guarantee of an amount of approximately €920 million. The freezing orders were issued in anticipation of a legal action to be brought against us by certain Brazilian municipalities and an organization that represents individuals and small businesses that claim to have been affected by the collapse of Samarco's Fundão dam in 2015. The first court event will take place on February 19, 2025. Once summoned, we will review the terms of this action and will present our defense in the due time, and will vigorously contest these claims.

### q) Other proceedings

We have been named as a defendant in a number of private actions, before different state and federal courts in the states of Minas Gerais and Espírito Santo, brought by individuals, business entities, municipalities and other entities seeking remediation and compensation for environmental, property and personal damages resulting from the Fundão

dam collapse. These proceedings include requests for significant amounts in damages, injunctions, pre-judgment attachment of assets and seizure of our bank accounts. We have settled part of these suits and continue to defend in a number of these proceedings.

Samarco is engaged in several other investigations and proceedings claiming damages resulting from the dam collapse. Immediately after the dam collapse, the environmental authority of the state of Minas Gerais and the DNPM (currently, the ANM) commenced an investigation into the causes of the dam collapse and ordered the suspension of Samarco's operations pending the conclusion of these investigations.

### **LEGAL PROCEEDINGS REGARDING OTHER DAMS**

We are involved in a number of other public civil actions in which public prosecutors and other authorities seek to suspend or restrict our operations, obtain injunctions compelling us to implement safety measures at other existing tailings dams, as well as, other proceedings seeking collective compensation due to the evacuation of communities following dams emergency level. Most of these lawsuits were already dismissed as a consequence of several agreements we entered into with public prosecutors and the state of Minas Gerais, but some are still ongoing.

### a) Maravilhas II and III litigation

In October 2017, before the collapse of the Brumadinho dam, public prosecutors of the State of Minas Gerais (*Ministério Público do Estado de Minas Gerais* - MPMG) brought public civil actions challenging our environmental licenses for the construction of the Maravilhas III tailings dam, which is expected to support our operations in the Vargem Grande mining complex, in our Southern System. After the collapse of the Brumadinho dam, the MPMG filed a request for a preventive injunction seeking to discontinue the project, but the request was rejected by the court. This proceeding is still ongoing. If the construction of this dam is interrupted, our ability to resume operations in the mining complex of Vargem Grande could be adversely impacted.

In October 2018, before the collapse of the Brumadinho dam, the MPMG brought a public civil action related to Maravilhas II and III tailings dam seeking, among other requests, an injunction ordering us to refrain from disposing tailings in such dams. The injunction request was initially granted by the court, but in July 2019 the decision was reversed by the Court of Appeals of the State of Minas Gerais. This proceeding is still ongoing.

In April 2019, the MPMG brought a public civil action related to the Maravilhas II tailings dam, requesting injunctions ordering us to (i) refrain from disposing tailings, operating, constructing or making other interventions on the dam; (ii) refrain from increasing the risks of other structures in the mining complex where Maravilhas II is situated; and (iii) review technical studies and other documents related to the dam, and conduct an external audit on the structure. The injunction requests were granted by the state court of the city of Itabirito. The Maravilhas II tailings dam supports our operations in the Vargem Grande complex, which had been suspended since February 2019 and have partially resumed. These proceedings were partially dismissed following a settlement agreement signed by the parties in September 2019. No agreement has been reached regarding the prohibition of measures that could potentially increase the risks of the structure, and the proceeding remains ongoing.

### b) Forquilha V

In December 2021, the MPMG filed a public civil action requesting an injunction to halt the operations of Forquilha V dam, which is part of the Fabrica mining complex, until the review and approval by the public authorities of a new Emergency Action Plan. The suspension of these activities would severely impact the operation of the Fabrica mining complex. These proceedings are in early stages, and the request is still pending judgement. We will vigorously contest this action, which we believe is without merit.

### c) Public civil actions relating to evacuation and removal of communities

We are defendants in three public civil actions brought by the MPMG against us claiming a number of injunction reliefs and socioeconomic damages resulting from the evacuation of communities located in the self-rescue zones of certain of our dams located in Nova Lima, Ouro Preto and Barão de Cocais. Pursuant to settlement agreements celebrated or court decisions, we are required to make monthly emergency payments, and fund temporary housing, transportation, medicines, among other measures, to the affected individuals. In additional to the emergency payments and related measures, prosecutors claim substantial amounts of socioeconomic damages.

On December 15, 2022, the public civil action related to the evacuation of Nova Lima (B3B4) was settled, and a new agreement was signed providing for the compensation and full reparation of the impacts suffered by the affected population and the Municipality of Macacos, in the estimated amount of R\$500 million. Indemnifications for individual damages, however, were excluded from the settlement, and may still be pursued using the parameter of the Term of Commitment with the Public Defender of the State of Minas Gerais. The lawsuit concerning Ouro Preto remains active and ongoing.

On August 18, 2023, the public civil action concerning the evacuation of Barão de Cocais (Sul Superior) was settled following the execution of a settlement agreement for the compensation and comprehensive remediation of the impacts experienced by the affected population and the Municipality of Barão de Cocais. The settlement amount is estimated at R\$528 million. Claims for individual damages were excluded from the settlement and may still be pursued in accordance with the terms of the agreement with the Public Defender's Office of the state of Minas Gerais. Additionally, this agreement resulted in the closure of a civil investigation initiated by public prosecutors, which alleged potential violations or threats to individual and collective human rights in our interactions with the communities and individuals affected by the evacuation prompted by the elevated emergency level of the Sul Superior dam.

On April 24, 2022, the MPMG filed a public civil action claiming, among other requests, full reparation of the alleged damages and socioeconomic impacts caused to the community of Itabira as a result of the "loss of stability" and the consequent increase in the risk of collapse of the Pontal Dam and its dikes. Among the various claims, the request for the freezing of R\$500 million in our accounts was denied, but other claims, including a request to prevent us from entering into new individual agreements with the alleged victims, were granted. We and the MPMG filed an appeal against this decision. While the MPMG's appeal was denied, our appeal was partially granted, specifically regarding the possibility of entering into new individual compensation agreements with the victims and the obligation to pay for the production of expert evidence at this procedural stage. We will continue to vigorously contest this action, which we believe is without merits.

# ENVIRONMENTAL PROCEEDINGS RELATED TO OUR OPERATIONS IN THE STATE OF MARANHÃO

### a) EFC accident - km244

The Maranhão State Environment Department and the Alto Alegre do Pindaré Municipality Environment Department issued several infraction notices against us, due to an accident on November 8, 2023 at km 244 of the Carajás Railroad - EFC. A train carrying 49 TCT fuel wagons (Type A Gasoline, S10 Diesel Oil, and S500 Diesel Oil) derailed, causing a fuel leak and a large fire. We managed to control and extinguish the fire within 24 hours. Authorities attributed several punishable acts to us, including destroying native vegetation, vegetation in APP (Area of Permanent Preservation), air pollution, water pollution, discharging oils or oily substances, soil pollution, and non-compliance with the emergency response plan. The total of the infraction notices issued amounts to R\$278.6 million. We have submitted an administrative defense in all cases and are now waiting for further instructions and judgment.

### b) Stellar Banner accident

Following the accident on February 24, 2020, involving the iron ore carrier MV Stellar Banner operated by Polaris Shipping Co. Ltd., we became a party in administrative, civil and criminal proceedings related to the accident.

In August 2020, the Institute of Environment and Renewable Natural Resources (IBAMA) issued an infraction notice against us for allegedly causing pollution at levels that could result in the destruction of local marine biodiversity. In December 2020, the Navy's Special Prosecutor's Office initiated administrative proceedings against the captain of the vessel, after the investigation conducted by the Brazilian Navy concluded that the captain and Polaris Shipping Co. Ltd. were responsible for the accident. We are acting as assistant prosecutor in these administrative proceedings. All administrative proceedings are still in the procedural instruction stage.

As previously reported, in December 2020, the MPF filed a public civil action against us, seeking compensation for the alleged environmental damage and reimbursement of the expenses incurred by public authorities. Such action is still in the discovery phase.

In April 2022, the MPF filed a criminal lawsuit before the Federal Court against the carrier's captain, Polaris and us, for alleged pollution crime by means of the unauthorized dumping of oily waste. In November 2023, the court accepted the complaint against us for the alleged crime of pollution by discharging oil into the sea. We have been vigorously defending in these proceedings, primarily on the basis that we have no standing to be sued and should not be held liable for the incident.

### LEGAL PROCEEDINGS SEEKING SUSPENSION OF CERTAIN OPERATIONS IN THE STATE OF PARÁ

### a) Suspension of environmental operating licenses of Sossego and Onça Puma

In February 2024, Environment and Sustainability Agency of the State of Pará (SEMAS) suspended the operating licenses of the Sossego operations in Canaã dos Carajás and the Onça Puma operations in Ourilândia do Pará, due to alleged non-compliance of socioeconomic conditions. We promptly challenged these suspensions by filing two lawsuits before state courts in Pará. In both cases, preliminary injunctions were granted, effectively reinstating the validity of the environmental licenses, allowing both projects to continue their operations. The state of Pará has appealed these decisions. On April 2, 2024, the TJPA suspended the injunction that allowed Onça Puma to continue to operate, and on April 15, 2024, the TJPA suspended the injunction that allowed Sossego to continue to operate. We will continue to vigorously contest these proceedings, which we believe are without merits.

### b) Settlement Agreements and Legal Proceedings Involving Indigenous Communities

Since 2012, the MPF and associations representing indigenous peoples Xikrin do Cateté and Kayapó, located in the state of Pará, have brought various legal proceedings against us seeking monetary compensation and a broad range of injunctive reliefs as a result of alleged irregularities in the licensing process for certain of our operations or alleged impact of our iron ore and Energy Transition Metals mining activities on these communities. These legal proceedings involved our Onça Puma nickel operations, S11D iron ore operations, Salobo copper operations, and Alemão copper project.

In December 2021, we entered into a settlement agreement with the Xikrin do Cateté community, and in February 2022, we entered into a settlement agreement with the Kayapó community, pursuant to which we agreed to provide certain social and economic compensation to these communities. The settlement agreement with the Xikrin community was approved by the court responsible for the Onça Puma, S11D and Salobo projects lawsuits. In October 2022, the settlement agreement with the Kayapó community was approved by the court responsible for Onça Puma lawsuit. In March 2023, the settlement agreement with the Xikrin community was approved by the court responsible for the Alemão Projects lawsuit. Approval is still pending for the Ferro Carajás project.

In August 2022, the Xikrin Indigenous community of TI Bacajá appealed the decision. We presented our response and a decision on the appeal is now pending.

We continue to negotiate with the MPF the terms of the environmental compensation and environmental programs in connection with Onça Puma litigation.

# LEGAL PROCEEDINGS SEEKING COMPENSATION IN CONNECTION WITH THE BELO MONTE HYDROELECTRIC PROJECT

In January 2024, we became aware of a Public Civil Action initiated by indigenous associations, sponsored by the former lawyers of the Xikrin do Cateté Indigenous Community before the Federal Court of Redenção, in the state of Pará. In addition to us, other companies and public entities have been named in this lawsuit, which allegedly stems from the construction of the Belo Monte Hydroelectric Project. We do not have a direct relationship with the Juruna, Arara, and Xikrin do Bacajá Indigenous Communities, although we are currently appealing in litigation with the latter in the Xikrin/Salobo case.

This case reiterates the arguments made in the Xikrin/S11D case, adapted to the context of an energy project. The Juruna, Arara, and Xikrin do Bacajá indigenous communities claim to have suffered environmental and social impacts due to the project's implementation, and request the payment of a monthly sum equivalent to 50% of the amount owed to public entities, claiming an alleged right to share in the results of the energy exploitation. These communities are also seeking payment for collective moral damages, and various procedural demands, such as the reversal of the burden of proof and the imposition of a fine for failing to comply with an injunction.

The claims from the indigenous communities are based on the assertion that the energy project occupies an area belonging to the Juruna, Arara, and Xikrin do Bacajá indigenous territories. This occupation allegedly harms them by preventing the use of this land, and therefore the communities should share in the profits of the energy exploitation. The total amount of the lawsuit, as claimed by plaintiffs, is R\$10 billion. We have not yet been summoned to appear in this case, and when we are we will present our defense and contest the claims.

# LEGAL PROCEEDINGS SEEKING CANCELLATION OF LICENSES OR SUSPENSION OF OPERATIONS IN THE STATE OF MINAS GERAIS AND ESPÍRITO SANTO

### a) Mar Azul, Tamanduá and Capão Xavier litigation

In June 2020, a civil association that represents owners of properties located in the proximities of the Mar Azul, Tamanduá and Capão Xavier mines brought a public civil action against the state of Minas Gerais, the ANM and us, before a federal court in the state of Minas Gerais, requesting the cancellation of our mining and environmental licenses to operate the Mar Azul, Tamanduá and Capão Xavier mines in our Southern System. Plaintiff also filed for an injunction to suspend such environmental licenses and, consequently, our operations at these mines, alleging, among other matters, that our mining activities at these mines are contaminating water springs in the region. We submitted a response to this request for injunction and the lower court issued a decision declaring the court's lack of jurisdiction and submitted the case to the Belo Horizonte state court. The plaintiff filed an appeal, which was rejected. The case was sent to the State court. We will continue to vigorously contest this action, which we believe is without merit. Our mining operations at the Mar Azul and Tamanduá mines are currently suspended, and the production at the Capão Xavier mine is approximately 6.5 million metric tons on an annual basis.

### b) Viga litigation

In September 2020, the municipality of Jeceaba, in the state of Minas Gerais, filed a public civil action before the local court against us. Under this proceeding, the court has granted an injunction determining that we refrain from (i)

disposing tailings in Dam 7, a tailings dam located at our Viga mine in the Southern System, without the required location and operating permits, and (ii) carrying out works at Dam 7 without the required construction permit. In December 2020, the location and operating permits for Dam 7 were issued in a preliminary decision subject to immediate appeal on a separate claim. In November 2021, we entered into a settlement agreement with the municipality of Jeceaba, ratified by the court, pursuant to which such municipality agreed to issue the required construction permit for Dam 7, partially resolving the civil action's claims, as we now have the required permit to carry out works at Dam 7. The public civil action continued, regarding the other requests regarding the disposing of tailings in Dam 7 about compensatory measures and safety standards of the structure, as well as compensation claims. We signed an agreement with the municipality of Jeceaba to settle this matter by paying R\$30 million, and such agreement is pending court approval.

### c) Pelletizing plant 8 - Tubarão litigation

In September 2019, a civil association brought a public civil action against us, before a state court in Vitória, state of Espírito Santo, claiming that the licensing process for the expansion of our operations at the Tubarão Complex failed to fulfill formal requirements and consider environmental impacts; and established emission parameters different than the ones that had been set forth in the relevant Environmental Impact Study. In this proceeding, the plaintiff filed for an injunction seeking the suspension of Tubarão Complex operating license. We filed our defense and in October 2020, and the court rejected plaintiff's request for the injunction. The court has also appointed an expert to prepare a technical report and notified the public prosecutors.

### d) EFVM railroad litigation

In March 2021, the Legislative Assembly of the State of Minas Gerais filed a public civil action before the 13<sup>th</sup> Federal Court of Minas Gerais alleging that the third amendment to the concession agreement of the Vitória-Minas Railroad (EFVM), which renewed the EFVM's concession, is null and void, and requesting an injunction to either: (i) suspend the effectiveness of the third amendment to the concession agreement, or (ii) suspend the payment by us to the Federal Government, until a final decision. In April 2021, the court issued a decision favorable to us, extinguishing the lawsuit based on the merits. The plaintiff filed an appeal and a decision on the appeal is pending.

### e) Environmental matters relating to Tubarão Port

In 2018, we entered into an environmental agreement with the MPF, the public prosecutors of the State of Espírito Santo (*Ministério Público do Estado do Espírito Santo – MPES*) and environmental authorities of the State of Espírito Santo (*Secretaria de Estado de Meio Ambiente e Recursos Hídricos – SEAMA and Instituto Estadual de Meio Ambiente e Recursos Hídricos – IEMA*) to enhance control over atmospheric emissions at Tubarão Port and pelletizing plants. In November 2021, we filed a request for an extension of the deadline to meet certain targets under the agreement until 2024, considering that the initial targets had been impacted by the COVID-19 pandemic. Our extension request was granted in May 2023, with the validation of the MPES as to the targets deadline.

In July 2006, the National Association of Friends of the Environment (ANAMA) filed a class action against us, the State of Espírito Santo, the Environmental Agency of the State of Espírito Santo (IEMA), the Municipality of Vitória, the Federal Union, and the Brazilian Environmental Agency. The ANAMA sought compensation for pollution we had allegedly caused in the Metropolitan Region of the Municipality of Vitória. As reported in our annual report on form 20-F for prior years, in 2018, we entered into a settlement agreement that established major investments to improve control over atmospheric emissions at Tubarão Port and pelletizing plants. This agreement halted the continuation of the lawsuit. Despite the conclusions of the judicial technical evidence and the execution of the agreement, in November 2023, the court ordered that we submitted complementary technical evidence to assess our contribution to the air quality of the metropolitan region of Vitória, in the State of Espírito Santo. We have appealed and a decision on the appeal is pending.

### f) Public Health System lawsuit

In September 2013, an individual filed a collective action against us and another steel company before a federal court in the state of Espírito Santo, claiming that the companies are responsible for air pollution in the metropolitan region of the city of Vitória that causes respiratory and cardiovascular diseases and, therefore, generates expenses for the Brazilian Public Health System (SUS), that should be reimbursed by those companies. In this lawsuit, the plaintiff filed for an injunction to compel the companies to submit technical studies regarding the alleged connection between the air pollution and the diseases, as well as expenses with health treatments and the cost of infrastructure and medication. The plaintiff is requesting that the companies indemnify the SUS for expenses arising from the treatment of illnesses supposedly caused by the atmospheric pollution.

In November 2022, the federal court found that there was no legal federal interest in the case, and the case records were remitted to the state court in Vitória. In March 2023, we were summoned, and we presented our respective defenses in November 2023.

### g) Public civil action related to artesian wells

In May 2017, a non-governmental organization (Associação Juntos SOS Espírito Santo Ambiental) initiated a public civil action against us before the Federal Court of the State of Espírito Santo, challenging our authorizations to exploit groundwater from artesian wells in the Tubarão complex, based on a new regulation for obtaining authorizations that had been issued at that time. The NGO is demanding that we submit new water quality analyses and make improvements to the sanitary treatment systems. The lawsuit is currently awaiting the start of the expert phase. Given the preliminary stage of the action, it is not possible at this time to determine the impacts of potential outcomes.

### **ITABIRA SUITS**

We are a defendant in two separate actions brought by the municipality of Itabira, in the Brazilian state of Minas Gerais. In the first action (*ação civil pública*), filed in August 1996, the municipality of Itabira alleges that our Itabira iron ore mining operations have caused environmental and social harm, and claims damages with respect to the alleged environmental degradation of the site of one of our mines, as well as the immediate restoration of the affected ecological complex and the performance of compensatory environmental programs in the region. The damages sought, as adjusted from the date of the claim, amount to approximately R\$11,771 million. An expert report favorable to us has been issued, but the court granted the municipality's request for additional expert evidence. The preparation of this additional expert evidence is pending, and the action is suspended until conclusion.

In the second action, filed in September 1996, the municipality of Itabira claims the right to be reimbursed for expenses it has incurred in connection with public services rendered as a consequence of our mining activities. The damages sought, as adjusted from the date of the claim, amount to approximately R\$11,746 million. This proceeding was suspended for a settlement negotiation but has resumed its normal course as the parties have not reached an agreement, and the evidence production phase will follow. We believe these suits are without merits and will continue to vigorously contest them.

### **MINISTRY OF LABOR PROCEEDING**

In February 2015, following an inspection in the facilities of a company that provided transportation services to us between our mines Mina do Pico and Mina de Fábrica in the state of Minas Gerais, the Ministry of Labor determined that this transportation company had failed to comply with certain obligations relating to health, safety, overtime and other labor matters. By adopting a broad interpretation of the law, the Ministry of Labor concluded that its employees were working in conditions similar to slavery. Upon learning of the findings, we promptly remediated the problems, and we eventually terminated the agreement with the transportation company. Nevertheless, the Ministry of Labor commenced two administrative proceedings against us, one alleging illegal outsourcing and another alleging that the

illegally outsourced employees were working in conditions similar to slavery. In December 2018, the regional labor court upheld our annulment action and confirmed that the outsourcing of the transportation services in this case was lawful. However, in March 2019 the courts confirmed administrative decision that determined that our service provider had employees in conditions similar to slavery. We have appealed this decision and will continue to contest it vigorously.

### **OTHER LABOR PROCEEDINGS**

In 2014, a labor union representing railroad workers in the state of Minas Gerais filed a public civil action against us requesting an injunction to order us to replace the single-conductor operating system (one conductor per train) with a dual-conductor system, among other requests, based on health and safety work conditions, subject to the imposition of a fine to be determined by the court. After initially obtaining a favorable decision, the Labor Court of Appeals and the Superior Labor Court (TST) ruled against us. We have appealed, and a decision is currently pending.

In 2017, a labor union representing railroad workers in the state of Maranhão and the Labor Prosecutor's Office of the state of Maranhão (MPT-MA) also filed public civil actions against us, requesting an injunction to order us to replace the single-conductor operating system with a dual-conductor system, among other requests, also based on health and safety work conditions. The actions in Maranhão are being processed jointly, and the hearing to close the evidence production phase scheduled for March 2024.

In 2014, the Labor Prosecutor's Office of the state of Pará (MPT-PA) filed a public civil action against us, challenging the legality of a provision in our collective bargaining agreements that exempts employees with higher education from mandatory timekeeping. The MPT-PA argued that this clause is unlawful, discriminatory, and financially detrimental to employees by not compensating them for overtime. The court initially ruled against us, invalidating the clause and ordering collective moral damages. In February 21, 2024, the Superior Labor Court overturned the lower court's decisions, upholding the validity of the clause and dismissing the action as unfounded. We are currently waiting for final judgment on this decision.

### **CLAIMS INVOLVING OUR PARTICIPATIVE SHAREHOLDERS' DEBENTURES**

At the time of the first stage of our privatization in 1997, we issued Brazilian law governed debentures known in Brazil as "debêntures participativas" to our then-existing shareholders.

Our participative shareholders' debentures are governed by a debenture deed, which provides that premium payments are due once sales volumes at reference assets attain specified thresholds. We have made all payments in compliance with applicable provisions of the debenture deed and the privatization prospectus (*edital*). Certain holders of our participative shareholders' debentures have brought claims against us, alleging that premium payments should have been triggered by production volumes, rather than sales volumes. If successful, these claims would affect the timing of premium payments, and may require us to recognize one-time payments to the claimants based on the initial premium payments that were allegedly owed and not paid. We believe that these claims are meritless, and do not recognize any obligation to make premium payments prior to the time specifically provided by the debenture deed. We have in the past, and intend to continue to, vigorously defend our position with respect to these claims through all available means.

### **PATENT BREACH CLAIM**

In November 2023, a former employee filed a lawsuit against us before the First Civil Court of Vitória, seeking damages of approximately R\$13.5 billion. The plaintiff alleges that we unduly used and benefited from a patent (registered in our name with the National Institute of Industrial Property - INPI) of a technology that he allegedly invented while working for us in Vitória, in the state of Espírito Santo. In October 2007, the plaintiff initiated preliminary proceedings against us to produce technical evidence of our use of the patent and to calculate our alleged profits from such use. In March 2016, a court-appointed expert submitted a technical report, estimating our economic benefit from using the patent at approximately US\$5.5 billion. In March 2018, the court accepted our argument that new expert evidence was needed

due to the expert's lack of technical expertise. The plaintiff appealed this decision, and the Court of Appeals of the State of Espírito Santo is currently reviewing the appeal. Throughout these proceedings, we have strongly contested both the plaintiff's claims and the accuracy of the economic benefits estimated by the court-appointed expert. We believe that this suit is without merit, and we will continue to defend it vigorously.

### **TAX PROCEEDINGS**

We and our subsidiaries are defendants in numerous tax proceedings. The most significant proceedings are discussed below. Except as otherwise noted, the amounts stated below are the total amounts claimed under the proceedings (including remote, possible and probable losses), stated as of December 31, 2023. We recognize provisions for probable losses, for which a reliable estimate can be made, based on reports and technical assessments and on management's assessment. See note 8.d, 8.e and 28 to our consolidated financial statements for further information.

### a) CFEM-related proceedings

We are engaged in numerous administrative and judicial proceedings related to the mining royalty known as CFEM. For more information about CFEM, see *Information on the Company—Regulatory Matters—Royalties and Other Taxes on Mining Activities*. These proceedings arise from assessments by the ANM (former DNPM), which main discussions involve the deduction of taxes, insurance and transportation costs indicated in the corresponding invoice of CFEM payments, in addition to CFEM charges on pellet sales and the revenues from sales made by our foreign subsidiaries. The aggregate amount claimed in the pending assessments is approximately R\$10.3 billion, including interest and penalties through December 31, 2023.

We are contesting these claims using all the available means under Brazilian law, including challenges in administrative tribunals and in the judicial courts. We have received some favorable and unfavorable decisions, and such decisions have not yet become final.

### b) ICMS tax assessments and legal proceedings

We are engaged in several administrative and court proceedings related to charges of Goods and Services Tax (ICMS) and corresponding fines by the tax authorities of different Brazilian states. In these proceedings, the main allegations of the tax authorities are: (i) undue tax deduction; (ii) failure to comply with certain accessory obligations; (iii) tax's incidence on the transportation of goods between the same taxpayer's establishments; (iv) incidence of ICMS on electricity purchases, (v) differences of ICMS tax rates (DIFAL), and (vi) ICMS on our own transportation activities. As of December 31, 2023, the aggregate amount claimed in these proceedings was approximately R\$3.8 billion.

Regarding item (vi) above, the tax authorities of the State of Minas Gerais allege that we should have paid ICMS and corresponding fines. We understand that this activity is not subject to ICMS because the ore is transported by us to our own facilities. In December 2018, the judicial court issued a final decision in our favor concerning the tax assessment covering activities in 2009 and 2010. Regarding activities occurred in 2011, 2012 and 2013, the approximate amount in dispute is R\$1.2 billion (included in the amount mentioned above). The State of Minas Gerais has filed appeals before the Superior Court and its judgement is still pending. We also expect a favorable outcome in this case.

There is a criminal proceeding involving former officers of our subsidiary MBR, alleging the alleged practice of ICMS tax evasion with respect to ore re-sieving activity in MBR port facilities. In January 2024, the court issued a decision, stating that there was no crime, acquitting the defendants. Considering that no appeal has been filed, the decision has become final.

### c) Income Tax Litigation

### c.1) Litigation on Brazilian taxation of foreign subsidiaries

In 2003, we filed for a *writ of mandamus* to prevent Brazilian corporate income tax (*Imposto sobre a Renda das Pessoas Jurídicas* - IRPJ) and social contributions on the net income (*Contribuição Social sobre o Lucro Líquido* - CSLL) taxation on the profits of our non-Brazilian subsidiaries and affiliates.

The Brazilian Federal Government has filed various administrative and judicial proceedings against us claiming that we must pay IRPJ and CSLL on the profits of our non-Brazilian subsidiaries and affiliates in relation to the 1996 and 2008 fiscal years.

In 2013, we significantly reduced the amount in dispute by participating in the REFIS-TBU, a federal tax settlement program for payment of amounts relating to IRPJ and CSLL on profits of subsidiaries abroad from 2003 to 2012 fiscal years. Under the REFIS-TBU, we paid R\$5.9 billion in 2013, and we have been paying the remaining R\$16.3 billion in monthly installments, bearing interest at the SELIC rate. SELIC is a variable interest rate, established by the Brazilian central bank, used to update federal tax obligations in Brazil. As of December 31, 2023, the remaining balance was R\$10 billion, to be paid in 58 further installments.

The discussion regarding the period between 1996 to 2002, and the tax impacts in 2005, which had not been included in REFIS, was resolved in our favor in a final decision of the Federal Tax Court of the state of Rio de Janeiro. This decision determined the full cancellation of the debt in the amount of R\$2.3 billion (as of December 2019).

In 2014, the STJ issued us a favorable decision in the proceeding that had been initiated by us in 2003 The Brazilian Federal Government filed an appeal before the Federal Supreme Court (*Supremo Tribunal Federal* – STF), which was rejected in March 2021. The Brazilian Federal Government filed a new appeal, and a decision is pending.

### c.2) Litigation related to the deduction of CSLL from the taxable income

In 2004, a final decision of the STJ granted us the right to deduct the amounts we had paid as CSLL from our taxable income. In 2006, the Brazilian federal government filed an action (*ação rescisória*) against us, seeking to overturn the 2004 decision. After multiple appeals, in November 2019, the Federal Court of Appeals (*Tribunal Regional Federal* - TRF) reversed the 2004 decision. Despite our appeals, we have decided not to deduct the CSLL from our taxable income for the year 2018 and subsequent years. We and the federal government have filed appeals, and final decision is pending.

In November 2020, we received a tax assessment of IRPJ relating to deductions of CSLL from our taxable income for the years 2016 and 2017. As of December 31, 2023, the amount in dispute was R\$2.9 billion, in addition to a R\$549 million reduction in our tax losses with a tax impact of R\$137 million, excluding fines and interest, totaling R\$3.03 billion. We believe that this collection is without merits and that the penalties are undue. We filed an administrative appeal, which was partially granted to reduce the amount of the tax assessment. Both parties have filed additional appeals, and a final decision is pending.

In December 2021, we received a tax assessment for the collection of IRPJ relating to deductions of CSLL from our taxable income for the 2011 to 2013 fiscal years. As of December 31, 2023, the amount in dispute was R\$6.5 billion, in addition to a R\$3.2 billion reduction in our tax losses with tax impact of R\$802 million, excluding fines and interest, totaling R\$7.3 billion. In 2022, we obtained a favorable decision at the first administrative level, however a final decision is still pending. We believe this charge is without merit, as the claim is time-barred.

In February 2023, the STF ruled on two appeals with an impact on all taxpayers. These appeals concern the length of time for which a court decision on a tax matter would remain valid if the STF had subsequently issued a contrary decision. As a result of these rulings, we have recorded an impact of R\$885 million, regarding the tax assessment related to the period of 2016 and 2017. We understand that the tax assessment related to the fiscal years 2011 to 2013 is not impacted by this judgement, as it is time-barred.

For more information on uncertain tax positions, see note 8.e to our consolidated financial statements.

### c.3) Assessment related to interest on shareholders' equity

We received tax assessments for the collection of IRPJ and CSLL for the 2017 and 2018 fiscal years. The tax authorities disregarded the deduction of interest on shareholder's equity (*Juros sobre Capital Próprio* - JCP) on the grounds of alleged violation of the accrual basis of accounting and non-compliance with certain deductibility requirements. As of December 31, 2023, the amount in dispute was R\$6.6 billion, in addition to a R\$2.1 billion reduction of our tax losses with the tax impact of R\$699 million excluding fines and interest, totaling R\$7.3 billion. We are challenging these assessments before the administrative court. Although a favorable administrative decision was issued with respect to 2018, an unfavorable one was issued for 2017. Both parties have appealed, and final decisions are still pending.

### c.4) Transfer pricing tax assessment

We received tax assessments charging IRPJ and CSLL for the period of 2015 to 2018. Tax authorities claim that we have unduly deducted intermediation costs from the transfer pricing basis related to iron, ore pellets, copper and manganese sales to our foreign controlled company. As of December 31, 2023, the amount in dispute is R\$7.9 billion, in addition to a R\$7.3 billion reduction of our tax losses in 2015 to 2018 with tax impact of R\$2.5 billion, excluding fines and interest. totaling R\$10.4 billion. We are challenging these assessments before the administrative court. After unfavorable decisions at the first administrative level, we have appealed, and final decisions are pending.

We may receive similar tax assessments for other fiscal years. For more information on uncertain tax positions, see note 8.e to our consolidated financial statements.

### c.5) Proceeding related to income tax paid abroad

We are a party in an administrative proceeding charging IRPJ in the amount of R\$2.5 billion as of December 31, 2023 due to the partial approval of the tax offset for the year 2016. Tax authorities allege that we have failed to comply with the applicable rules relating to the offset in Brazil of income taxes paid abroad. We believe that this charge is without merit, and we are contesting it at the administrative level. Our appeal has been partially granted in the first administrative level, and we will contest the part that has been unfavorable to us. For more information on uncertain tax positions, see note 8.e to our consolidated financial statements.

### c.6) Proceeding on expenses deductions involving Renova

We have received tax assessments charging IRPJ and CSLL in relation to the 2016 and 2018 fiscal years. The tax authorities allege that the deductions of expenses relating to Fundação Renova are improper, as such expenses are not necessary for our own operations. As of December 31, 2023, the amount in dispute is R\$676 million, in addition to a R\$385 million reduction of our tax losses with the tax impact of R\$131 million, excluding fines and interest, totaling R\$807 million. We appealed, and the decision at the first administrative level was unfavorable, however a final decision is still pending. We understand that this assessment is without merit, since we are strictly liable for these obligations, which arise from the Samarco Framework Agreement(TTAC) and from our status of shareholder of Samarco. We may receive similar assessments. For more information on uncertain tax positions, see note 8.e to our consolidated financial statements.

### c.7) Assessment related to goodwill deduction

We have received tax assessments for the collection of IRPJ and CSLL related to fiscal years 2013 and 2019, due to the disregard of the deduction of goodwill amortization expenses related to the merger into Vale S.A. of entities we had acquired. We understand that this assessment is without merits, since we are compliant with the prevailing law, which provides that the goodwill amortization expenses can be deducted from the taxable income if the invested and investor entities are merged. Tax authorities allege that we have failed to comply with certain applicable rules relating to the goodwill amortization.

We are discussing the charges at the administrative level and the amount under discussion is R\$2.6 billion as of December 31, 2023, in addition to a R\$1.08 billion reduction of our tax losses with tax impact of R\$320 million, without fines and interest, totaling R\$2.9 billion.

### d) Assessments and legal proceedings related to PIS/COFINS tax credits

We have received several tax assessments from the Brazilian federal tax authority contending that we incorrectly claimed PIS and COFINS tax credits. PIS and COFINS are taxes imposed by the Brazilian government on our gross revenues. Brazilian tax legislation allows taxpayers to use PIS and COFINS tax credits, such as those related to the acquisition of inputs for the production process and other items. Tax authorities claim, mainly, that (i) some credits were not related to the production process, and (ii) we have not submitted adequate evidence of the right to use the tax credits. We are contesting these tax assessments in the administrative and judicial levels. The total amount in dispute is R\$10.7 billion as of December 31, 2023.

### e) Fines resulting from the rejection of federal tax offsets

We are engaged in several assessments from the federal tax authorities imposing fines of 50% on the amount of the rejected offsets to pay federal tax debts. The federal tax authorities allege that these offsets were made with improper tax credits. We are challenging these assessments and the tax offset rejection in other proceedings. In March 2023, the STF decided in the leading case applicable to all taxpayers that the fines are unconstitutional. After this STF decision, we expect that these fines will be cancelled. As of December 31, 2023, the total amount of fines imposed under these assessments was R\$3 billion.

### f) Criminal litigation on ISS on port services at TIG

In July 2021, state prosecutors in the state of Rio de Janeiro initiated a criminal lawsuit against former MBR officers before a criminal court alleging supposed tax evasion of service taxes (*Imposto Sobre Serviço* - ISS) levied by the municipality of Mangaratiba on port cargo handling services at the Terminal Ilha Guaíba (TIG), located in Mangaratiba. In February 2023, one of the former officers was summoned and presented his defense. The lawsuit is at an early stage, currently waiting for the summon of the others former directors to present their defense to seek the case dismissal. We believe this proceeding is without merit.

### g) Other tax proceedings

See note 28 to our consolidated financial statements for additional information about these and other tax proceedings in which we are involved, including certain administrative and judicial proceedings relating to the collection of ISS by Brazilian municipalities.

### **UPDATES ON OTHER PROCEEDINGS**

As reported in our annual report on Form 20-F for prior years, we were involved in two public civil actions filed in March 2022 by the labor prosecutor's office of the state of Pará before the labor court of Marabá and Parauapebas. The lawsuits were related to work safety measures and access to Self-Rescue Zones of the Mirim and Pera Jusante dams, in the Carajás complex, and also requested compensation for damages. We have entered into agreements, that have been ratified by the courts and settled the two lawsuits, under which we committed to various obligations, including the payment of R\$5 million in each case, which has already been made. As of the date of this report, the lawsuit relating to the Mirim dam has been closed. A final decision has also been issued in the lawsuit related to the Pera Jusante dam, and we are currently waiting for it to become unappealable.

As also previously reported, in May 2020, public prosecutors of the State of Minas Gerais (*Ministério Público do Estado de Minas Gerais* - MPMG) presented criminal charges against us and one of our employees alleging that we had

committed environmental crimes through an environmental intervention carried out in our mineral development center located in the city of Santa Luzia, in the state of Minas Gerais, without legal authorization, which allegedly led to the suppression of tree specimens. In May 2023, the court acquitted us of all crimes charged, but upheld the conviction of the employee for one crime. We will appeal from this decision.

### **COMPANY OBJECTIVES AND PURPOSES**

Our corporate purpose is defined by our bylaws to include:

- the exploration of mineral deposits in Brazil and abroad by means of research, extraction, processing, industrialization, transportation, shipment and commerce of mineral goods;
- the building and operation of railways and the provision of our own or unrelated-party rail traffic;
- the building and operation of our own or unrelated-party maritime terminals, and the provision of shipping activities and port services;
- the provision of logistics services integrated with cargo transport, including inflow management, storage, transshipment, distribution and delivery, all within a multimodal transport system;
- the production, processing, transport, industrialization and commercialization of any and all sources and forms
  of energy, including the production, generation, transmission, distribution and commercialization of our own
  products, derivatives and sub products;
- engagement, in Brazil or abroad, in other activities that may be of direct or indirect consequence for the
  achievement of our corporate purposes, including research, industrialization, purchases and sales, importation
  and exportation, the development, industrialization and commercialization of forest resources and the
  provision of services of any kind whatsoever; and
- the establishment or participation, in any fashion, in other companies, consortia or associations directly or indirectly related to our business purpose.

### **COMMON SHARES AND GOLDEN SHARES**

Set forth below is certain information concerning our authorized and issued share capital and a brief summary of certain significant provisions of our bylaws and Brazilian corporate law. This description does not purport to be complete and is qualified by reference to our bylaws (an English translation of which we have filed with the SEC) and to Brazilian corporate law.

Our bylaws authorize the issuance of up to 7 billion common shares based solely on the approval of the Board of Directors without any additional shareholder approval.

The Brazilian government holds 12 golden shares of Vale. Our bylaws do not provide for the conversion of golden shares into common shares.

### **Voting Rights**

The golden shares are preferred shares that entitle the holder to veto any proposed action in a General Shareholders´ Meeting relating to the following matters:

- a change in our name;
- a change in the location of our head office;
- a change in our corporate purpose as regards mining activities;
- any liquidation of the Company;
- any disposal or winding up of activities in any of the following parts of our iron ore mining integrated systems: mineral deposits, ore deposits, mines, railways, or ports and maritime terminals;
- any change in the bylaws relating to the rights afforded to the classes of capital stock issued by us; and
- any change in the bylaws relating to the rights afforded the golden shares.

The golden shares do not have any preference upon our liquidation and there are no redemption provisions associated with the golden shares.

Under Brazilian corporate law and applicable CVM regulations, shareholders representing at least 5% of our voting capital have the right to demand that a cumulative voting procedure be applied in any specific shareholder's meeting. When cumulative voting is applied, each common share has as many votes as there are board members and each holder of common shares has the right to cast all of its vote on one candidate of our Board of Directors or to distribute its votes among several candidates. For more information on the exercise of the voting rights of each share, see *Additional Information—Bylaws—Shareholders' Meetings*.

### Shareholders' meetings

Our Ordinary General Shareholders' Meeting is convened by April of each year for shareholders to resolve upon our consolidated financial statements, distribution of profits, election of Directors and Fiscal Council Members, and compensation of senior management. Extraordinary General Shareholders' Meetings are convened by the Board of Directors as necessary in order to decide all other matters relating to our corporate purposes and to pass such other resolutions as may be necessary.

Pursuant to Brazilian corporate law, shareholders voting at a general shareholders' meeting have the power, among other powers, to:

- amend the bylaws;
- elect or dismiss members of the Board of Directors and members of the Fiscal Council at any time;
- establish the remuneration of senior management and members of the Fiscal Council;
- receive annual reports by management and accept or reject management's consolidated financial statements
  and recommendations including the allocation of net profits and the distributable amount for payment of the
  mandatory dividend and allocation to the various reserve accounts;
- authorize the issuance of convertible and secured debentures:
- suspend the rights of a shareholder in default of obligations established by law or by the bylaws;
- accept or reject the valuation of assets contributed by a shareholder in consideration for issuance of capital stock;
- pass resolutions to reorganize our legal form, to merge, consolidate or split us, to dissolve and liquidate us, to elect and dismiss our liquidators and to examine their accounts; and
- authorize management to file for bankruptcy or to request a judicial restructuring.

Pursuant to the *Comissão de Valores Mobiliários* (CVM) recommendations, all general shareholders' meetings, including the annual shareholders' meeting, require no fewer than 21 days' notice to shareholders prior to the scheduled meeting date. Where any general shareholders' meeting is adjourned, 8 days' prior notice to shareholders of the reconvened meeting is required. Pursuant to Brazilian corporate law, a summary of this notice to shareholders is required to be published no fewer than three times, in a newspaper with general circulation in the city where we have our registered office, in Rio de Janeiro, with the simultaneous disclosure of the entire documents on the internet website of such newspaper. We have currently designated *Valor Econômico* as the newspaper for this purpose. Such notice must contain the agenda for the meeting and, in the case of an amendment to our bylaws, an indication of the meeting's subject matter. In addition, under our bylaws, the holder of the golden shares is entitled to a minimum of 15 days' prior formal notice to its legal representative of any general shareholders' meeting to consider any proposed action subject to the veto rights accorded to the golden shares.

A shareholders' meeting may be held if shareholders representing at least one-quarter of the voting capital are present, except, subject to other exceptions, for meetings convened to amend our bylaws, which require a quorum of at least two-thirds of the voting capital. If no such quorum is present, notice must again be given in the same manner described above, and a meeting may then be convened without any specific quorum requirement, subject to the minimum quorum and voting requirements for certain matters, as discussed below.

Except as otherwise provided by law, resolutions of a shareholders' meeting are passed by a simple majority vote, abstentions not being taken into account. Under Brazilian corporate law, the approval of shareholders representing at least one-half of the issued and outstanding voting shares is required for the types of action described below, as well as, in the case of the first two items below, a majority of issued and outstanding shares of the affected class:

- creating a new class of preferred shares with greater privileges than the golden shares or changing a priority, preference, right, privilege or condition of redemption or amortization of the golden shares;
- reducing the mandatory dividend;
- changing the corporate purposes;
- merging us with another company or consolidating or splitting us;
- participating in a centralized group of companies as defined under Brazilian corporate law;
- dissolving or liquidating us; and
- canceling any ongoing liquidation of us.

Whenever the shares of any class of capital stock are entitled to vote, each share is entitled to one vote. Annual shareholders' meetings must be held by April 30 of each year. Shareholders' meetings are called, convened and presided over by the chairperson or, in case of his absence, by the vice-chairperson of our Board of Directors. In the case of temporary impediment or absence of the chairperson or vice-chairperson of the Board of Directors, the shareholders' meetings may be chaired by a director or other person especially appointed by the chairperson of the Board of Directors.

A shareholder may be represented at a general shareholders' meeting by a proxy appointed in accordance with applicable Brazilian law not more than one year before the meeting, who must be a shareholder, a company officer, a lawyer or a financial institution. If the proxy document is in a foreign language, it must be accompanied by corporate documents or a power of attorney, as applicable, each duly translated into Portuguese by a sworn translator. Notarization and consularization of proxies and supporting documents is not required. Proxies and supporting documents in English or Spanish do not require translation.

Holders of our ADRs are not entitled to vote directly in our shareholders meetings. Holders of ADRs should exercise their voting right pursuant to the depositary agreement. For more information, see Exhibit 2 to this annual report.

### **Redemption rights**

Our common shares and golden shares are not redeemable, except that a dissenting shareholder is entitled under Brazilian corporate law to obtain redemption upon a decision made at a shareholders' meeting approving any of the items listed above, as well as:

- any decision to transfer all of our shares to another company in order to make us a wholly owned subsidiary of such company, a stock merger;
- any decision to approve the acquisition of control of another company at a price which exceeds certain limits set forth in Brazilian corporate law; or
- in the event that the entity resulting from (i) a merger, (ii) a stock merger as described above or (iii) a spin-off that we conduct fails to become a listed company within 120 days of the general shareholders' meeting at which such decision was taken.

The right of redemption triggered by shareholder decisions to merge, consolidate or to participate in a centralized group of companies may only be exercised if our shares do not satisfy certain tests of liquidity, among others, at the time of the shareholder resolution. The right of redemption lapses 30 days after publication of the minutes of the relevant general shareholders' meeting, unless the resolution is subject to confirmation by the holder of golden shares (which must be made at a special meeting to be held within one year), in which case the 30-day term is counted from the publication of the minutes of the special meeting.

We would be entitled to reconsider any action giving rise to redemption rights within 10 days following the expiration of such rights if the redemption of shares of dissenting shareholders would jeopardize our financial stability. Any

redemption pursuant to Brazilian corporate law would be made at no less than the book value per share, determined on the basis of the last balance sheet approved by the shareholders; provided that if the general shareholders' meeting giving rise to redemption rights occurred more than 60 days after the date of the last approved balance sheet, a shareholder would be entitled to demand that his or her shares be valued on the basis of a new balance sheet dated within 60 days of such general shareholders' meeting.

### **Preemptive rights**

Each of our shareholders has a general preemptive right to subscribe for shares in any capital increase, in proportion to his or her shareholding. A minimum period of 30 days following the publication of notice of a capital increase is assured for the exercise of the right, and the right is transferable. Under our bylaws and Brazilian corporate law, and subject to the requirement for shareholder approval of any necessary increase to our authorized share capital, our Board of Directors may decide not to extend preemptive rights to our shareholders, or to reduce the 30-day period for the exercise of preemptive rights, in each case with respect to any issuance of shares, debentures convertible into shares or warrants in the context of a public offering.

### Tag-along rights and mandatory tender offers

In accordance with Novo Mercado listing rules and our bylaws:

- in case of a transfer of control, the purchaser must conduct a tender offer to purchase any and all of our common shares for the same price paid for the voting shares representing control;
- in case of a proposed delisting from the Novo Mercado segment of B3, the controlling shareholder must conduct a public offer to acquire any and all of our common shares for a price corresponding to the economic value of the shares, as determined in an independent appraisal valuation; and
- any shareholder who acquires 25% of our outstanding capital stock must, within 30 days after the date in which such shareholder achieved the 25% stake, make a tender offer for any and all of our common shares (oferta pública para aquisição) for a price equal to the greatest of (i) the economic value of the shares, (ii) 120% of the weighted average price of our common shares in the 60 trading days preceding the announcement of the tender offer and (iii) 120% of the highest price paid by the purchaser in the 12 months before achieving the 25% stake.

### Calculation of distributable amount

At each Annual shareholders' meeting, the Board of Directors is required to recommend, based on the executive officers' proposal, how to allocate our earnings for the preceding fiscal year. For purposes of Brazilian corporate law, a company's net income after income taxes and social contribution taxes for such fiscal year, net of any accumulated losses from prior fiscal years and amounts allocated to employees' and management's participation in earnings represents its "net profits" for such fiscal year. In accordance with Brazilian corporate law, an amount equal to our net profits, as further reduced by amounts allocated to the legal reserve, to the fiscal incentive investment reserve, to the contingency reserve or to the unrealized income reserve established by us in compliance with applicable law (discussed below) and increased by reversals of reserves constituted in prior years, is available for distribution to shareholders in any given year. Such amount, the adjusted net profits, is referred to herein as the distributable amount. We may also establish discretionary reserves, such as reserves for investment projects.

Brazilian corporate law provides that all discretionary allocations of net profits, including discretionary reserves, the contingency reserve, the unrealized income reserve and the reserve for investment projects, are subject to approval by the shareholders voting at the annual meeting and can be transferred to capital or used for the payment of dividends in subsequent years. The fiscal incentive investment reserve and legal reserve are also subject to approval by the shareholders voting at the annual meeting and may be transferred to capital but are not available for the payment of dividends in subsequent years.

The sum of certain discretionary reserves may not exceed the amount of our paid-in capital. When such limit is reached, our shareholders may vote to use the excess to pay in capital, increase capital or distribute dividends.

Our calculation of net profits and allocations to reserves for any fiscal year are determined on the basis of the unconsolidated financial statements of our parent company, Vale S.A., in *reais*, prepared in accordance with Brazilian corporate law. Our consolidated financial statements have been prepared in accordance with IFRS using U.S. dollars as the reporting currency and, although our allocations to reserves and dividends will be reflected in these financial statements, investors will not be able to calculate such allocations or required dividend amounts from our consolidated financial statements in U.S. dollars.

### Mandatory dividend

The Brazilian corporate law and our bylaws require us to distribute to our shareholders, in the form of dividends or interest on shareholders' equity, an annual amount equal to not less than 25% of the distributable amount, referred to as the mandatory dividend, unless the Board of Directors advises our shareholders at our general shareholders' meeting that payment of the mandatory dividend for the preceding year is not advisable in light of our financial condition. To date, our Board of Directors has never determined that payment of the mandatory dividend was not advisable. The Fiscal Council must review any such determination and report it to the shareholders. In addition to the mandatory dividend, our Board of Directors may recommend to the shareholders payment of dividends from other funds legally available. Therefore, any payment of interim dividends will be netted against the amount of the mandatory dividend for that fiscal year. The shareholders must also approve the recommendation of the Board of Directors with respect to any required distribution. The amount of the mandatory dividend is subject to the size of the legal reserve, the contingency reserve, and the unrealized income reserve. The amount of the mandatory dividend is not subject to the size of the discretionary tax incentive reserve. See Additional Information—Bylaws—Common Shares and Golden Shares—Calculation of Distributable Amount.

### Distributions classified as interest on equity

Brazilian companies are permitted to pay limited amounts to shareholders and treat such payments as an expense for Brazilian income tax purposes. Our bylaws provide for the distribution of interest on shareholders' equity as an alternative form of payment to shareholders. The interest rate applied is limited to the Brazilian long-term interest rate, or TJLP, for the applicable period. The deduction of the amount of interest paid cannot exceed the greater of (1) 50% of net income (after the deduction of the provision of social contribution on net profits and before the deduction of the provision of the corporate income tax) before taking into account any such distribution for the period in respect of which the payment is made or (2) 50% of the sum of retained earnings and profit reserves. Any payment of interest on shareholders' equity is subject to Brazilian withholding income tax. See Additional Information—Taxation—Brazilian Tax Considerations. Under our bylaws, the amount paid to shareholders as interest on shareholders' equity (net of any withholding tax) may be included as part of any mandatory and minimum dividend. Under Brazilian corporate law, we are obligated to distribute to shareholders an amount sufficient to ensure that the net amount received, after payment by us of applicable Brazilian withholding taxes in respect of the distribution of interest on shareholders' equity, is at least equal to the mandatory dividend.

### Form and transfer of shares

Our common shares and golden shares are in book-entry form registered in the name of each shareholder. The transfer of such shares is made under Brazilian corporate law, which provides that a transfer of shares is effected by our transfer agent, Banco Bradesco, upon presentation of valid share transfer instructions to us by a transferor or its representative. When common shares are acquired or sold on a Brazilian stock exchange, the transfer is effected on the records of our transfer agent by a representative of a brokerage firm or the stock exchange's clearing system. Transfers of shares by a foreign investor are made in the same way and are executed by the investor's local agent, who is also responsible for updating the information relating to the foreign investment furnished to the Central Bank of Brazil.

The B3 operates a central clearing system through *Companhia Brasileira de Liquidação e Custódia* (CBLC). A holder of our shares may participate in this system and all shares elected to be put into the system will be deposited in custody with CBLC (through a Brazilian institution that is duly authorized to operate by the Central Bank of Brazil and maintains a clearing account with CBLC). The fact that such shares are subject to custody with the relevant stock exchange will be reflected in our registry of shareholders. Each participating shareholder will, in turn, be registered in the register of our beneficial shareholders that is maintained by CBLC and will be treated in the same way as registered shareholders.

## PARTICIPATIVE SHAREHOLDERS' DEBENTURES

At the time of the first stage of our privatization in 1997, we issued Brazilian law governed debentures known in Brazil as "debêntures participativas" to our then-existing shareholders. The terms of the debentures were established to ensure that our pre-privatization shareholders, including the Brazilian government, would participate alongside us in potential future financial benefits that we derive from exploiting certain mineral resources that were not taken into account in determining the minimum purchase price of our shares in the privatization. In accordance with the debentures deed, holders have the right to receive semi-annual payments equal to an agreed percentage of our net revenues (revenues less value-added tax, transport fee and insurance expenses related to the trading of the products) from certain identified mineral resources that we owned at the time of the privatization, to the extent that we exceed defined thresholds of sales volume relating to certain mineral resources, and from the sale of mineral rights that we owned at that time. Our obligation to make payments to the holders will cease when all the relevant mineral resources are exhausted, sold or otherwise disposed of by us.

We made available for withdrawal by holders of participative shareholders' debentures US\$233 million in 2023, US\$371 million in 2022 and, US\$418 million in 2021. See note 22 to our consolidated financial statements for a description of the terms of the debentures.

# EXCHANGE CONTROLS AND OTHER LIMITATIONS AFFECTING SECURITY HOLDERS

Under Brazilian corporate law, there are no restrictions on ownership of our capital stock by individuals or legal entities domiciled outside Brazil. However, the right to convert dividend payments and proceeds from the sale of common shares into foreign currency and to remit such amounts outside Brazil is subject to restrictions under foreign investment legislation, which generally requires, among other things, that the relevant investment be registered with the Central Bank of Brazil. These restrictions on the remittance of foreign capital abroad could hinder or prevent the depositary bank and its agents for the common shares represented by ADSs from converting dividends, distributions, or the proceeds from any sale of common shares or rights, as the case may be, into U.S. dollars and remitting such amounts abroad. Delays in, or refusal to grant any required government approval for conversions of Brazilian currency payments and remittances abroad of amounts owed to holders of ADSs could adversely affect holders of ADRs.

Under the *Conselho Monetário Nacional* - CMN Resolution 4,373 of 2014 (Resolution 4,373), foreign investors, defined to include individuals, legal entities, mutual funds and other collective investment entities, domiciled or headquartered outside Brazil, may invest in almost all financial assets and engage in almost all transactions available in the Brazilian financial and capital markets, provided that they:

- i. appoint at least one representative in Brazil, with powers to perform actions relating to its investment,
- ii. complete the appropriate foreign investor registration form,
- iii. register as a foreign investor with the CVM, and register its foreign investment with the Central Bank of Brazil, and
- iv. appoint a custodian, duly licensed by the Central Bank of Brazil, if the Brazilian representative in item (i) is not a financial institution.

Resolution 4,373 specifies the manner of custody and the permitted means for trading securities held by foreign investors under the resolution. The offshore transfer or assignment of securities or other financial assets held by foreign investors pursuant to Resolution 4,373 is prohibited, except for transfers resulting from a corporate reorganization, or occurring upon the death of an investor by operation of law or will.

Resolution 4,373 also provides for the issuance of depositary receipts in foreign markets in respect of shares of Brazilian issuers. It provides that the proceeds from the sale of ADSs by holders of ADRs outside Brazil are not subject to Brazilian foreign investment controls and holders of ADSs who are not residents of a low-tax jurisdiction (*país com tributação favorecida*), as defined by Brazilian law, will be entitled to favorable tax treatment.

An electronic registration has been issued to the custodian in the name of the depositary with respect to the ADSs. Pursuant to this electronic registration, the custodian and the depositary are able to convert dividends and other distributions with respect to the underlying shares into foreign currency and to remit the proceeds outside Brazil. If a holder exchanges ADSs for common shares, the holder must, within five business days, seek to obtain its own electronic registration with the Central Bank of Brazil under Law 4,131 of 1962 and Resolution 4,373. Thereafter, unless the holder has registered its investment with the Central Bank of Brazil, such holder may not convert into foreign currency and remit outside Brazil the proceeds from the disposition of, or distributions with respect to, such common shares.

Under Brazilian law, whenever there is a serious imbalance in Brazil's balance of payments or reasons to foresee a serious imbalance, the Brazilian government may impose temporary restrictions on the remittance to foreign investors of the proceeds of their investments in Brazil, and on the conversion of Brazilian currency into foreign currencies. Such restrictions may hinder or prevent the custodian or holders who have exchanged ADSs for underlying common shares from converting distributions or the proceeds from any sale of such shares, as the case may be, into U.S. dollars and remitting such U.S. dollars abroad. In the event the custodian is prevented from converting and remitting amounts owed to foreign investors, the custodian will hold the *reais* it cannot convert for the account of the holders of ADRs who have not been paid. The depositary will not invest the *reais* and will not be liable for interest on those amounts. Any *reais* so held will be subject to devaluation risk against the U.S. dollar.

## **TAXATION**

The following summary contains a description of the principal Brazilian and U.S. federal income tax consequences of the ownership and disposition of common shares or ADSs. You should know that this summary does not purport to be a comprehensive description of all the tax considerations that may be relevant to a holder of common shares or ADSs.

Holders of common shares or ADSs should consult their own tax advisors to discuss the tax consequences of the purchase, ownership and disposition of common shares or ADSs, including, in particular, the effect of any state, local or other national tax laws.

Although there is at present no treaty to avoid double taxation between Brazil and the United States, both countries' tax authorities have been having discussions that may result in the execution of such a treaty. In this regard, the two countries signed a Tax Information Exchange Agreement on March 20, 2007, which the Brazilian government approved in May 2013. We cannot predict whether or when such a treaty will enter into force or how, if entered into, such a treaty will affect the U.S. holders, as defined below, of common shares or ADSs.

### **BRAZILIAN TAX CONSIDERATIONS**

The following discussion summarizes the principal Brazilian tax consequences of the acquisition, ownership and disposition of common shares or ADSs by a holder not deemed to be domiciled in Brazil for purposes of Brazilian taxation (Non-Resident Holder). It is based on the tax laws of Brazil and regulations thereunder in effect on the date hereof, which are subject to change (possibly with retroactive effect). This discussion does not specifically address all of the Brazilian tax considerations applicable to any particular Non-Resident Holder. Therefore, Non-Resident Holders should consult their own tax advisors concerning the Brazilian tax consequences of an investment in common shares or ADSs.

### Shareholder distributions

For Brazilian corporations, such as our, distributions to shareholders are classified as either dividend or interest on shareholders' equity.

### **Dividends**

Amounts distributed as dividends will generally not be subject to Brazilian withholding income tax if the distribution is paid only from profits for the corresponding year, as determined under Brazilian tax principles. Dividends paid from profits generated before January 1, 1996, may be subject to Brazilian withholding income tax at varying rates depending on the year the profits were generated. Dividends paid from sources other than profits as determined under Brazilian tax principles may be subject to withholding tax.

### Interest on shareholders' equity

Amounts distributed as interest on shareholders' equity are generally subject to withholding income tax at the rate of 15%, except where:

- i. the beneficiary is exempt from tax in Brazil, in which case the distribution will not be subject to withholding income tax:
- ii. the beneficiary is located in a jurisdiction that does not impose income tax or where the maximum income tax rate is lower than 17% (a "Low Tax Jurisdiction") or where internal legislation imposes restrictions on the disclosure of the shareholding structure or the ownership of the investment, as listed by the Brazilian federal tax authority in which case the applicable withholding income tax rate is 25%; or
- iii. the effective beneficiary is resident in Japan, in which case the applicable withholding income tax rate is 12.5%.

Interest on shareholders' equity is calculated as interest rate on the sum of the following accounts: (i) share capital, (ii) capital reserves, (iii) profits reserves, (iv) treasury stocks and (v) accumulated losses. The interest rate applied may not exceed the TJLP, the benchmark Brazilian long-term interest rate. In addition, the amount of distributions classified as interest on shareholders' equity should not exceed the larger of (1) 50% of net income (after the deduction of social contribution on net profits but before taking into account such payment of interest and the provision for corporate income tax) for the period in respect of which the payment is made and (2) 50% of the sum of retained earnings and profit reserves.

Payments of interest on shareholders' equity are deductible for the purposes of corporate income tax and social contribution on net profit, to the extent of the limits described above. The benefit of a distribution by way of interest on shareholders' equity is a reduction in our corporate tax charge by an amount equivalent to 34% of such distribution.

### Taxation of capital gains

Taxation of Non-Resident Holders on capital gains depends on the status of the holder as either:

- (i) a holder that is not resident or domiciled in a Low Tax Jurisdiction, or in a jurisdiction where internal legislation imposes restrictions on the disclosure of shareholding structure or the ownership of the investment, and that has registered its investment in Brazil in accordance with Resolution 4,373 (a 4,373 Holder), or (ii) a holder of ADSs; or
- any other Non-Resident Holder.

Investors identified in items (i) or (ii) are subject to favorable tax treatment, as described below.

Capital gains realized by a Non-Resident Holder from the disposition of "assets located in Brazil" are subject to taxation in Brazil. Common shares qualify as assets located in Brazil, and the disposition of such assets by a Non-Resident Holder may be subject to income tax on the gains assessed, in accordance with the rules described below, regardless of whether the transaction is carried out with another non-Brazilian resident or with a Brazilian resident.

There is some uncertainty as to whether ADSs qualify as "assets located in Brazil" for this purpose. Arguably, the ADSs do not constitute assets located in Brazil and therefore the gains realized by a Non-Resident Holder on the disposition of ADSs to another non-Brazilian resident should not be subject to income tax in Brazil. However, it is not certain that the Brazilian courts will uphold this interpretation of the definition of "assets located in Brazil" in connection with the taxation of gains realized by a Non-Resident Holder on the disposition of ADSs. Consequently, gains on a disposition of ADSs by a Non-Resident Holder (whether in a transaction carried out with another Non-Resident Holder or a person domiciled in Brazil) may be subject to income tax in Brazil in accordance with the rules applicable to a disposition of shares.

Although there are arguments to the contrary, the deposit of common shares in exchange for ADSs may be subject to Brazilian income tax if the acquisition cost of the shares being deposited is lower than the average price, determined as either:

- the average price per common share on the Brazilian stock exchange in which the greatest number of such shares were sold on the day of deposit; or
- if no common shares were sold on that day, the average price on the Brazilian stock exchange in which the greatest number of common shares were sold in the 15 trading sessions immediately preceding such deposit.

The positive difference between the average price of the common shares calculated as described above and their acquisition cost will be considered to be a capital gain subject to income tax in Brazil. In some circumstances, there are grounds to conclude that such taxation is not applicable with respect to any a 4,373 Holder, provided such holder is not located in a Low Tax Jurisdiction.

The withdrawal of common shares by holders in exchange for ADSs is not subject to Brazilian income tax, subject to compliance with applicable regulations regarding the registration of the investment with the Central Bank of Brazil.

For the purpose of Brazilian taxation, the income tax rules on gains related to disposition of common shares vary depending on:

- the domicile of the Non-Resident Holder:
- the method by which such Non-Resident Holder has registered his investment with the Central Bank of Brazil;
   and
- how the disposition is carried out, as described below.

The gain realized as a result of a transaction on a Brazilian stock exchange is the difference between: (i) the amount in Brazilian currency realized on the sale or disposition and (ii) the acquisition cost, without any adjustment for inflation, of the securities that are the subject of the transaction.

Under the applicable rules, any gain realized by a Non-Resident Holder on a sale or disposition of common shares carried out on the Brazilian stock exchange is:

- exempt from income tax where the Non-Resident Holder (i) is a 4,373 Holder; and (ii) is not located in a Low Tax Jurisdiction;
- subject to income tax at a rate of 15% where the Non-Resident Holder (i) is not a 4,373 Holder and (ii) is not resident or domiciled in a Low Tax Jurisdiction; or
- subject to income tax at a rate of 25% where the Non-Resident Holder (i) is not a 4,373 Holder and (ii) is resident or domiciled in a Low Tax Jurisdiction.

The above summary applies to different investment scenarios. The understanding of tax authorities may change from time to time, and you should consult your tax advisors with regard to the application of the rates to your specific case.

The sale or disposition of common shares carried out on the Brazilian stock exchange is subject to withholding tax at the rate of 0.005% on the sale value. This withholding tax can be offset against the eventual income tax due on the capital gain. A 4,373 Holder that is not resident or domiciled in a Low Tax Jurisdiction is not subject to this withholding tax.

Since January 1, 2017, the capital gains realized by Non-Residents Holders and individuals resident in Brazil are subject to income tax (i) at progressive rates ranging from 15% to 22.5%, where the Non-Resident Holder is not a 4,373 Holder and is not resident or domiciled in a Low Tax Jurisdiction or (ii) at a rate of 25% where the Non-Resident Holder is resident or domiciled in a Low Tax Jurisdiction.

With respect to transactions arranged by a broker that are conducted on the Brazilian non-organized over-the-counter market, a withholding income tax at a rate of 0.005% on the sale value is levied on the transaction and can be offset against the eventual income tax due on the capital gain.

In the case of a redemption of common shares or ADSs or a capital reduction by a Brazilian corporation, the positive difference between the amount received by any Non-Resident Holder and the acquisition cost of the common shares or ADSs being redeemed is treated as capital gain and is therefore generally subject to income tax at the progressive rate from 15% to 22.5%, while the 25% rate applies to residents in a Low Tax Jurisdiction.

Any exercise of pre-emptive rights relating to our common shares will not be subject to Brazilian taxation. Any gain realized by a Non-Resident Holder on the disposition of pre-emptive rights relating to common shares in Brazil will be subject to Brazilian income taxation in accordance with the same rules applicable to the sale or disposition of common shares.

### Tax on foreign exchange and financial transactions

### Foreign exchange transactions

Brazilian law imposes a tax on foreign exchange transactions, or an IOF/Exchange Tax, due on the conversion of *reais* into foreign currency and on the conversion of foreign currency into *reais*. Currently, for most foreign currency exchange transactions, the rate of IOF/Exchange Tax is 0.38%.

The outflow of resources from Brazil related to investments held by a Non-Resident Holder in the Brazilian financial and capital markets is currently subject to IOF/Exchange Tax at a zero percent rate. In any case, the Brazilian government may increase such rates at any time, up to 25%, with no retroactive effect.

### Transactions involving securities

Brazilian law imposes a tax on transactions involving securities, or an IOF/Securities Tax, including those carried out on the Brazilian stock exchange. The rate of IOF/Securities Tax applicable to transactions involving publicly traded securities in Brazil is currently zero. The rate of IOF/Securities Tax applicable to a transfer of shares traded on the Brazilian stock exchange to back the issuance of depositary receipts has also been zero since December 24, 2013. However, the Brazilian Government may increase such rates at any time up to 1.5% of the transaction amount per day, but the tax cannot be applied retroactively.

### Other Brazilian taxes

There are no Brazilian inheritance, gift or succession taxes applicable to the ownership, transfer or disposition of common shares or ADSs by a Non-Resident Holder, except for gift and inheritance taxes which are levied by some states of Brazil on gifts made or inheritances bestowed by a Non-Resident Holder to individuals or entities resident or domiciled within such states in Brazil. There are no Brazilian stamp, issue, registration, or similar taxes or duties payable by holders of common shares or ADS.

### **U.S. FEDERAL INCOME TAX CONSIDERATIONS**

This summary does not purport to be a comprehensive description of all the U.S. federal income tax consequences of the acquisition, holding or disposition of the common shares or ADSs. This summary applies to U.S. holders, as defined below, who hold their common shares or ADSs as capital assets and does not apply to special classes of holders, such as:

- certain financial institutions;
- insurance companies;
- brokers or dealers in securities or foreign currencies;
- tax-exempt organizations;
- securities traders who elect to account for their investment in common shares or ADSs on a mark-to-market basis:
- persons holding common shares or ADSs as part of hedge, straddle, conversion or other integrated financial transactions for tax purposes;
- holders whose functional currency for U.S. federal income tax purposes is not the U.S. dollar;
- partnerships or other holders treated as "pass-through entities" for U.S. federal income tax purposes (or partners therein); or
- persons owning, actually or constructively through attribution rules, 10% or more of our voting shares or the total value of all classes of shares.

This discussion is based on the Internal Revenue Code of 1986, as amended to the date hereof, administrative pronouncements, judicial decisions and final, temporary and proposed Treasury Regulations, all as in effect on the date hereof. These authorities are subject to differing interpretations and may be changed, perhaps retroactively, so as to

result in U.S. federal income tax consequences different from those discussed below. There can be no assurance that the U.S. Internal Revenue Service (the IRS) will not challenge one or more of the tax consequences discussed herein or that a court will not sustain such a challenge in the event of litigation. This summary does not address the Medicare tax on net investment income, the alternative minimum tax, U.S. federal estate and gift taxes, or any aspect of state, local or non-U.S. tax law.

YOU SHOULD CONSULT YOUR TAX ADVISORS WITH REGARD TO THE APPLICATION OF THE U.S. FEDERAL INCOME TAX LAWS TO YOUR PARTICULAR SITUATIONS AS WELL AS ANY TAX CONSEQUENCES ARISING UNDER THE LAWS OF ANY STATE, LOCAL OR NON-U.S. TAXING JURISDICTION.

This discussion is also based, in part, on representations of the depositary and the assumption that each obligation in the deposit agreement and any related agreement will be performed in accordance with its terms.

For purposes of this discussion, you are a "U.S. holder" if you are a beneficial owner of common shares or ADSs that is, for U.S. federal income tax purposes:

- a citizen or resident alien individual of the United States;
- a corporation created or organized in or under the laws of the United States or of any political subdivision thereof; or
- otherwise, subject to U.S. federal income taxation on a net income basis with respect to common shares or ADSs.

The term U.S. holder also includes certain former citizens of the United States.

In general, if you are the beneficial owner of American depositary receipts evidencing ADSs, you will be treated as the beneficial owner of the common shares represented by those ADSs for U.S. federal income tax purposes. Deposits and withdrawals of common shares by you in exchange for ADSs will not result in the realization of gain or loss for U.S. federal income tax purposes. Your tax basis in such common shares will be the same as your tax basis in such ADSs, and the holding period in such common shares will include the holding period in such ADSs.

### Taxation of dividends

The gross amount of a distribution paid on ADSs or common shares, including distributions paid in the form of payments of interest on shareholder's equity for Brazilian tax purposes, out of our current or accumulated earnings and profits (as determined for U.S. federal income tax purposes) generally will be taxable to you as foreign source dividend income and generally will not be eligible for the dividends-received deduction allowed to corporate shareholders under U.S. federal income tax law. The amount of any such distribution will include the amount of Brazilian withholding taxes, if any, withheld on the amount distributed. To the extent that a distribution exceeds our current and accumulated earnings and profits, such distribution will be treated as a nontaxable return of capital to the extent of your basis in the ADSs or common shares, as the case may be, with respect to which such distribution is made, and thereafter as a capital gain.

We do not expect to maintain calculations of our earnings and profits in accordance with U.S. federal income tax principles. You therefore should expect that distributions generally will be treated as dividends for U.S. federal income tax purposes.

You generally will be required to include dividends paid in *reais* in income in an amount equal to their U.S. dollar value calculated by reference to an exchange rate in effect on the date such distribution is received by the depositary, in the case of ADSs, or by you, in the case of common shares. If the depositary or you do not convert such *reais* into U.S. dollars on the date they are received, it is possible that you will recognize foreign currency loss or gain, which generally would be treated as ordinary loss or gain from sources within the United States, when the *reais* are converted into U.S. dollars. If you hold ADSs, you will be considered to receive a dividend when the dividend is received by the depositary.

The U.S. dollar amount of dividends received by certain non-corporate taxpayers, including individuals, will be subject to taxation at the preferential rates applicable to long-term capital gains if the dividends are "qualified dividends". Subject to certain exceptions for short-term and hedged positions, dividends paid on the ADSs will be treated as qualified dividends if (i) the ADSs are readily tradable on an established securities market in the United States and (ii) the Company was not, in the year prior to the year in which the dividend was paid, and is not, in the year in which the dividend is paid, a passive foreign investment company (PFIC). The ADSs are listed on the New York Stock Exchange and will qualify as readily tradable on an established securities market in the United States so long as they are so listed. Based on our audited consolidated financial statements and relevant market and shareholder data, we believe that it was not treated as a PFIC for U.S. federal income tax purposes with respect to its 2022 or 2023 taxable years. In addition, based on Vale's audited consolidated financial statements and its current expectations regarding the value and nature of its assets, the sources and nature of its income, and relevant market and shareholder data, we do not anticipate becoming a PFIC for its 2024 taxable year.

Based on existing guidance, it is not entirely clear whether dividends received with respect to common shares will be treated as qualified dividends (and therefore whether such dividends will qualify for the preferential rates of taxation applicable to long-term capital gains), because the common shares are not themselves listed on a U.S. exchange. You should consult your own tax advisors regarding the availability of the reduced dividend tax rate in light of your own particular circumstances.

Subject to generally applicable limitations and conditions, you may be entitled to a credit against your U.S. federal income tax liability, or a deduction in computing your U.S. federal taxable income, for Brazilian income taxes withheld by us at the appropriate rate applicable to the U.S. holder. These generally applicable limitations and conditions include new requirements adopted by the U.S. Internal Revenue Service (IRS) in regulations promulgated in December 2021 and any Brazilian tax will need to satisfy these requirements in order to be eligible to be a creditable tax for a U.S. holder. In the case of a U.S. Holder that consistently elects to apply a modified version of these rules under recently issued temporary guidance and complies with specific requirements set forth in such guidance, the Brazilian tax on dividends will be treated as meeting the new requirements and therefore as a creditable tax. In the case of all other U.S. holders, the application of these requirements to all other U.S. holders is uncertain and we have not determined whether these requirements have been met. If the Brazilian tax is not a creditable tax or the U.S. holder does not elect to claim a foreign tax credit for any foreign income taxes paid or accrued in the same taxable year, the U.S. Holder may be able to deduct the Brazilian tax in computing such U.S. Holder's taxable income for U.S. federal income tax purposes. Dividend distributions will constitute income from sources without the United States and, for U.S. holders that elect to claim foreign tax credits, generally will constitute "passive category income" for foreign tax credit purposes. The availability and calculation of foreign tax credits and deductions for foreign taxes depend on their particular circumstances and involve the application of complex rules to those circumstances. The temporary guidance discussed above also indicates that the Treasury and the IRS are considering proposing amendments to the December 2021 regulations and that the temporary guidance can be relied upon until additional guidance is issued that withdraws or modifies the temporary guidance. You should consult your own tax advisors concerning the implications of these rules in light of your particular circumstances.

### Taxation of capital gains

Upon a sale or exchange of common shares or ADSs, you generally will recognize a capital gain or loss for U.S. federal income tax purposes equal to the difference, if any, between the amount realized on the sale or exchange and your adjusted tax basis in the common shares or ADSs, in each case, as determined in U.S. dollars. If a Brazilian tax is withheld on the sale or disposition of common shares or ADSs, the amount realized by a U.S. holder will include the gross amount of the proceeds of such sale or disposition before deduction of the Brazilian tax. For more information, see —*Brazilian Tax Considerations* above. This gain or loss will be long-term capital gain or loss if your holding period in the common shares or ADSs exceeds one year. The net amount of long-term capital gain recognized by individual U.S. holders generally is subject to taxation at preferential rates. Your ability to use capital losses to offset income is subject to limitations. U.S. holders should consult their own tax advisors about how to account for proceeds received on the sale or exchange of common shares that are not paid in U.S. dollars.

A U.S. holder generally will not be entitled to credit any Brazilian tax imposed on the sale or other disposition of the shares against such U.S. holder's U.S. federal income tax liability, unless you consistently elect to apply a modified version of the U.S. foreign tax credit rules that is permitted under recently issued temporary guidance and you comply with the specific requirements set forth in such guidance. Additionally, capital gain or loss recognized by a U.S. Holder on the sale or other disposition of the shares generally will be U.S. source gain or loss for U.S. foreign tax credit purposes. Consequently, even if the withholding tax qualifies as a creditable tax, a U.S. Holder may not be able to credit the tax against its U.S. federal income tax liability unless such credit can be applied (subject to generally applicable conditions and limitations) against tax due on other income treated as derived from foreign sources. If the Brazilian tax is not a creditable tax, the tax would reduce the amount realized on the sale or other disposition of the shares even if you have elected to claim a foreign tax credit for other taxes in the same year. The temporary guidance discussed above also indicates that the Treasury and the IRS are considering proposing amendments to the December 2021 regulations and that the temporary guidance can be relied upon until additional guidance is issued that withdraws or modifies the temporary guidance. You should consult your own tax advisor regarding the application of the foreign tax credit rules to your investment in, and disposition of, ADSs or common shares.

### Foreign financial asset reporting

Certain U.S. holders that own "specified foreign financial assets" with an aggregate value in excess of US\$50,000 on the last day of the taxable year or US\$75,000 at any time during the taxable year are generally required to file an information statement along with their tax returns, currently on IRS Form 8938, with respect to such assets. "Specified foreign financial assets" include any financial accounts held at a non-U.S. financial institution, as well as securities issued by a non-U.S. issuer that are not held in accounts maintained by financial institutions. Higher reporting thresholds apply to certain individuals living abroad and to certain married individuals. Regulations extend this reporting requirement to certain entities that are treated as formed or availed of to hold direct or indirect interests in "specified foreign financial assets" based on certain objective criteria. The understatement of income attributable to "specified foreign financial assets" in excess of US\$5,000 extends the statute of limitations with respect to the tax return to six years after the return was filed. U.S. holders who fail to report the required information could be subject to substantial penalties. You are encouraged to consult with your own tax advisors regarding the possible application of these rules, including the application of the rules to your particular circumstances.

### Information reporting and backup withholding

Information returns may be filed with the IRS in connection with distributions on the common shares or ADSs and the proceeds from their sale or other disposition. You may be subject to U.S. federal backup withholding tax on these payments if you fail to provide your taxpayer identification number or comply with certain certification procedures or otherwise establish an exemption from backup withholding. If you are required to make such a certification or to establish such an exemption, you generally must do so on IRS Form W-9.

Backup withholding is not an additional tax. The amount of any backup withholding from a payment to you will be allowed as a credit against your U.S. federal income tax liability and may entitle you to a refund, provided that the required information is timely furnished to the IRS.

A holder that is a non-U.S. corporation or a non-resident alien individual may be required to comply with certification and identification procedures in order to establish its exemption from information reporting and backup withholding.

### **EVALUATION OF DISCLOSURE CONTROLS AND PROCEDURES**

Our management, with the participation of our chief executive officer and chief financial officer, has evaluated the effectiveness of our disclosure controls and procedures as of December 31, 2023. There are inherent limitations to the effectiveness of any system of disclosure controls and procedures, including the possibility of human error and the circumvention or overriding of the controls and procedures. Accordingly, even effective disclosure controls and procedures can only provide reasonable assurance of achieving their control objectives.

Our chief executive officer and chief financial officer have concluded that as of December 31, 2023 our disclosure controls and procedures, as defined in Rules 13a-15(e) and 15d-15(e) under the Exchange Act, were effective to provide reasonable assurance that information required to be disclosed by us in the reports filed or submitted under the Exchange Act is recorded, processed, summarized and reported, within the time periods specified in the applicable rules and forms, and that it is accumulated and communicated to our management, including our chief executive officer and chief financial officer, as appropriate to allow timely decisions regarding required disclosure.

### MANAGEMENT'S REPORT ON INTERNAL CONTROL OVER FINANCIAL REPORTING

Our management is responsible for establishing and maintaining adequate internal control over financial reporting (as defined in Rule 13a-15(f) under the Exchange Act). Our internal control over financial reporting is a process designed to provide reasonable assurance regarding the reliability of financial reporting and the preparation of consolidated financial statements for external purposes in accordance with generally accepted accounting principles. Our internal control over financial reporting includes those policies and procedures that: (i) pertain to the maintenance of records that, in reasonable detail, accurately and fairly reflect the transactions and dispositions of the assets of the Company; (ii) provide reasonable assurance that transactions are recorded to permit preparation of consolidated financial statements in accordance with generally accepted accounting principles, and that receipts and expenditures of the Company are being made only in accordance with authorizations of management and directors of the Company; and (iii) provide reasonable assurance regarding prevention or timely detection of unauthorized acquisition, use, or disposition of our assets that could have a material effect on the consolidated financial statements. Because of its inherent limitations, internal control over financial reporting may not prevent or detect misstatements. Also, projections of any evaluation of the effectiveness to future periods are subject to the risk that controls may become inadequate and that the degree of compliance with the policies or procedures may deteriorate.

Our management has assessed the effectiveness of our internal control over financial reporting as of December 31, 2023, based on the criteria established in "Internal Control—Integrated Framework (2013)" issued by the Committee of Sponsoring Organizations of the Treadway Commission. Based on such assessment and criteria, our management has concluded that our internal control over financial reporting was effective as of December 31, 2023.

### AUDIT OF THE EFFECTIVENESS OF INTERNAL CONTROL OVER FINANCIAL REPORTING

The effectiveness of our internal control over financial reporting as of December 31, 2023, has been audited by PricewaterhouseCoopers Auditores Independentes Ltda., an independent registered public accounting firm, as stated in their report which appears herein.

### **CHANGES IN INTERNAL CONTROL OVER FINANCIAL REPORTING**

Our management identified no change in our internal control over financial reporting during our fiscal year ended December 31, 2023, that has materially affected or is reasonably likely to materially affect our internal control over financial reporting.

### CORPORATE GOVERNANCE

Under NYSE rules, foreign private issuers are subject to more limited corporate governance requirements than U.S. domestic issuers. As a foreign private issuer, we must comply with four principal NYSE corporate governance rules: (1) we must satisfy the requirements of Exchange Act Rule 10A-3 relating to Audit Committees; (2) our chief executive officer must promptly notify the NYSE in writing after any executive officer becomes aware of any non-compliance with the applicable NYSE corporate governance rules; (3) we must provide the NYSE with annual and interim written affirmations as required under the NYSE corporate governance rules; and (4) we must provide a brief description of any significant differences between our corporate governance practices and those followed by U.S. companies under NYSE listing standards. In the table below we compare our practices and the practices of U.S. domestic issuers under NYSE corporate governance rules.

Since 2018, we also report our compliance with the Brazilian Corporate Governance Code of the Brazilian Corporate Governance Institute (*Instituto Brasileiro de Governança Corporativa* – IBGC), as required by Brazilian regulations. The code is based on the "comply or explain" principle, and we currently fully comply with 98% of the practices recommended by the IBGC.

NYSE corporate governance rule for U.S. domestic issuers	Our approach
A listed company must have a majority of independent directors.	We fully comply with this requirement. Our bylaws provide for a Board of Directors consisting of 11 to 13 members and require that at least seven directors be independent.
The non-management directors of a listed company must meet at regularly scheduled executive sessions without management.	We do not have any management directors. Our directors meet at regularly scheduled sessions without management.
A listed company must have a nominating/corporate governance committee composed entirely of independent directors, with a written charter that covers certain minimum specified duties.	We have a Nomination and Governance Committee required to be composed of a majority of independent directors. According to its charter, the Nomination and Governance Committee shall be composed of three to five directors, including the Chairperson of our Board of Directors and a majority of independent members. For the current composition of the Nomination and Governance Committee, see <i>Management and Employees—Management—Other Advisory Committees to the Board of Directors</i> .
	According to its charter, such committee is responsible, among other matters, for:
	<ul> <li>recommending internal policies and rules regarding the nomination of members of the Board of Directors, Advisory Committees and our Chairman, in compliance with the applicable legal requirements and best corporate governance practices;</li> </ul>
	<ul> <li>assessing the evolution and continuous improvement of our corporate governance practices, also regarding the structure, duties, size and composition of the Board of Directors and the Advisory Committees, aiming at a balance of experiences, knowledge and diversity in the profile of its members;</li> </ul>
	U.S. domestic issuers  A listed company must have a majority of independent directors.  The non-management directors of a listed company must meet at regularly scheduled executive sessions without management.  A listed company must have a nominating/corporate governance committee composed entirely of independent directors, with a written charter that covers certain

Section	NYSE corporate governance rule for U.S. domestic issuers		Our approach
		-	reviewing our governance system on a yearly basis;
		-	recommending the appropriate profile of applicants for member of the Board of Directors and Advisory Committees, and that best suits our needs, according to the criteria and guidelines set forth in the internal policies and norms on the topic;
		-	assessing potential applicants for the position of Director and member of the Advisory Committees, according to the criteria and guidelines set forth in our internal policies and norms, for further analysis by the Board of Directors, and potential election by our general shareholders' meeting;
		-	assessing potential candidates to replace any individuals in a situation of impediment and vacancy in the positions of Director and member of the Advisory Committees according to our bylaws and internal policies;
		-	assessing the independence of Directors, indicating and justifying any circumstances that may affect this condition;
		-	recommending the succession plan of the Board of Directors, which shall be submitted for approval by the end of the term of office, so as to maintain the balance of experiences, the knowledge and diversity of profile of its members;
		-	assessing the performance of the Board of Directors and the Advisory Committees;
		-	recommending the selection, remuneration, annual performance assessment, succession plan and removal of the General Corporate Governance Secretary;
		-	recommending the strategy and guidelines for our corporate governance documents, including our corporate policies, bylaws, Code of Conduct and the internal regulations of the Advisory Committees and the Board of Directors, among others, without prejudice of the technical analyses of other advisory committees, according to their competences;
		-	recommending the remuneration model of the Board of Directors and the Advisory Committees, and the proposal for distribution of the global annual amount regarding the remuneration of these bodies;
		-	recommending the annual budget of the Board of Directors and the Advisory Committees, which shall include, among others, the resources for engagement of

	NYSE corporate governance rule for	
Section	U.S. domestic issuers	Our approach
		external experts to assist the Directors with the performance of their duties, and to implement continued education programs;
		<ul> <li>preparing and submitting to the Board of Directors the annual work plan of the committee; and</li> </ul>
		<ul> <li>preparing and submitting to the Board of Directors, the report on the performance of the committee.</li> </ul>
303A.05	A listed company must have a compensation committee	We do not have a compensation committee composed entirely of independent directors.
composed entirely of independent directors, with a written charter that covers certain minimum specified duties.	However, we have a People and Compensation Committee, which is an advisory committee to the Board of Directors, composed only by members of the Board of Directors. The internal rules of the People and Compensation Committee require that the number of independent members shall be at least equal to the number of non-independent members. For the current composition of the People and Compensation Committee, see Management and Employees—Management—Other Advisory Committees to the Board of Directors. This committee is responsible for, among other attributions:	
		<ul> <li>assessing and recommending long-term strategies on personnel as proposed by the Executive Committee to the Board of Directors;</li> </ul>
		<ul> <li>assessing and recommending the Remuneration strategy for the Executive Committee and proposal for distribution of overall annual amount for management remuneration, including the remuneration of the Board of Directors and its Advisory Committees; and</li> </ul>
		<ul> <li>defining the performance assessment goals for the Executive Committee and other Officers directly reporting to the CEO, and their monitoring.</li> </ul>
303A.06	Listed companies must have an audit committee that complies with the requirements of Rule 10A-3 under the Exchange Act.	We have an Audit and Risks Committee that complies with Rule 10A-3 under the Exchange Act. Our Audit and Risks Committee is currently composed of three independent directors.
303A.07	The audit committee must have at least three members, and these members must comply with the independence requirements of Section 303A.02 of the NYSE Listed Company Manual; the audit committee must have a written charter compliant with the requirements of Section 303A.07(b) of the NYSE Listed Company	Our Audit and Risks Committee is currently composed of three independent directors. We also comply with the listing rules of the Novo Mercado segment of B3 S.A. – Brasil, Bolsa, Balcão (Novo Mercado Rules) and Brazilian corporate laws and regulations. Under our bylaws and the Audit and Risks Committee's charter, and pursuant to the Novo Mercado Rules, our Audit and Risks Committee shall have three to five members, and: (i) all members must be independent directors, (ii) at least one member must have demonstrated experience in corporate accounting matters, and such member shall be appointed as "Financial Expert" upon

Section	NYSE corporate governance rule for U.S. domestic issuers	Our approach
	have an internal audit function.	his/her nomination.
		The responsibilities of the Audit and Risks Committee are set forth in its charter. Under our bylaws, the charter must give the Audit and Risks Committee responsibility for the matters required under Novo Mercado listing rules, as well as responsibility for:
		<ul> <li>having means and establishing procedures to be used by the company to receive, process and handle accusations, complaints and information about (a) non-compliance with legal and normative provisions applicable to the company, in addition to internal regulations and codes, (b) accounting issues, (c) internal controls, and (d) audit matters; as well as ensuring specific procedures to guarantee confidentiality and to protect whistleblower anonymity and the rights of the investigated party;</li> </ul>
		<ul> <li>providing its opinion and assistance to the Board of Directors in the hiring, compensation and removal of independent auditor services;</li> </ul>
		<ul> <li>supervising the work of internal auditors, the area of internal controls and the area responsible for preparing the company's consolidated financial statements;</li> </ul>
		<ul> <li>supervising and evaluating the work of the external auditors, in order to evaluate their independence, the quality of services provided, and the suitability of services provided related to the needs of the company, and telling the company's management at any point to retain compensation of the external auditors; and</li> </ul>
		<ul> <li>monitoring and mediating disagreements between management and the independent auditors regarding the company's consolidated financial statements and the application of accounting principles, monitoring difficulties found by the auditors during the audit process, among others.</li> </ul>
		We have an internal audit function.
303A.08	Shareholders must be given the opportunity to vote on all equity-compensation plans and material revisions thereto, with limited exemptions set forth in the NYSE rules.	Under Brazilian corporate law, shareholder pre-approval is required for the adoption of any equity compensation plans.

Section	NYSE corporate governance rule for U.S. domestic issuers	Our approach
303A.09	A listed company must adopt and disclose corporate governance guidelines that cover certain minimum specified subjects.	We have not published consolidated corporate governance guidelines. Notwithstanding, our bylaws, the internal rules of our Board of Directors and advisory committees and/or our policies address matters related to qualification standards of members of the Board of Directors and the Executive Committee, director access to management and, as necessary and appropriate, independent advisors, Chief Executive Officer and management succession and annual performance of the Board.
303A.10	A listed company must adopt and disclose a code of business conduct and ethics for directors, officers and employees, and promptly disclose any waivers of the code for directors or executive officers.	We have adopted a Code of Conduct, which applies to our directors, officers and employees, interns, suppliers, and to our subsidiaries in Brazil and abroad, as well as to any person acting on behalf of Vale or its subsidiaries. We report each year in our annual report on Form 20-F any waivers of the code of conduct granted for directors or executive officers. Our code of conduct has a scope that is similar, but not identical, to that required for a U.S. domestic company under the NYSE rules.
303A.12	a) Each listed company CEO must certify to the NYSE each year that he or she is not aware of any violation by the company of NYSE corporate governance listing standards.	We are subject to (b) and (c) of these requirements, but not (a).
	b) Each listed company CEO must promptly notify the NYSE in writing after any executive officer of the listed company becomes aware of any non-compliance with any applicable provisions of this Section 303A.	
	c) Each listed company must submit an executed Written Affirmation annually to the NYSE. In addition, each listed company must submit an interim Written Affirmation as and when required by the interim Written Affirmation form specified by the NYSE.	
303A.14	The issuer must adopt and comply with a written Recovery Policy providing that the issuer will recover reasonably promptly the amount of erroneously awarded incentive-based compensation in the event that the issuer is required to prepare an accounting restatement due to the material noncompliance of the issuer with any financial reporting	We have adopted a Clawback Policy that complies with the requirements of Section 303A.14 of the NYSE Listed Company Manual.

	NYSE corporate governance rule for		
Section	U.S. domestic issuers	Our approach	
	requirement under the securities		
	laws, including any required		
	accounting restatement to correct		
	an error in previously issued		
	financial statements that is material		
	to the previously issued financial		
	statements, or that would result in a		
	material misstatement if the error		
	were corrected in the current period		
	or left uncorrected in the current		
	period.		

### **RISK MANAGEMENT AND STRATEGY**

As a global mining company, we face various cyber threats, including ransomware attacks, theft of restricted information and digital frauds. These threats can lead to financial losses, damage to our reputation, and harm to our employees and third parties. We manage these cyber risks as part of our overall risk management process.

Our overall enterprise risk management (ERM) process integrates assessing, identifying, and managing cybersecurity-related risks. If the ERM process identifies a heightened cybersecurity-related risk, we assign risk owners to develop and track risk mitigation plans. We use several tools to monitor risks, including key risk indicators (KRIs) and independent assessments of critical controls by specialized teams.

In case of a cyber incident, we follow our cyber incident response playbook, which outlines the steps for detection, mitigation, recovery, and notification, including procedures for informing relevant internal groups and the Board of Directors as needed.

Our Cybersecurity Risk Management practice is founded on internationally recognized cybersecurity frameworks like the NIST CSF (*National Institute of Standards and Technology – Cybersecurity Framework*), ISO 27001 and ISA62443. The practice includes the processes described below.

### Identification of what we have, what we do and what is important:

- Understanding the business context and the assets supporting critical functions.
- Regularly evaluating internal cyber risks and having an independent, specialized third-party conduct a risk assessment every two years.
- Maintaining an up-to-date inventory of technology assets, including applications, data, servers, network components and others.

# Protecting technology assets (both Information Technology and Operations Technology) to prevent or limit cyber incidents by:

- Applying a strict identity and access process with Multi-Factor Authentication.
- Providing annual cybersecurity training and education for employees and contractors, focusing on cyber risk and good cyber behavior, such as identifying malicious emails and correctly classifying information to protect data confidentiality.
- Adopting network segmentation with strategic placement of network firewalls, intrusion prevention systems, and demilitarized zones for added security.

### Early detection of cyber incidents through:

- Our Security Operations Center, which operates 24/7/365, continuously monitoring our digital environment by analyzing billions of telemetry events to detect system anomalies.
- Adopting a modern End Point Detection and Response platform on our workstations and servers, combined with a managed and detection response service by the Security Operations Center.
- Regularly detecting system vulnerabilities, conducting independent third-party penetration testing, and managing attack surface practices.

### Responding effectively to cyber incidents to significantly contain their impact by:

• Maintaining a robust cyber incident response plan by:

- Keeping cyber incident playbooks updated.
- Conducting cyber incident simulations for operational, tactical, and executive audiences to educate and better prepare for a real cyber incident.
- Integrating the cyber incident response plan with the organization's corporate Crisis Management process and a corporate Cyber Crisis Committee formed by areas such as Legal, Privacy, Communications, Internal Controls, Investor Relations, and other business areas.
- Managing the materiality of cyber incidents within the corporate cyber crisis committee, keeping our Executive Committee and our Board of Directors informed, and disclosing to the public when applicable.

### Recovering and restoring affected systems and their capabilities back in operation.

We also engage specialized third-party cybersecurity companies to evaluate the structure of the cyber program, test the effectiveness of our processes and to provide targeted training to our workforce. Our cybersecurity risk management processes extend to the oversight and identification of cybersecurity risks from our association with third-party service providers. Our risk management program includes risk assessments of third-parties that want to provide services to us through contractual commitment to comply with our baseline of security controls as well as their cyber rating performed with an independent security rating platform.

We also share and receive cyber and threat intelligence insights with our industrial base peers and are a member of the Metals and Mining Information Sharing and Analysis Center (ISAC).

Our plans aim to enhance our cybersecurity program by constantly staying abreast of emerging threats and adapting to evolving technologies.

Over the past three years, our business strategy, results of operations and financial position have not been materially impacted by risks from current and past cybersecurity threats. However, we cannot assure that they will not be materially affected by future cybersecurity threats or incidents.

### **GOVERNANCE**

### **Board of Directors**

Our Board of Directors primarily oversees the management of cybersecurity threat risks. To fulfill this responsibility, the Board relies on the support of the Audit and Risks Committee. The Audit and Risks Committee is responsible for monitoring risks for our organization, a continuous process aimed at enhancing risk management and keeping exposures within our established risk appetite. We use various risk monitoring tools, including critical key risk indicators (KRIs) and indicators of the risk management process. Additionally, the Audit and Risks Committee periodically receives reports on cyber risks from our Corporate Risk Department.

### **Management**

Our Executive Committee is supported by five advisory committees, including the Executive Risk Committee which focuses on strategy, finance, and cyber risks. The main responsibilities of these advisory committees are to support our Executive Committee in monitoring risks, make preventive recommendations regarding potential risks presented at the committees' meetings, and submit them for the approval of the Executive Committee.

Our Chief Information Security Officer leads our cybersecurity function, responsible for our overall information security strategy, policy, threat detection and response. In addition to providing comprehensive cyber risk update to our Audit and Risks Committee and our Executive Risks Committee, this update covers an independent assessment of our cybersecurity program based on the NIST Cybersecurity Framework, as well as, our cyber posture, as evaluated by an independent cybersecurity rating platform. The committee is briefed on cyber incidents considered to have a moderate or greater business impact, even if they are not material to us.

## CODE OF CONDUCT

We have a Code of Conduct that applies to the members of our Board of Directors and our Executive Committee, including the chief executive officer and the chief financial officer, our employees, interns, suppliers, and to our subsidiaries in Brazil and abroad, as well as and any person acting on behalf of Vale or its subsidiaries.

Our Code of Conduct gathers the fundamental principles that underpin our business, and is part of Vale's Ethics & Compliance Program, which is monitored by the Audit and Risks Committee, the Conduct and Integrity Committee and the Audit and Compliance Department. Our Code of Conduct is a principle-based document, which connects directly with our company's purpose and values.

We have published the Code of Conduct on our website, at: <a href="https://www.vale.com/en/code-of-conduct">https://www.vale.com/en/code-of-conduct</a>. We have not granted any implicit or explicit waivers from any provision of our Code of Conduct since its adoption.

### Whistleblower Channel

Any breaches of our policies and standards can be reported by anyone, including employees, contractors, suppliers, members of affected communities and other stakeholders, via our Whistleblower Channel, which is available in 8 languages. Our Whistleblower Channel is managed by our Audit and Compliance Department, an independent department that reports directly to the Board of Directors. Our Whistleblower Channel is structured to guarantee confidentiality and to protect whistleblower anonymity and the rights of the investigated party.

Our employees and contractors in Brazil and Canada also have access to our Respect Channel (*Canal de Acolhimento*), which is a channel operated by a specialized and independent team to listen, understand and guide anyone reporting harassment or discrimination. By calling this line, the person may decide whether or not to register an allegation, which is then investigated by our Whistleblower Channel team.

In 2023, our Whistleblower Channel received 8,633 reports and closed 8,834 cases, the number of reports closed in 2023 also includes reports received before 2023, of which (i) 10% referred to consultations and reports that were not investigated due to lack of information or pertinence to the scope of the Whistleblower Channel, (ii) 28% were complaints, which were answered by the Whistleblower Channel, but did not lead to an investigation, and (iii) 62% were allegations that led to investigations, which confirmed violations of Vale's Code of Conduct in 49.1% of these cases.

All confirmed violations triggered correction plans, which are presented by managers and approved by the Whistleblower Channel. As a general rule, these plans contain measures to promote process improvements, training initiatives and feedback to employees. Depending on the seriousness of the allegations, employees involved may be subject to administrative measures, such as warnings, suspensions or terminations. Suppliers involved in serious violations of the Code of Conduct are also subject to punitive measures, such as fines or contract termination.

Investigations by our Whistleblower Channel in 2023 resulted in 3,726 corrective actions and disciplinary measures, including 242 terminations of employment.

Further information on the Whistleblower Channel is disclosed in our Ethics & Compliance annual report, available on our website, at <a href="https://www.vale.com/esg/ethics-and-compliance">https://www.vale.com/esg/ethics-and-compliance</a>. Information on our website is not incorporated by reference in this annual report on Form 20-F.

# PRINCIPAL ACCOUNTANT FEES AND SERVICES

The following table summarizes the fees for professional services and other services rendered to us by our independent auditors PricewaterhouseCoopers Auditores Independentes Ltda. (PwC) in 2023 and 2022.

	Year ended December 31,	
	2023	2022
	(US\$ the	ousand)
Audit fees	5,723	5,435
Audit-related fees	562	69
Total fees	6,285	5,504

"Audit fees" are the aggregate fees of PwC for the audit of our annual consolidated financial statements, the audit of the statutory financial statements of our subsidiaries, and reviews of interim financial statements and attestation services that are provided in connection with statutory and regulatory filings or engagements. They also include fees for services that only the independent auditor reasonably can provide, including the provision of comfort letters and consents in connection with statutory and regulatory filings and the review of documents filed with the SEC and other capital markets or local financial reporting regulatory bodies. "Audit-related fees" are fees charged by PwC for assurance and related services that are reasonably related to the performance of the audit or review of our financial statements and are not reported under "Audit fees."

## INFORMATION FILED WITH SECURITIES REGULATORS

We are subject to various information and disclosure requirements in those countries in which our securities are traded, and we file consolidated financial statements and other periodic reports with the CVM, B3 and the SEC.

**Brazil.** Vale's Common Shares are listed on B3 in São Paulo, Brazil. As a result, we are subject to the information and disclosure requirements of Brazilian Corporate Law, as amended. We are also subject to the periodic disclosure requirements of CVM rules applicable to listed companies and to B3's "Novo Mercado" Corporate Governance Requirements. Our CVM filings are available from the CVM at <a href="https://www.gov.br/cvm">https://www.gov.br/cvm</a> or from B3 at <a href="https://www.b3.com.br">https://www.b3.com.br</a>. In addition, they may be accessed at our website, <a href="https://vale.com/">https://vale.com/</a>.

**United States.** As a result of our ADSs being listed on the New York Stock Exchange, we are subject to the information requirements of the Securities Exchange Act of 1934, as amended, and accordingly file reports and other information with the SEC. Reports and other information filed by us with the SEC available to the public from the SEC at <a href="https://www.sec.gov/">https://www.sec.gov/</a>. In addition, as with all of our security filings, they may be accessed at our website, <a href="https://vale.com">https://vale.com</a>. Such filings and other information on our website are not incorporated by reference in this annual report on Form 20-F. You may also inspect Vale's reports and other information at the offices of the New York Stock Exchange, 11 Wall Street, New York, New York 10005, on which Vale's ADSs are listed. For further information on obtaining copies of Vale's public filings at the New York Stock Exchange, you should call (212) 656-5060.

### **EXHIBITS**

### **Exhibit Number** 1 Bylaws of Vale S.A., as of April 28, 2023 2 Description of Securities registered under Section 12 of the Exchange Act 4.1 Framework Agreement, dated March 2, 2016, by and among Vale S.A., BHP Billiton Brasil Ltda, Samarco Mineração S.A., the Federal Government of Brazil, the states of Espirito Santo and Minas Gerais and certain other public authorities in Brazil (incorporated by reference to Exhibit 4.12 to BHP Billiton Ltd.'s annual report on Form 20-F dated September 21, 2016 (File Nos. 001-09526 and 001-31714, Accession No. 0001193125-16-715037) 4.2 Judicial Settlement for Integral Reparation, dated February 4, 2021, by and among Vale S.A., the Government of the State of Minas Gerais, the Public Defender Office of the State of Minas Gerais, public prosecutors of the State of Minas Gerais and federal prosecutors (incorporated by reference to Exhibit 4.1 to Vale's annual report on Form 20-F dated March 23, 2021 (File Nos. 001-15030, Accession No. 0001047469-21-000687) 8 List of subsidiaries 12.1 Certification of Chief Executive Officer of Vale pursuant to Rules 13a-14 and 15d-14 under the Securities Exchange Act of 1934 12.2 Certification of Chief Financial Officer of Vale pursuant to Rules 13a-14 and 15d-14 under the Securities Exchange Act of 1934 13.1 Certification of Chief Executive Officer and Chief Financial Officer of Vale, pursuant to Section 906 of the Sarbanes-Oxley Act of 2002 15.1 Consent of PricewaterhouseCoopers Auditores Independentes Ltda. (PCAOB ID 1351) 15.2 Consents of Qualified Persons for Technical Report Summary for Serra Sul 17.1 Guarantors and Issuers of Guaranteed Securities 96.1 Technical Report Summary for Serra Sul 97 Clawback Policy, as of November 30, 2023 101 Interactive Data File 104 Cover Page Interactive Data File

The amount of long-term debt securities of Vale or its subsidiaries authorized under any individual outstanding agreement does not exceed 10% of our total assets on a consolidated basis. Vale hereby agrees to furnish the SEC, upon its request, a copy of any instruments defining the rights of holders of its long-term debt or of its subsidiaries for which consolidated or unconsolidated financial statements are required to be filed.

# **GLOSSARY**

Alumina	Aluminum oxide. It is the main component of bauxite and extracted from bauxite ore in a chemical refining process. It is the principal raw material in the electro-chemical process from which aluminum is produced.
Aluminum	A white metal that is obtained in the electro-chemical process of reducing aluminum oxide.
Austenitic stainless steel	Steel that contains a significant amount of chromium and sufficient nickel to stabilize the austenite microstructure, giving to the steel good formability and ductility and improving its high temperature resistance. They are used in a wide variety of applications, ranging from consumer products to industrial process equipment, as well as for power generation and transportation equipment, kitchen appliances and many other applications where strength, corrosion and high temperature resistance are required.
В3	B3 S.A.—Brasil, Bolsa, Balcão (formerly BM&FBOVESPA), a stock exchange located in São Paulo, Brazil.
Bauxite	A rock composed primarily of hydrated aluminum oxides. It is the principal ore of alumina, the raw material from which aluminum is made.
Beneficiation	A variety of processes whereby extracted ore from mining is reduced to particles that can be separated into ore-mineral and waste, the former suitable for further processing or direct use.
CFR	Cost and freight. Indicates that all costs related to the transportation of goods up to a named port of destination will be paid by the seller of the goods.
Class 2	Low purity nickel, containing higher levels of deleterious elements and predominantly iron-bearing, that is primarily destined to the stainless steel market.
Coal	Coal is a black or brownish-black solid combustible substance formed by the decomposition of vegetable matter without access to air. The rank of coal, which includes anthracite, bituminous coal (both are called hard coal), sub-bituminous coal, and lignite, is based on fixed carbon, volatile matter, and heating value.
Cobalt	Cobalt is a hard, lustrous, silver-gray metal found in ores, and used in the preparation of magnetic, wear-resistant, and high-strength alloys (particularly for jet engines and turbines). Its compounds are also used in the production of inks, paints, catalysts and battery materials.
Coke	Coal that has been processed in a coke oven, for use as a reduction agent in blast furnaces and in foundries for the purposes of transforming iron ore into pig iron.
Coking coal	Hard coking coal is the highest value segment of the metallurgical coal market segments (see metallurgical coal) because of its high strength factors to form a strong coke.
Concentration	Physical, chemical or biological process to increase the grade of the metal or mineral of interest.
Copper	A reddish-brown metallic element. Copper is highly conductive, both thermally and electrically. It is highly malleable and ductile and is easily rolled into sheet and drawn into wire.
Copper anode	Copper anode is a metallic product of the converting stage of smelting process that is cast into blocks and generally contains 99% copper grade, which requires further processing to produce refined copper cathodes.
Copper cathode	Copper plate with purity higher than or equal to 99.9% that is produced by an electrolytic process.
Copper concentrate	Material produced by concentration of copper minerals contained in the copper ore. It is the raw material used in smelters to produce copper metal.

Cut-off grade	Cut-off grade is the grade (i.e., the concentration of metal or mineral in rock) that determines the destination of the material during mining. For purposes of establishing "prospects of economic extraction," the cut-off grade is the grade that distinguishes material deemed to have no economic value (it will not be mined in underground mining or if mined in surface mining, its destination will be the waste dump) from material deemed to have economic value (its ultimate destination during mining will be a processing facility). Other terms used in similar fashion as cut-off grade include "net smelter return," "pay limit," and "break-even stripping ratio".
CVM	The Comissão de Valores Mobiliários (Brazilian Securities and Exchange Commission).
DWT	Deadweight ton. The measurement unit of a vessel's capacity for cargo, fuel oil, stores and crew, measured in metric tons of 1,000 kg. A vessel's total deadweight is the total weight the vessel can carry when loaded to its maximum permitted load line.
Electrowon copper cathode	Refined copper cathode is a metallic product produced by an electrochemical process in which copper is recovered from an electrolyte and plated onto an electrode. Electrowon copper cathodes generally contain 99.99% copper grade.
Ferroalloys	Manganese ferroalloys are alloys of iron with one or more other chemical elements. These alloys are used to add these other elements to molten metal, usually in steelmaking. The most important ferroalloys are those of manganese, silicon, and chromium.
FOB	Free on board. It indicates that the purchaser pays for shipping, insurance and all the other costs associated with transportation of the goods to their destination.
Gold	A precious metal sometimes found free in nature, but usually found in conjunction with silver, quartz, calcite, lead, tellurium, zinc or copper. It is the most malleable and ductile metal, a good conductor of heat and electricity and unaffected by air and most reagents.
Grade	The proportion of metal or mineral present in ore or any other host material.
Hematite Ore	Hematite is an iron oxide mineral, but also denotes the high-grade iron ore type within the iron deposits.
Inferred Mineral Resource	Is that part of a mineral resource for which quantity and grade or quality are estimated on the basis of limited geological evidence and sampling. The level of geological uncertainty associated with an inferred mineral resource is too high to apply relevant technical and economic factors likely to influence the prospects of economic extraction in a manner useful for evaluation of economic viability. Because an inferred mineral resource has the lowest level of geological confidence of all mineral resources, which prevents the application of the modifying factors in a manner useful for evaluation of economic viability, an inferred mineral resource may not be considered when assessing the economic viability of a mining project, and may not be converted to a mineral reserve.
Indicated Mineral Resource	Is that part of a mineral resource for which quantity and grade or quality are estimated on the basis of adequate geological evidence and sampling. The level of geological certainty associated with an indicated mineral resource is sufficient to allow a qualified person to apply modifying factors in sufficient detail to support mine planning and evaluation of the economic viability of the deposit. Because an indicated mineral resource has a lower level of confidence than the level of confidence of a measured mineral resource, an indicated mineral resource may only be converted to a probable mineral reserve.
Iron ore pellets	Agglomerated ultra-fine iron ore particles of a size and quality suitable for particular iron making processes. Our iron ore pellets range in size from 8 mm to 18 mm.
Itabirite ore	Itabirite is a banded iron formation and denotes the low-grade iron ore type within the iron deposits.
Limonite	An iron and aluminum oxides rich horizon formed by decomposition of pre-existing rocks within a surface weathering environment.
Lower Class I	High purity nickel, containing lower levels of deleterious elements, that is used in low premium applications (e.g., foundry).
Lump ore	Iron ore or manganese ore with the coarsest particle size in the range of 6.35 mm to 50 mm in diameter, but varying slightly between different mines and ores.

A hard brittle metallic element found primarily in the minerals pyrolusite, hausmannite and manganite. Manganese Manganese ore ..... ore is essential to the production of virtually all steels and is important in the production of cast iron. Is that part of a mineral resource for which quantity and grade or quality are estimated on the basis of conclusive Measured Mineral Resource..... geological evidence and sampling. The level of geological certainty associated with a measured mineral resource is sufficient to allow a qualified person to apply modifying factors, as defined in this section, in sufficient detail to support detailed mine planning and final evaluation of the economic viability of the deposit. Because a measured mineral resource has a higher level of confidence than the level of confidence of either an indicated mineral resource or an inferred mineral resource, a measured mineral resource may be converted to a proven mineral reserve or to a probable mineral reserve. Coal used in the production of steel, comprising multiple segments, including hard coking coal (see hard coking Metallurgical coal..... coal), semi-hard coking coal, semi-soft coking coal, all used to produce coke to feed a blast furnace; and PCI (pulverized coal injection) coal used for direct injection fuel source into the blast furnace (see PCI). A bituminous hard coal with a quality that allows the production of coke. Normally used in coke ovens for metallurgical purposes. Mineral deposit(s) ..... A mineralized body that has been intersected by a sufficient number of closely spaced drill holes and/or underground/surface samples to support sufficient tonnage and grade of metal(s) or mineral(s) of interest to warrant further exploration-development work. Mineral reserve... Is an estimate of tonnage and grade or quality of indicated and measured mineral resources that, in the opinion of the qualified person, can be the basis of an economically viable project. More specifically, it is the economically mineable part of a measured or indicated mineral resource, which includes diluting materials and allowances for losses that may occur when the material is mined or extracted. Is a concentration or occurrence of materials of economic interest in or on the Earth's crust in such form, grade or Mineral resource...... quality, and quantity that there are reasonable prospects for economic extraction. A mineral resource is a reasonable estimate of mineralization, taking into account relevant factors such as cut-off grade, likely mining dimensions, location or continuity, that, with the assumed and justifiable technical and economic conditions, is likely to, in whole or in part, become economically extractable. It is not merely an inventory of all mineralization drilled or sampled. Million metric tons. Million metric tons per year. A silvery white metal that takes on a high polish. It is hard, malleable, ductile, somewhat ferromagnetic, and a fair conductor of heat and electricity. It belongs to the iron-cobalt group of metals and is chiefly valuable for the alloys it forms, such as stainless steel and other corrosion-resistant alloys. Deposits are formed by intensive weathering of olivine-rich ultramafic rocks such as dunite, peridotite and Nickel laterite..... komatiite. An intermediate smelter product that must be further refined to obtain pure metal. Nickel matte.....

Nickel pig iron ......

Nickel sulfide.....

Open-pit mining.....

A low-grade nickel product, made from lateritic ores, suitable primarily for use in stainless steel production. Nickel pig iron typically has a nickel grade of 1.5-6% produced from blast furnaces. Nickel pig iron can also contain chrome, manganese, and impurities such as phosphorus, sulfur and carbon. Low-grade ferro-nickel (FeNi) produced in China through electric furnaces is often also referred to as nickel pig iron.

Formed through magmatic processes where nickel combines with sulfur to form a sulfide phase. Pentlandite is the most common nickel sulfide ore mineral mined and often occurs with chalcopyrite, a common copper sulfide mineral.

Net ton (the weight of the goods being transported excluding the weight of the wagon) kilometer.

Method of extracting rock or minerals from the earth by their removal from an open pit. Open-pit mines for extraction of ore are used when deposits of commercially useful minerals or rock are found near the surface; that is, where the overburden (surface material covering the valuable deposit) is relatively thin, or the material of interest is structurally unsuitable for underground mining.

Oxides	Compounds of oxygen with another element. For example, magnetite is an oxide mineral formed by the chemical union of iron with oxygen.
Palladium	A silver-white metal that is ductile and malleable, used primarily in automobile-emissions control devices, and electrical applications.
PCI	Pulverized coal injection. Type of coal with specific properties ideal for direct injection via the tuyeres of blast furnaces. This type of coal does not require any processing or coke making, and can be directly injected into the blast furnaces, replacing lump cokes to be charged from the top of the blast furnaces.
Pelletizing	Iron ore pelletizing is a process of agglomeration of ultra-fines produced in iron ore exploitation and concentration steps. The three basic stages of the process are: (i) ore preparation (to get the correct fineness); (ii) mixing and balling (additive mixing and ball formation); and (iii) firing (to get ceramic bonding and strength).
PGMs	Platinum group metals. Consist of platinum, palladium, rhodium, ruthenium, osmium and iridium.
Phosphate	A phosphorous compound, which occurs in natural ores and is used as a raw material for primary production of fertilizer nutrients, animal feeds and detergents.
Pig iron	Product of smelting iron ore usually with coke and limestone in a blast furnace.
Platinum	A dense, precious, grey-white transition metal that is ductile and malleable and occurs in some nickel and copper ores. Platinum is resistant to corrosion and is used primarily in jewelry, and automobile-emissions control devices.
Precious metals	Metals valued for their color, malleability, and rarity, with a high economic value driven not only by their practical industrial use, but also by their role as investments. The widely-traded precious metals are gold, silver, platinum and palladium.
Primary nickel	Nickel produced directly from mineral ores.
Probable mineral reserves	Is the economically minerable part of an indicated and, in some cases, a measured mineral resource.
Proven mineral reserves	Is the economically minerable part of a measured mineral resource and can only result from conversion of a measured resource.
Real, reais or R\$	The official currency of Brazil is the <i>real</i> (singular) (plural: <i>reais</i> ).
ROM	Run of mine. Ore in its natural (unprocessed) state, as mined, without having been crushed.
Saprolite	Clay-rich horizon formed by decomposition of pre-existing rocks within a surface weathering environment.
Secondary or scrap nickel	Stainless steel or other nickel-containing scrap.
Seaborne market	Comprises the total ore trade between countries using ocean bulk vessels.
Silver	A ductile and malleable metal used in photography, coins and medal fabrication, and in industrial applications.
Sinter feed (also known as fines)	Iron ore fines with particles in the range of 0.15 mm to 6.35 mm in diameter. Suitable for sintering.
Sintering	The agglomeration of sinter feed, binder and other materials, into a coherent mass by heating without melting, to be used as metallic charge into a blast furnace.
Slab	The most common type of semi-finished steel. Traditional slabs measure 10 inches thick and 30-85 inches wide (and average 20 feet long), while the output of the recently developed "thin slab" casters is two inches thick. Subsequent to casting, slabs are sent to the hot-strip mill to be rolled into coiled sheet and plate products.

# **SIGNATURES**

The registrant hereby certifies that it meets all of the requirements for filing on Form 20-F and that it has duly caused and authorized the undersigned to sign this annual report on its behalf.

### VALE S.A.

By: /s/ Eduardo de Salles Bartolomeo

Name: Eduardo de Salles Bartolomeo

Title: Chief Executive Officer

By: /s/ Gustavo Duarte Pimenta

Name: Gustavo Duarte Pimenta

Title: Executive Vice-President Finance and Investor

Relations

Date: April 19, 2024